PARKLANE

DUBAI HILLS ESTATE

- INTERIORS BY VIDA -----

FLOOR PLAN - PODIUM

EMAAR





PODIUM

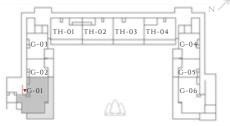
3BHK TYPE 1.2 | PODIUM BUILDING

UNITS G-01

| SUITE AREA | 1390.7 SQFT | 129.2 SQM |
|--------------|--------------|------------|
| BALCONY AREA | 812.78 SQFT | 75.51 SQM |
| TOTAL AREA | 2203.48 SQFT | 204.71 SQM |



KEY PLAN



GROUND FLOOR





PODIUM

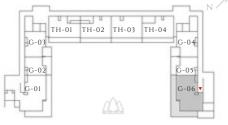
3BHK TYPE 1.2 MIRROR | PODIUM BUILDING

UNITS G-06

| SUITE AREA | 1392.96 SQFT | 129.41 SQM |
|--------------|--------------|------------|
| BALCONY AREA | 749.28 SQFT | 69.61 SQM |
| TOTAL AREA | 2142.23 SQFT | 199.02 SQM |



KEY PLAN



GROUND FLOOR





PODIUM

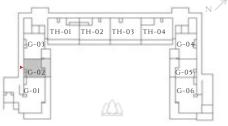
1BHK TYPE 1.3 | PODIUM BUILDING

UNITS G-02

| SUITE AREA | 594.06 SQFT | 55.19 SQM |
|--------------|-------------|-----------|
| BALCONY AREA | 258.01 SQFT | 23.97 SQM |
| TOTAL AREA | 852.07 SQFT | 79.16 SQM |



KEY PLAN



GROUND FLOOR







PODIUM

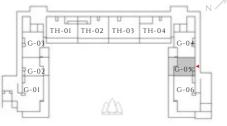
1BHK TYPE 1.3 MIRROR | PODIUM BUILDING

UNITS G-05

| SUITE AREA | 592.12 SQFT | 55.01 SQM |
|--------------|-------------|-----------|
| BALCONY AREA | 259.95 SQFT | 24.15 SQM |
| TOTAL AREA | 852.07 SQFT | 79.16 SQM |



KEY PLAN



GROUND FLOOR







PODIUM

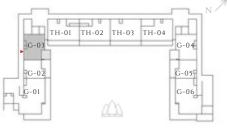
1BHK TYPE 1.4 | PODIUM BUILDING

UNITS G-03

| SUITE AREA | 592.02 SQFT | 55 SQM |
|--------------|-------------|----------|
| BALCONY AREA | 167.92 SQFT | 15.6 SQM |
| TOTAL AREA | 759.93 SQFT | 70.6 SQM |



KEY PLAN



GROUND FLOOR







PODIUM

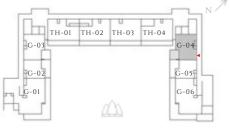
1BHK TYPE 1.4 MIRROR | PODIUM BUILDING

UNITS G-04

| SUITE AREA | 589.86 SQFT | 54.8 SQM |
|--------------|-------------|-----------|
| BALCONY AREA | 168.13 SQFT | 15.62 SQM |
| TOTAL AREA | 757.99 SQFT | 70.42 SQM |



KEY PLAN



GROUND FLOOR







TOWNHOUSE

TOWNHOUSE TYPE 1| PODIUM BUILDING

UNITS TH-01

| SUITE AREA | 2294.97 SQFT | 213.21 SQM |
|--------------|--------------|------------|
| BALCONY AREA | 307.42 SQFT | 28.56 SQM |
| TOTAL AREA | 2602.39 SQFT | 241.77 SQM |
| | UNITS TH-03 | |
| SUITE AREA | 2284.96 SQFT | 212.28 SQM |

302.57 SQFT

2587.54 SQFT

28.11 SQM

240.39 SQM



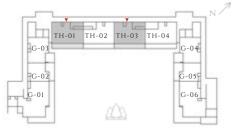
GROUND FLOOR

FIRST FLOOR

KEY PLAN

BALCONY AREA

TOTAL AREA



GROUND FLOOR







TOWNHOUSE

TOWNHOUSE TYPE 1 MIRROR | PODIUM BUILDING

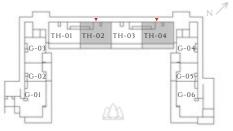
UNITS TH-02

| SUITE AREA | 2282.92 SQFT | 212.09 SQM |
|--------------|--------------|------------|
| BALCONY AREA | 305.05 SQFT | 28.34 SQM |
| TOTAL AREA | 2587.97 SQFT | 240.43 SQM |
| | UNITS TH-04 | |
| SUITE AREA | 2290.78 SQFT | 212.82 SQM |
| BALCONY AREA | 307.42 SQFT | 28.56 SQM |
| TOTAL AREA | 2598.19 SQFT | 241.38 SQM |
| | | |



GROUND FLOOR

KEY PLAN



GROUND FLOOR



