OCEAN STAR RASHID YACHTS & MARINA

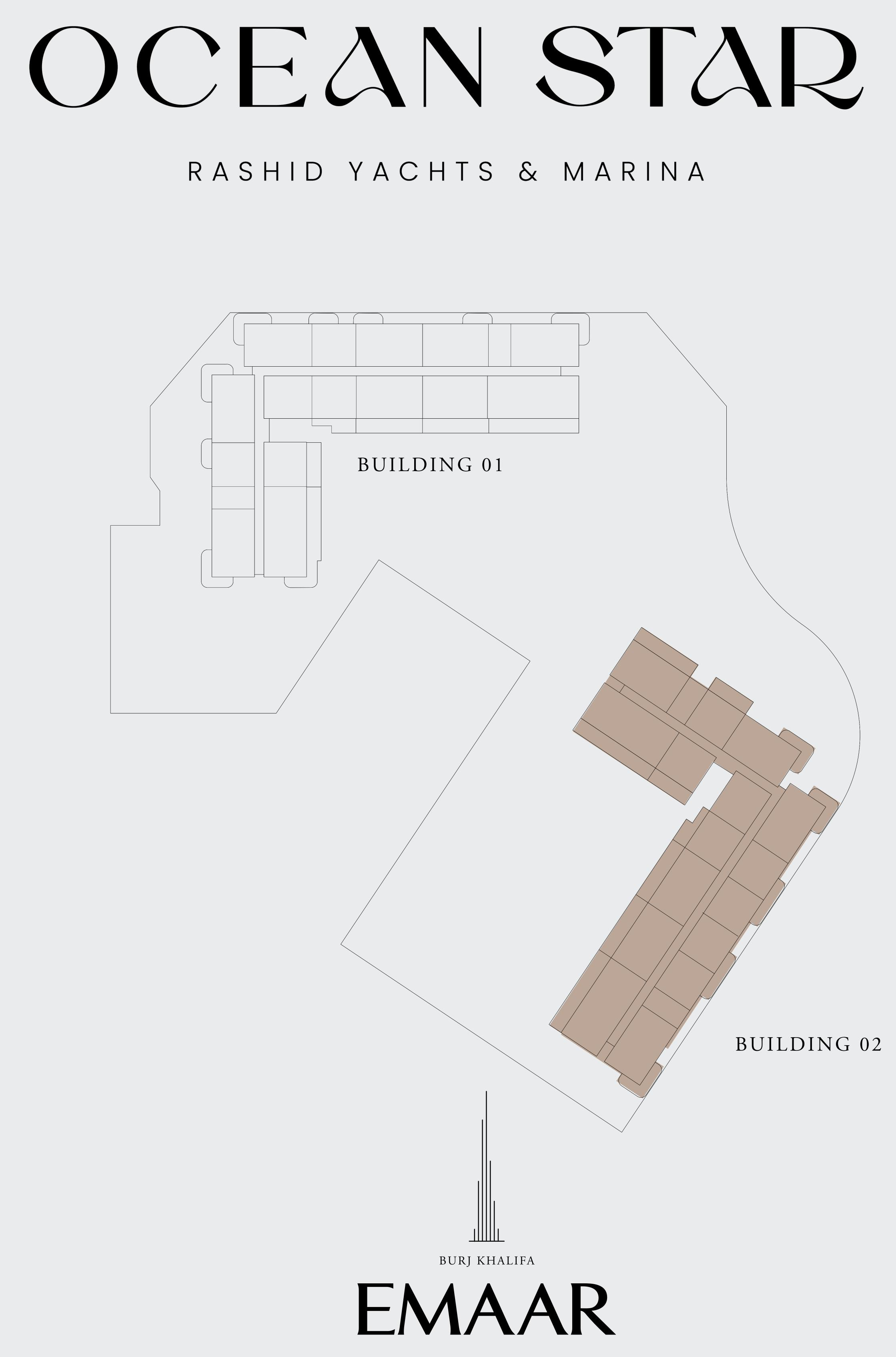


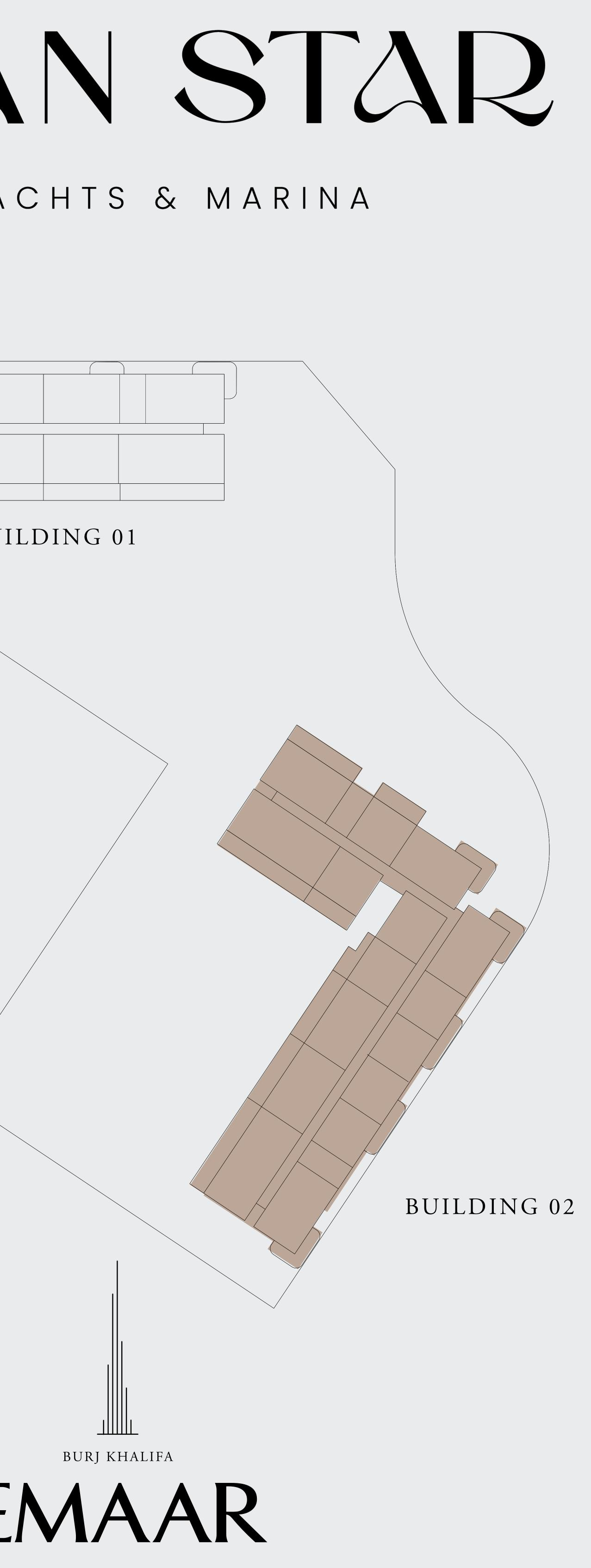
FLOOR PLAN





THE CANAL POOL



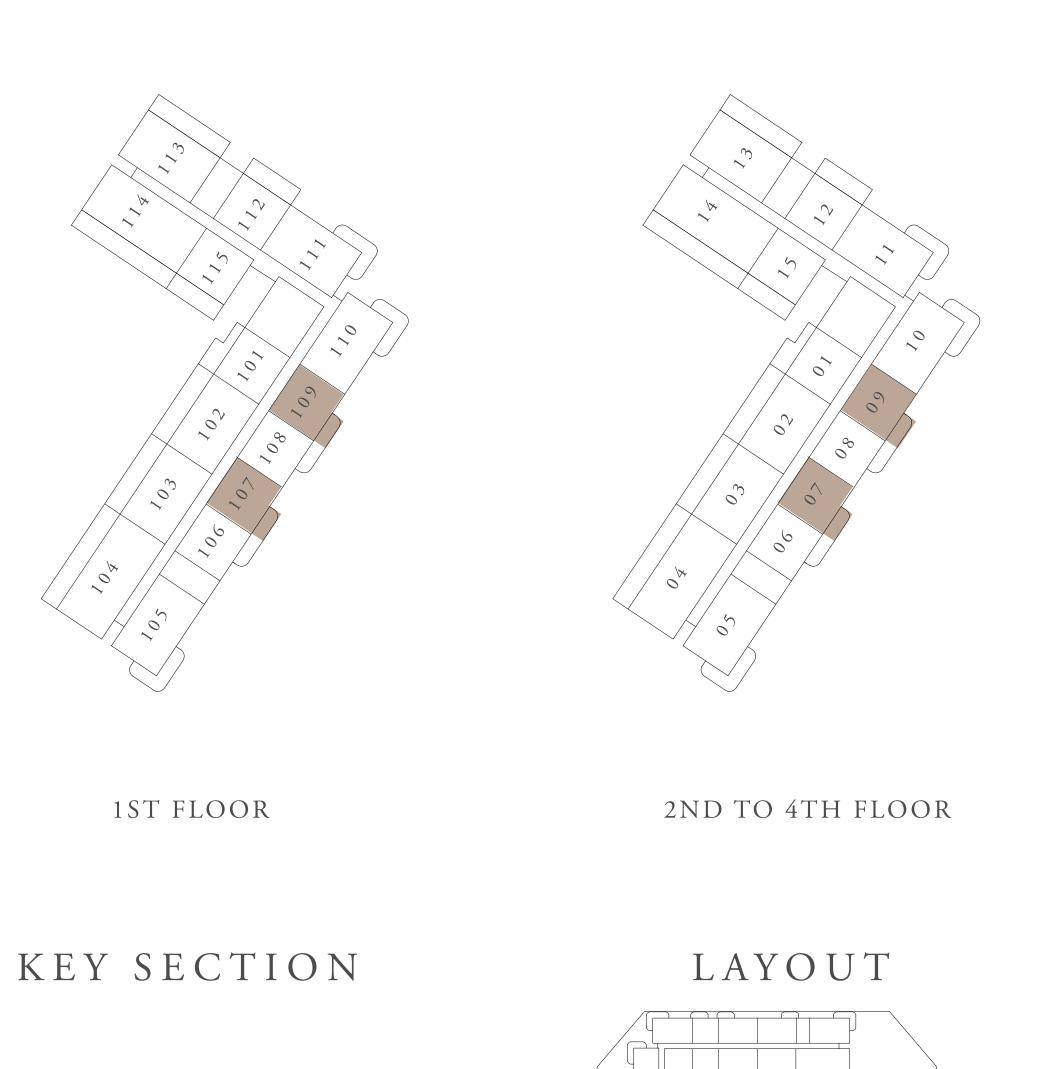


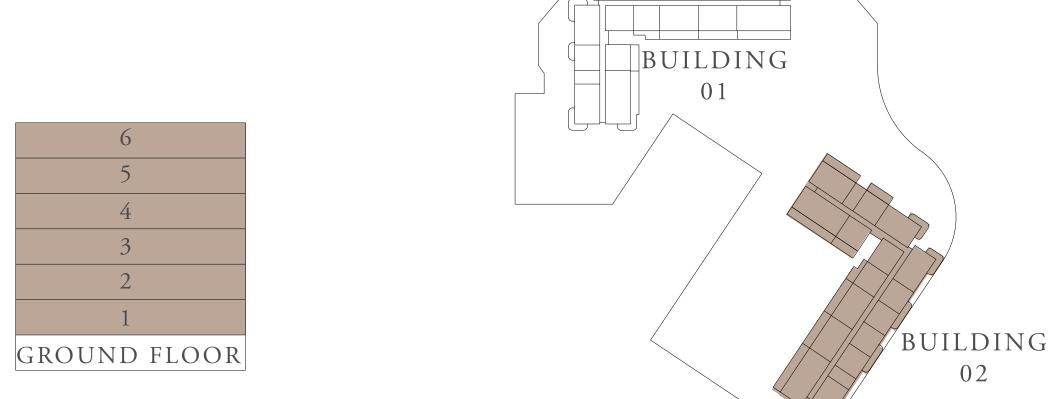
RASHID YACHTS & MARINA

BUILDING 02 1 BEDROOM-1A

UNITS	107, 109, 207, 407, 409, 507,	-
SUITE AREA	66.36 SQ.M.	714
 TERRACE AREA	7.02 SQ.M.	7
TOTAL AREA	73.38 SQ.M.	78

KEY PLAN





FLOOR PLAN 1. All dimensions are in imperial and metric, and measured from finish to finish excluding construction tolerances. 2. All materials, dimensions, and drawings are approximate only. 3. Information is subject to change without notice, at developer's absolute discretion. 4. Actual area may vary from the stated area. 5. Drawings not to scale. 6. All images used are for illustrative purposes only and do not represent the actual size, features, specifications, fittings, and furnishings. 7. The developer reserves the right to make revisions / alterations, at it's absolute discretion, without any liability whatsoever.

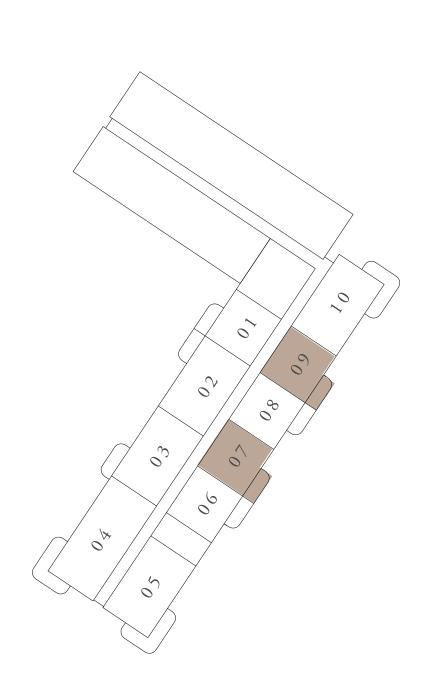


307, 309, 607,609


14.29 SQ.FT.

75.56 SQ.FT.

89.86 SQ.FT.



5TH AND 6TH FLOOR





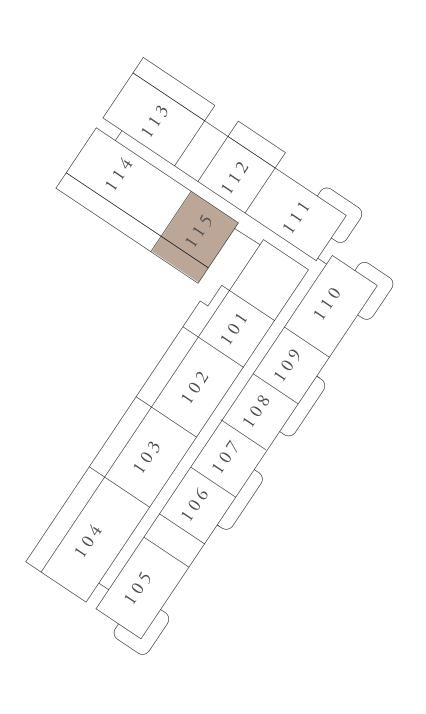


RASHID YACHTS & MARINA

BUILDING 02 1 BEDROOM-1C


UNITS	115	
SUITE AREA	66.36 SQ.M.	714
TERRACE AREA	24.49 SQ.M.	26
TOTAL AREA	90.85 SQ.M.	9

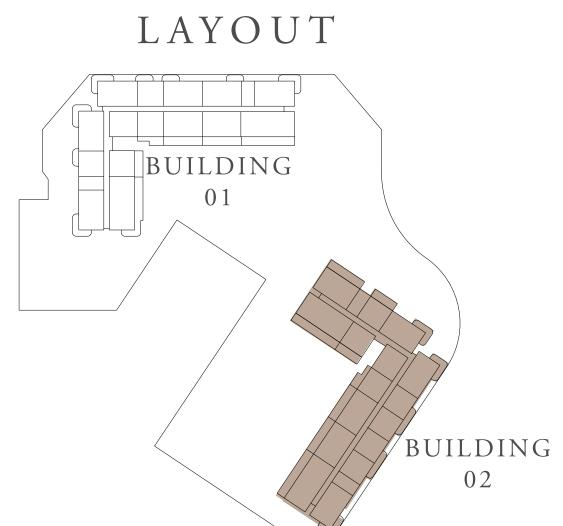
KEY PLAN



1ST FLOOR

KEY SECTION






FLOOR PLAN 1. All dimensions are in imperial and metric, and measured from finish to finish excluding construction tolerances. 2. All materials, dimensions, and drawings are approximate only. 3. Information is subject to change without notice, at developer's absolute discretion. 4. Actual area may vary from the stated area. 5. Drawings not to scale. 6. All images used are for illustrative purposes only and do not represent the actual size, features, specifications, fittings, and furnishings. 7. The developer reserves the right to make revisions / alterations, at it's absolute discretion, without any liability whatsoever.



14.29 SQ.FT.

263.61 SQ.FT.

977.9 SQ.FT.





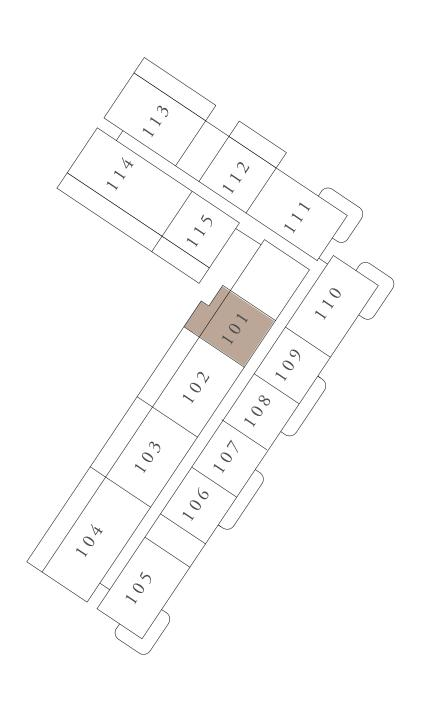


RASHID YACHTS & MARINA

BUILDING 02 1 BEDROOM-1D


73
20
93

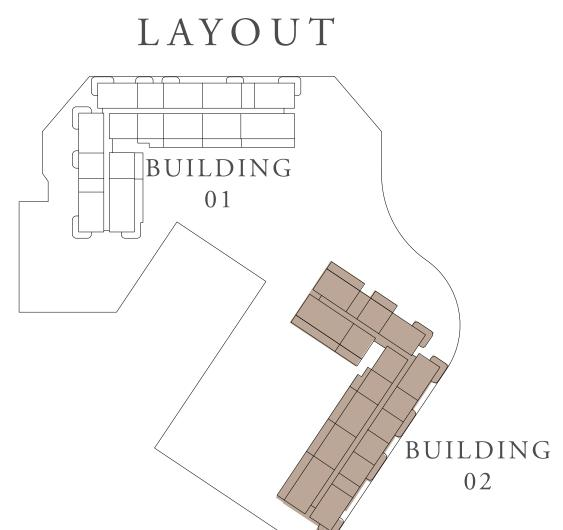
KEY PLAN



1ST FLOOR

KEY SECTION





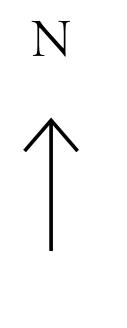
FLOOR PLAN 1. All dimensions are in imperial and metric, and measured from finish to finish excluding construction tolerances. 2. All materials, dimensions, and drawings are approximate only. 3. Information is subject to change without notice, at developer's absolute discretion. 4. Actual area may vary from the stated area. 5. Drawings not to scale. 6. All images used are for illustrative purposes only and do not represent the actual size, features, specifications, fittings, and furnishings. 7. The developer reserves the right to make revisions / alterations, at it's absolute discretion, without any liability whatsoever.



31.41 SQ.FT.

204.51 SQ.FT.

935.92 SQ.FT.







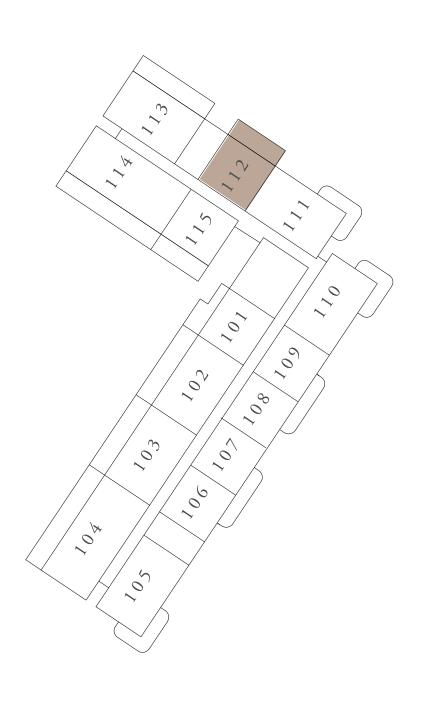


RASHID YACHTS & MARINA

BUILDING 02 BEDROOM-1E


UNITS	112	
 SUITE AREA	67.95 SQ.M.	73
TERRACE AREA	24.35 SQ.M.	2
TOTAL AREA	92.3 SQ.M.	99

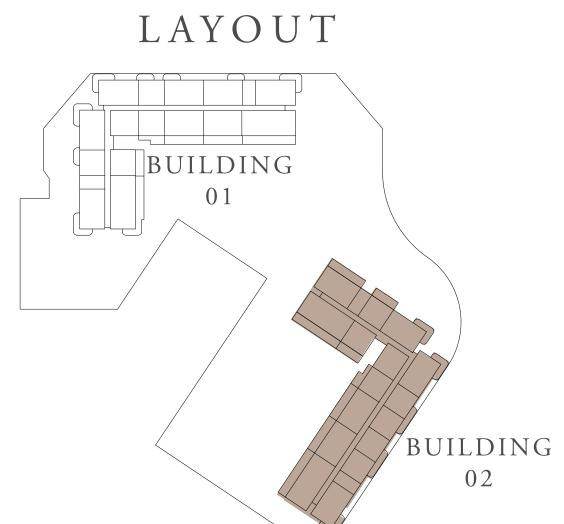
KEY PLAN



1ST FLOOR

KEY SECTION






FLOOR PLAN 1. All dimensions are in imperial and metric, and measured from finish to finish excluding construction tolerances. 2. All materials, dimensions, and drawings are approximate only. 3. Information is subject to change without notice, at developer's absolute discretion. 4. Actual area may vary from the stated area. 5. Drawings not to scale. 6. All images used are for illustrative purposes only and do not represent the actual size, features, specifications, fittings, and furnishings. 7. The developer reserves the right to make revisions / alterations, at it's absolute discretion, without any liability whatsoever.



731.41 SQ.FT.

262.1 SQ.FT.

993.51 SQ.FT.





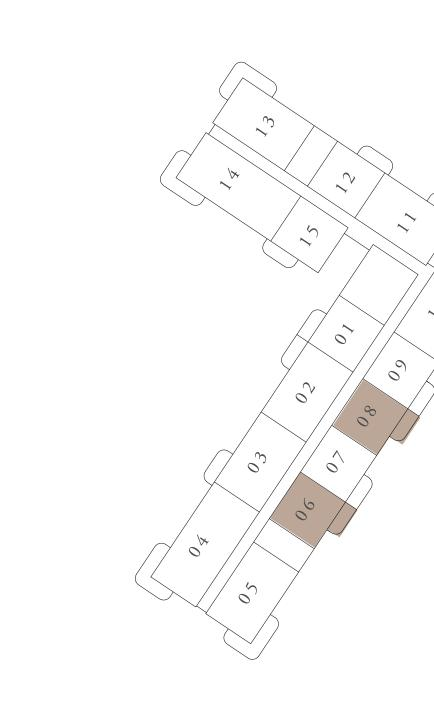


RASHID YACHTS & MARINA


BUILDING 02 1 BEDROOM-1F

5 (
729
75
004
804
5 (
5 (

KEY PLAN

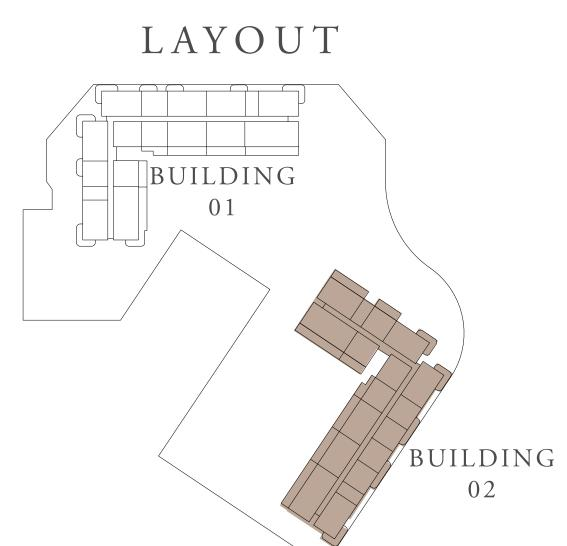


2ND TO 4TH FLOOR



1ST FLOOR

3 2 1 GROUND FLOOR



FLOOR PLAN 1. All dimensions are in imperial and metric, and measured from finish to finish excluding construction tolerances. 2. All materials, dimensions, and drawings are approximate only. 3. Information is subject to change without notice, at developer's absolute discretion. 4. Actual area may vary from the stated area. 5. Drawings not to scale. 6. All images used are for illustrative purposes only and do not represent the actual size, features, specifications, fittings, and furnishings. 7. The developer reserves the right to make revisions / alterations, at it's absolute discretion, without any liability whatsoever.



506, 606

29.69 SQ.FT.

75.56 SQ.FT.

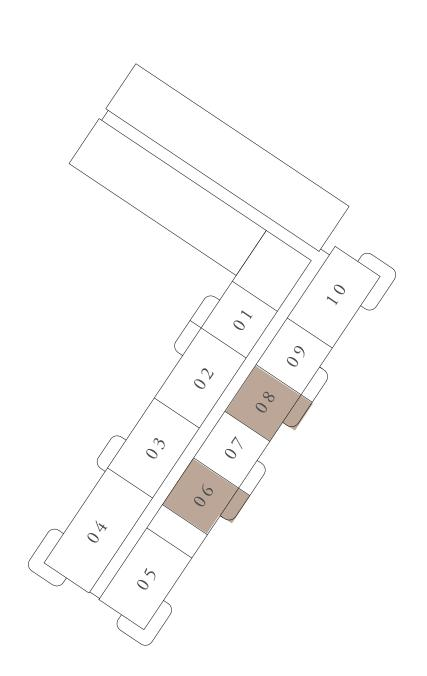
05.25 SQ.FT.

508,608

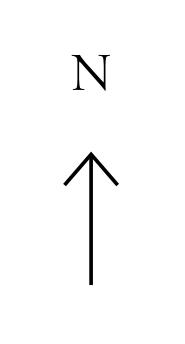
14.29 SQ.FT.

75.56 SQ.FT.

89.86 SQ.FT.



5TH AND 6TH FLOOR







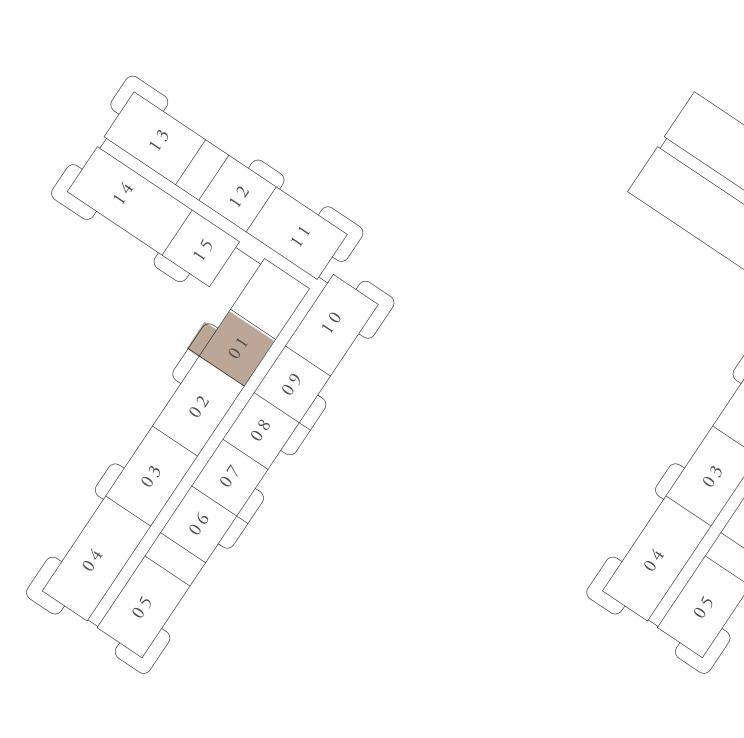


RASHID YACHTS & MARINA

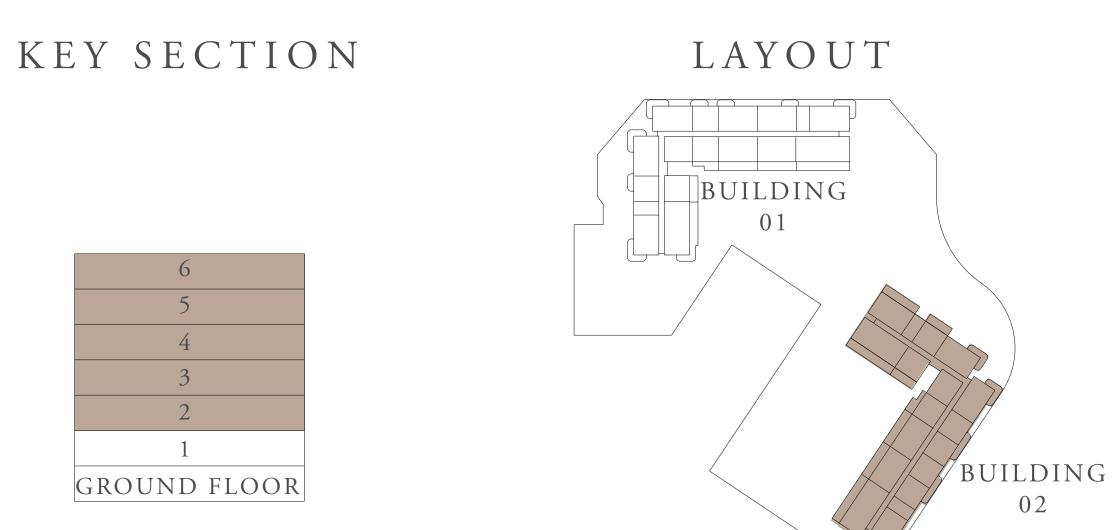
BUILDING 02 1 BEDROOM-1F

UNITS	201, 301, 401, 4	501, 6
SUITE AREA	67.95 SQ.M.	73
TERRACE AREA	7.02 SQ.M.	75
TOTAL AREA	74.97 SQ.M.	80

KEY PLAN



2ND TO 4TH FLOOR



FLOOR PLAN 1. All dimensions are in imperial and metric, and measured from finish to finish excluding construction tolerances. 2. All materials, dimensions, and drawings are approximate only. 3. Information is subject to change without notice, at developer's absolute discretion. 4. Actual area may vary from the stated area. 5. Drawings not to scale. 6. All images used are for illustrative purposes only and do not represent the actual size, features, specifications, fittings, and furnishings. 7. The developer reserves the right to make revisions / alterations, at it's absolute discretion, without any liability whatsoever.

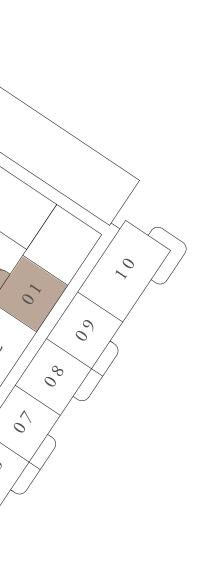


501


731.41 SQ.FT.

75.56 SQ.FT.

806.97 SQ.FT.



5TH AND 6TH FLOOR







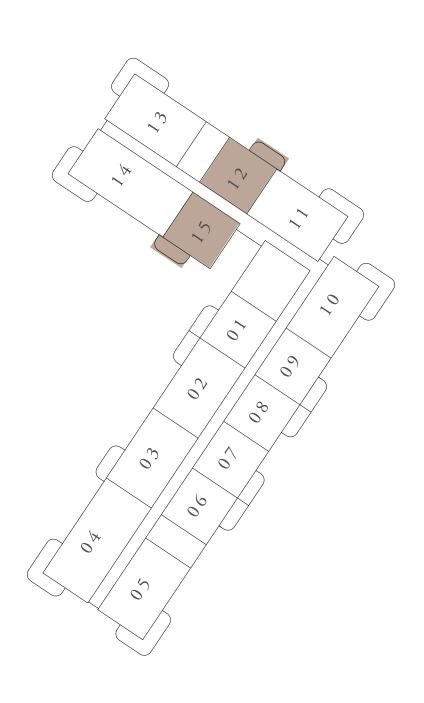


RASHID YACHTS & MARINA

BUILDING 02 1 BEDROOM-1G

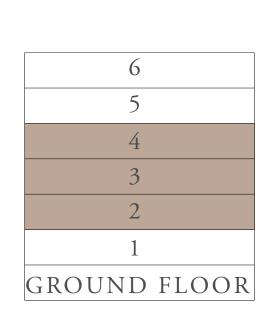
UNITS	212, 312, 412	
SUITE AREA	67.95 SQ.M.	731
TERRACE AREA	7.09 SQ.M.	76
TOTAL AREA	75.04 SQ.M.	807
UNITS	215, 315, 415	
SUITE AREA	66.36 SQ.M.	714
TERRACE AREA	7.09 SQ.M.	76
TOTAL AREA	73.45 SQ.M.	790

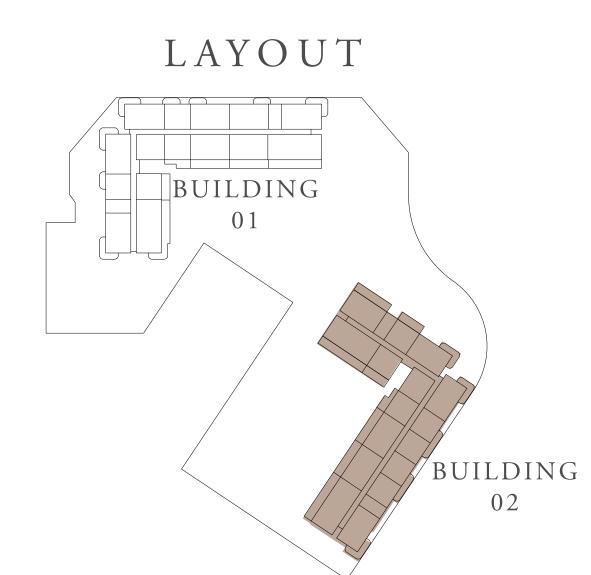
KEY PLAN



2ND TO 4TH FLOOR

KEY SECTION





FLOOR PLAN 1. All dimensions are in imperial and metric, and measured from finish to finish excluding construction tolerances. 2. All materials, dimensions, and drawings are approximate only. 3. Information is subject to change without notice, at developer's absolute discretion. 4. Actual area may vary from the stated area. 5. Drawings not to scale. 6. All images used are for illustrative purposes only and do not represent the actual size, features, specifications, fittings, and furnishings. 7. The developer reserves the right to make revisions / alterations, at it's absolute discretion, without any liability whatsoever.



31.41 SQ.FT.


76.32 SQ.FT.

07.72 SQ.FT.

14.29 SQ.FT.

76.32 SQ.FT.

90.61 SQ.FT.







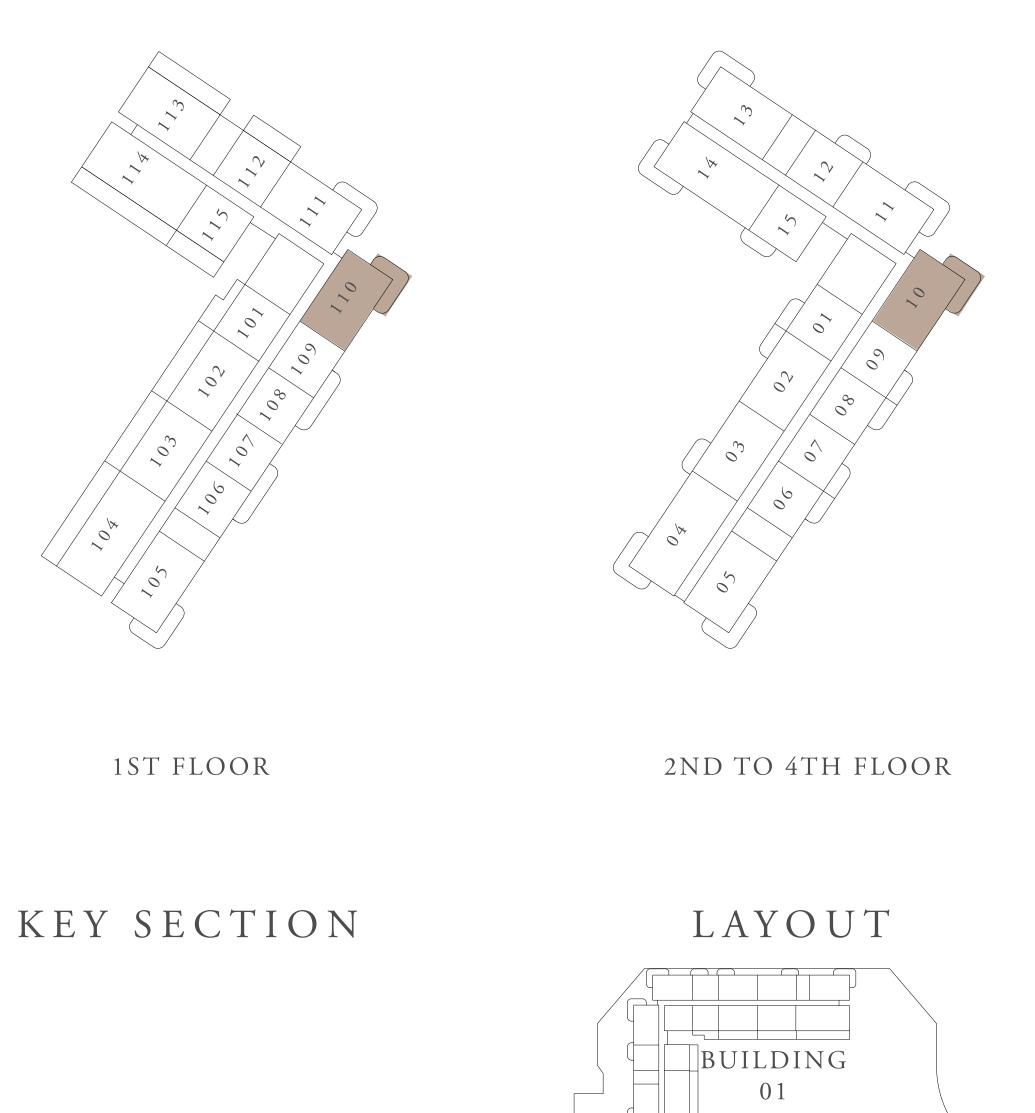



RASHID YACHTS & MARINA

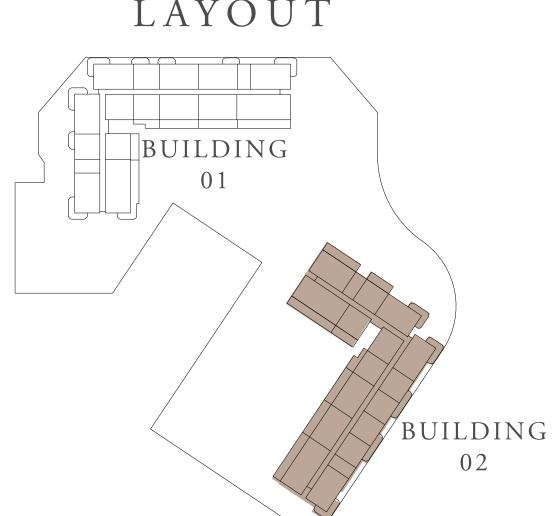
BUILDING 02 2 BEDROOM-1A

UNITS	110, 210, 310,	410, 5
SUITE AREA	101.86 SQ.M.	109
TERRACE AREA	15.13 SQ.M.	16
TOTAL AREA	116.99 SQ.M.	125

KEY PLAN







FLOOR PLAN 1. All dimensions are in imperial and metric, and measured from finish to finish excluding construction tolerances. 2. All materials, dimensions, and drawings are approximate only. 3. Information is subject to change without notice, at developer's absolute discretion. 4. Actual area may vary from the stated area. 5. Drawings not to scale. 6. All images used are for illustrative purposes only and do not represent the actual size, features, specifications, fittings, and furnishings. 7. The developer reserves the right to make revisions / alterations, at it's absolute discretion, without any liability whatsoever.



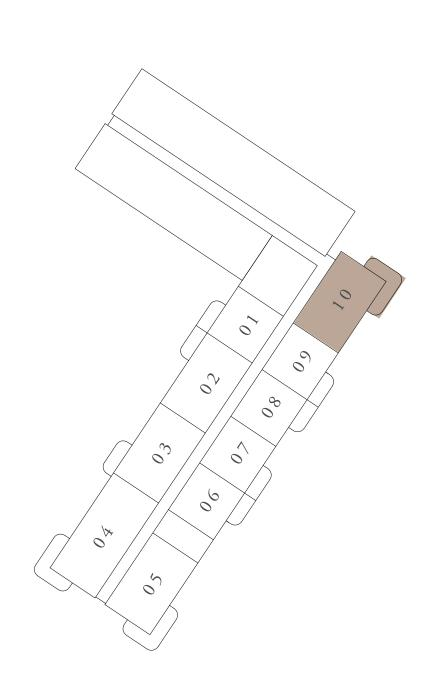
510, 610

)96.41 SQ.FT.


162.86 SQ.FT.

259.27 SQ.FT.





5TH AND 6TH FLOOR





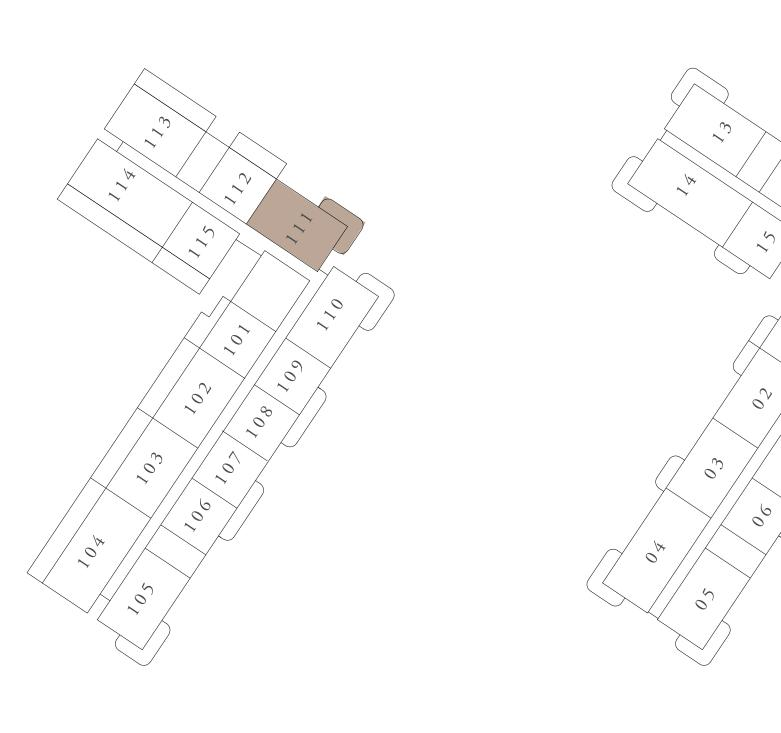


RASHID YACHTS & MARINA

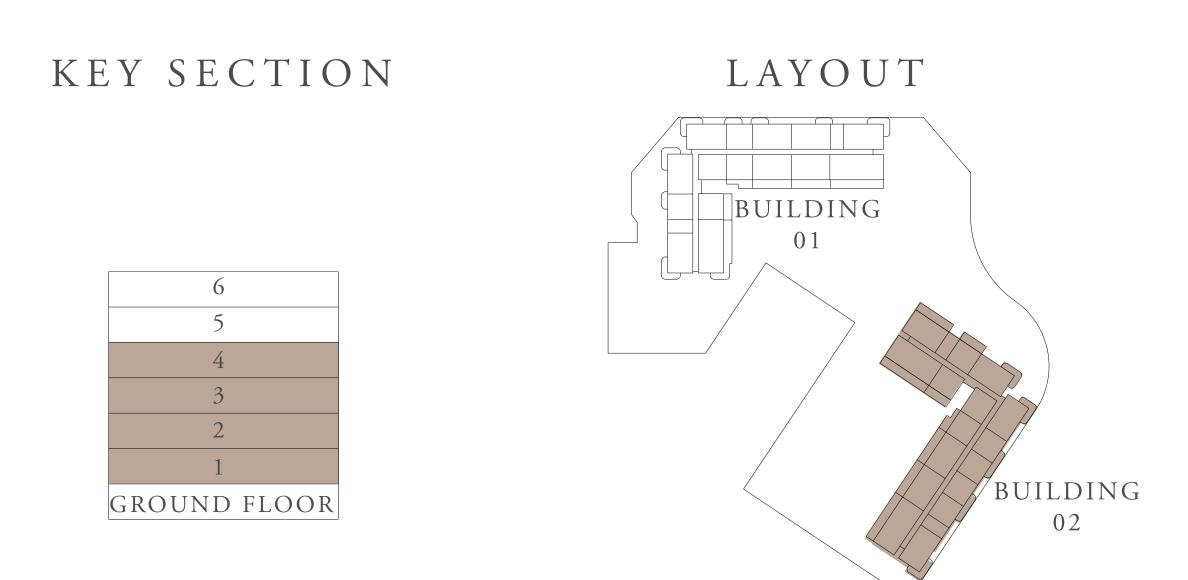
BUILDING 02 2 BEDROOM-1C

UNITS 111, 21		111, 211, 311,	411
	SUITE AREA	101.86 SQ.M.	109
	TERRACE AREA	15.13 SQ.M.	16
	TOTAL AREA	116.99 SQ.M.	125

KEY PLAN



1ST FLOOR



FLOOR PLAN 1. All dimensions are in imperial and metric, and measured from finish to finish excluding construction tolerances. 2. All materials, dimensions, and drawings are approximate only. 3. Information is subject to change without notice, at developer's absolute discretion. 4. Actual area may vary from the stated area. 5. Drawings not to scale. 6. All images used are for illustrative purposes only and do not represent the actual size, features, specifications, fittings, and furnishings. 7. The developer reserves the right to make revisions / alterations, at it's absolute discretion, without any liability whatsoever.



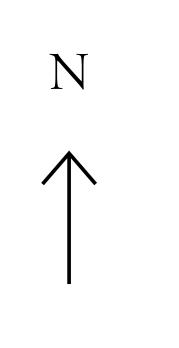
096.41 SQ.FT.

62.86 SQ.FT.

259.27 SQ.FT.



2ND TO 4TH FLOOR





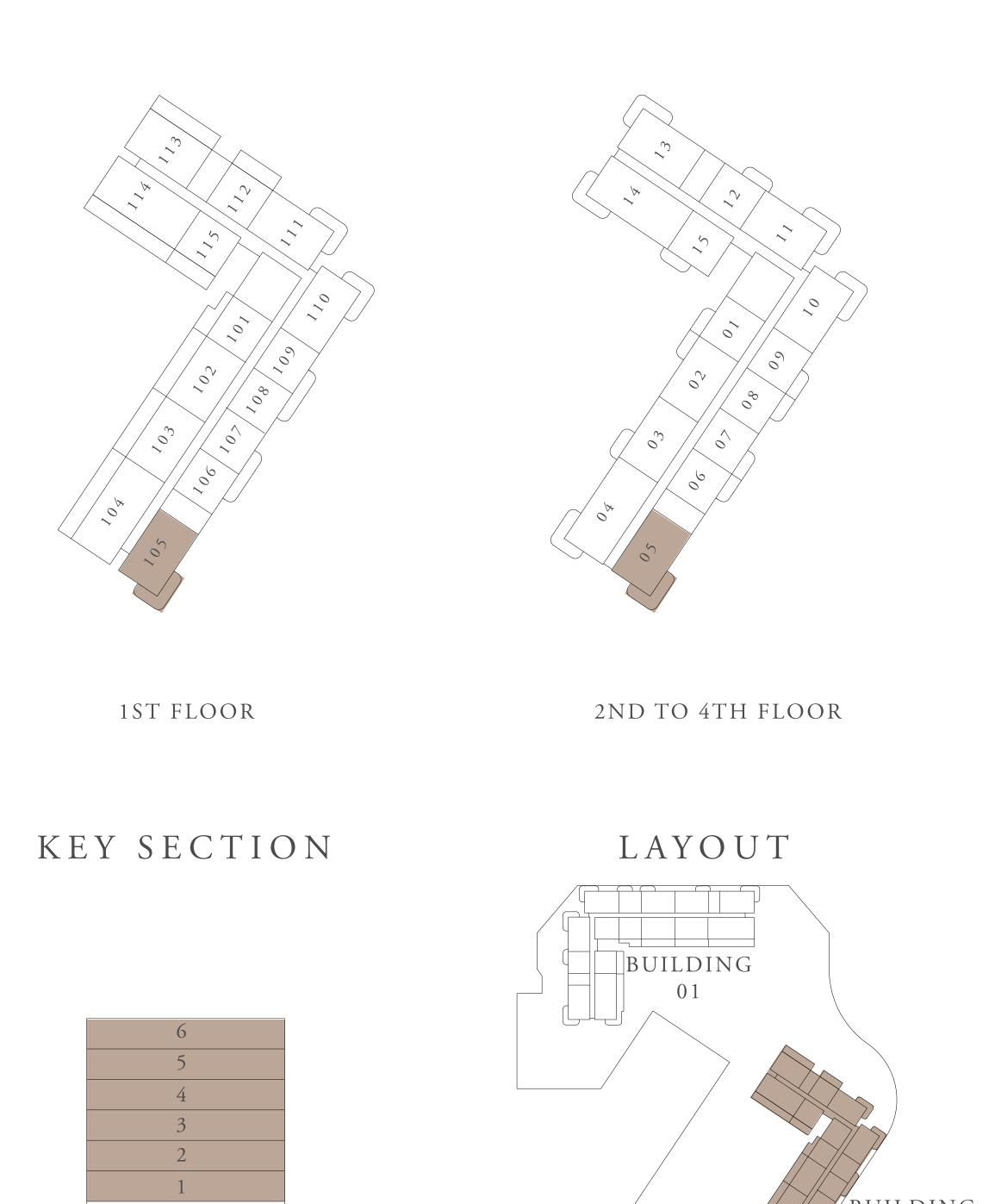


RASHID YACHTS & MARINA

BUILDING 02 2 BEDROOM-2A

UNITS	105, 205, 305, 40)5,5
SUITE AREA	103.58 SQ.M.	111
TERRACE AREA	15.13 SQ.M.	16
TOTAL AREA	118.71 SQ.M.	127

KEY PLAN



GROUND FLOOR

FLOOR PLAN 1. All dimensions are in imperial and metric, and measured from finish to finish excluding construction tolerances. 2. All materials, dimensions, and drawings are approximate only. 3. Information is subject to change without notice, at developer's absolute discretion. 4. Actual area may vary from the stated area. 5. Drawings not to scale. 6. All images used are for illustrative purposes only and do not represent the actual size, features, specifications, fittings, and furnishings. 7. The developer reserves the right to make revisions / alterations, at it's absolute discretion, without any liability whatsoever.

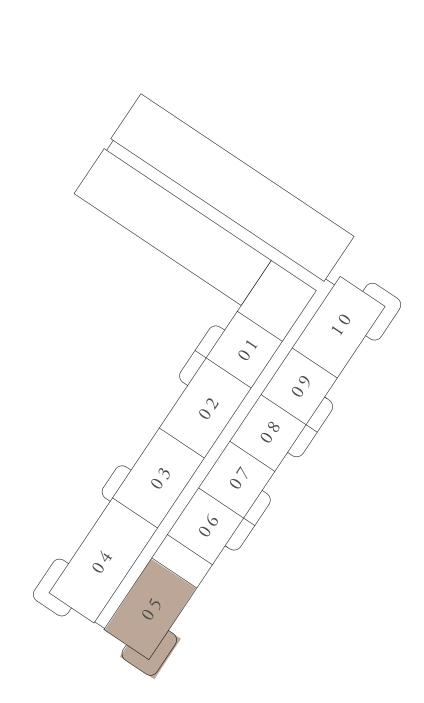


505,605

114.93 SQ.FT.


162.86 SQ.FT.

277.78 SQ.FT.



5TH AND 6TH FLOOR





BUILDING

02

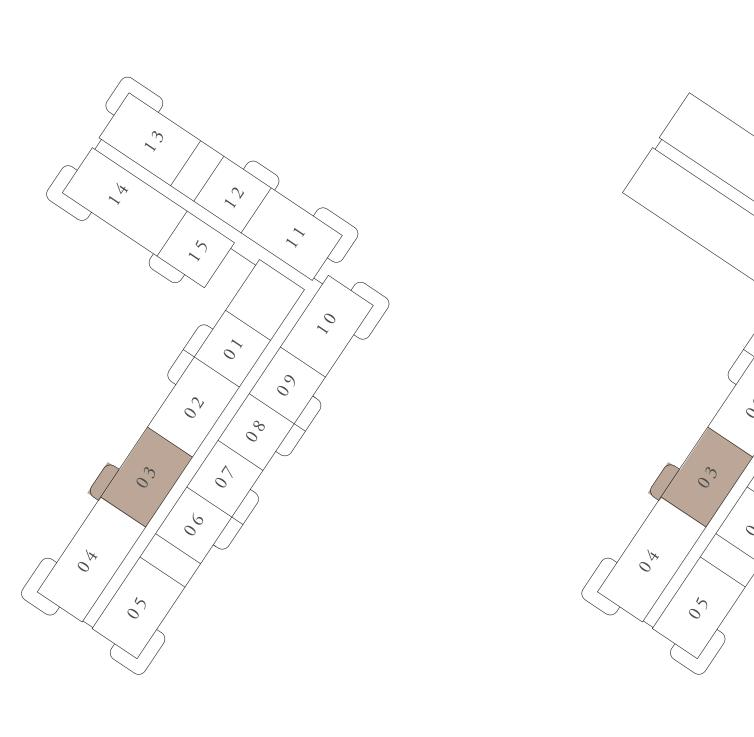


RASHID YACHTS & MARINA

BUILDING 02 2 BEDROOM-3A

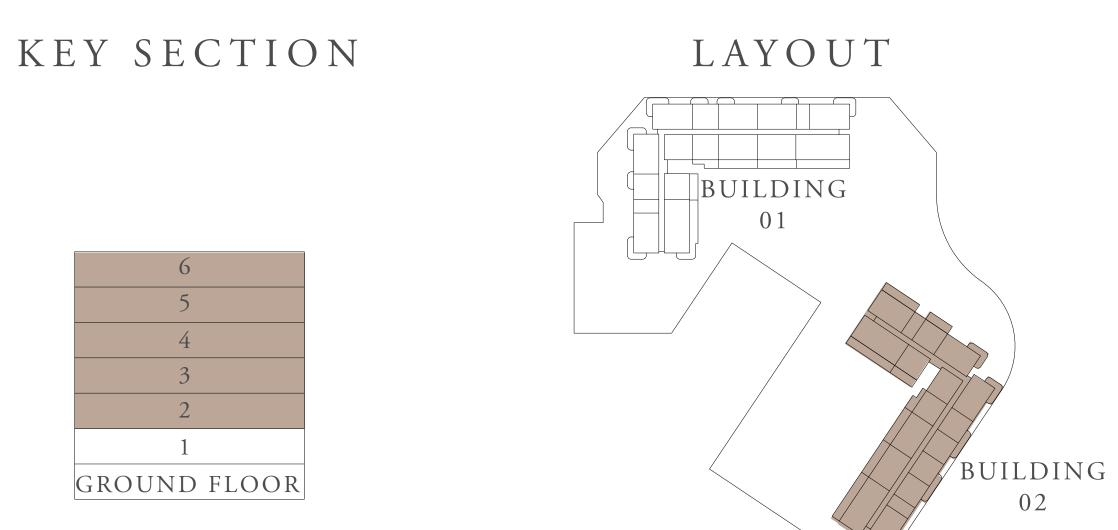
UNITS	203, 303, 403,	503,6
SUITE AREA	100.3 SQ.M.	107
TERRACE AREA	7.09 SQ.M.	
TOTAL AREA	107.39 SQ.M.	115

KEY PLAN



2ND TO 4TH FLOOR

5TH AND 6TH FLOOR



7. The developer reserves the right to make revisions / alterations, at it's absolute discretion, without any liability whatsoever.



603

079.62 SQ.FT.

76.32 SQ.FT.

155.94 SQ.FT.



FLOOR PLAN 1. All dimensions are in imperial and metric, and measured from finish to finish excluding construction tolerances. 2. All materials, dimensions, and drawings are approximate only. 3. Information is subject to change without notice, at developer's absolute discretion. 4. Actual area may vary from the stated area. 5. Drawings not to scale. 6. All images used are for illustrative purposes only and do not represent the actual size, features, specifications, fittings, and furnishings.





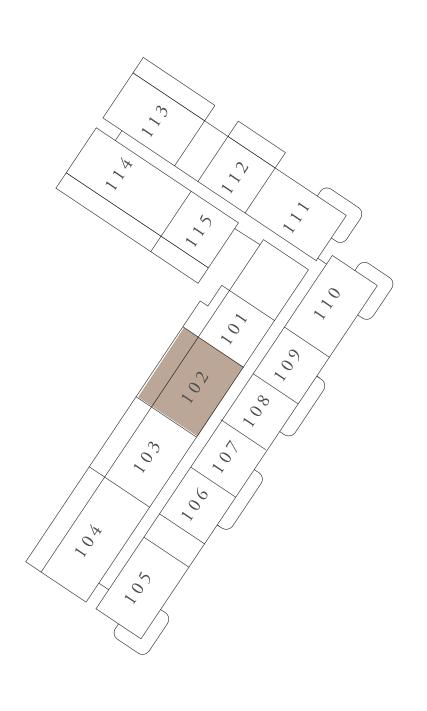


RASHID YACHTS & MARINA

BUILDING 02 2 BEDROOM-3C


UNITS	102	
SUITE AREA	100.3 SQ.M.	107
TERRACE AREA	36.28 SQ.M.	39
TOTAL AREA	136.58 SQ.M.	147

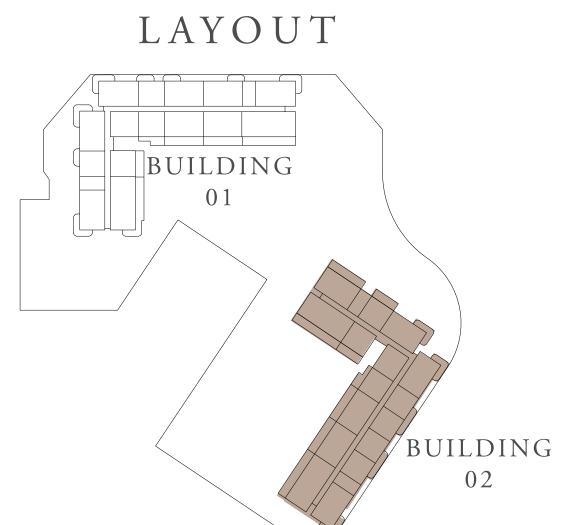
KEY PLAN



1ST FLOOR

KEY SECTION





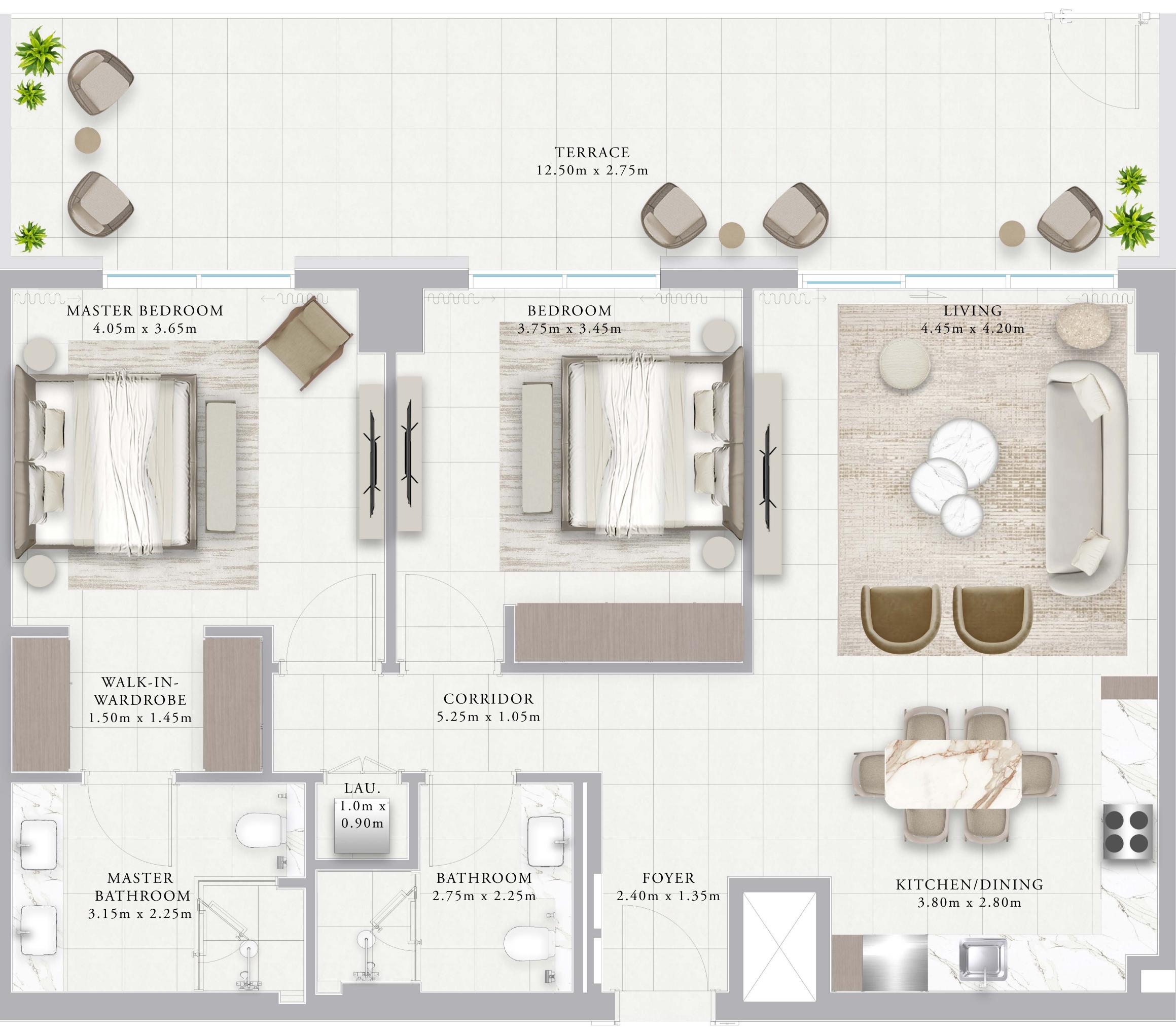
FLOOR PLAN 1. All dimensions are in imperial and metric, and measured from finish to finish excluding construction tolerances. 2. All materials, dimensions, and drawings are approximate only. 3. Information is subject to change without notice, at developer's absolute discretion. 4. Actual area may vary from the stated area. 5. Drawings not to scale. 6. All images used are for illustrative purposes only and do not represent the actual size, features, specifications, fittings, and furnishings. 7. The developer reserves the right to make revisions / alterations, at it's absolute discretion, without any liability whatsoever.

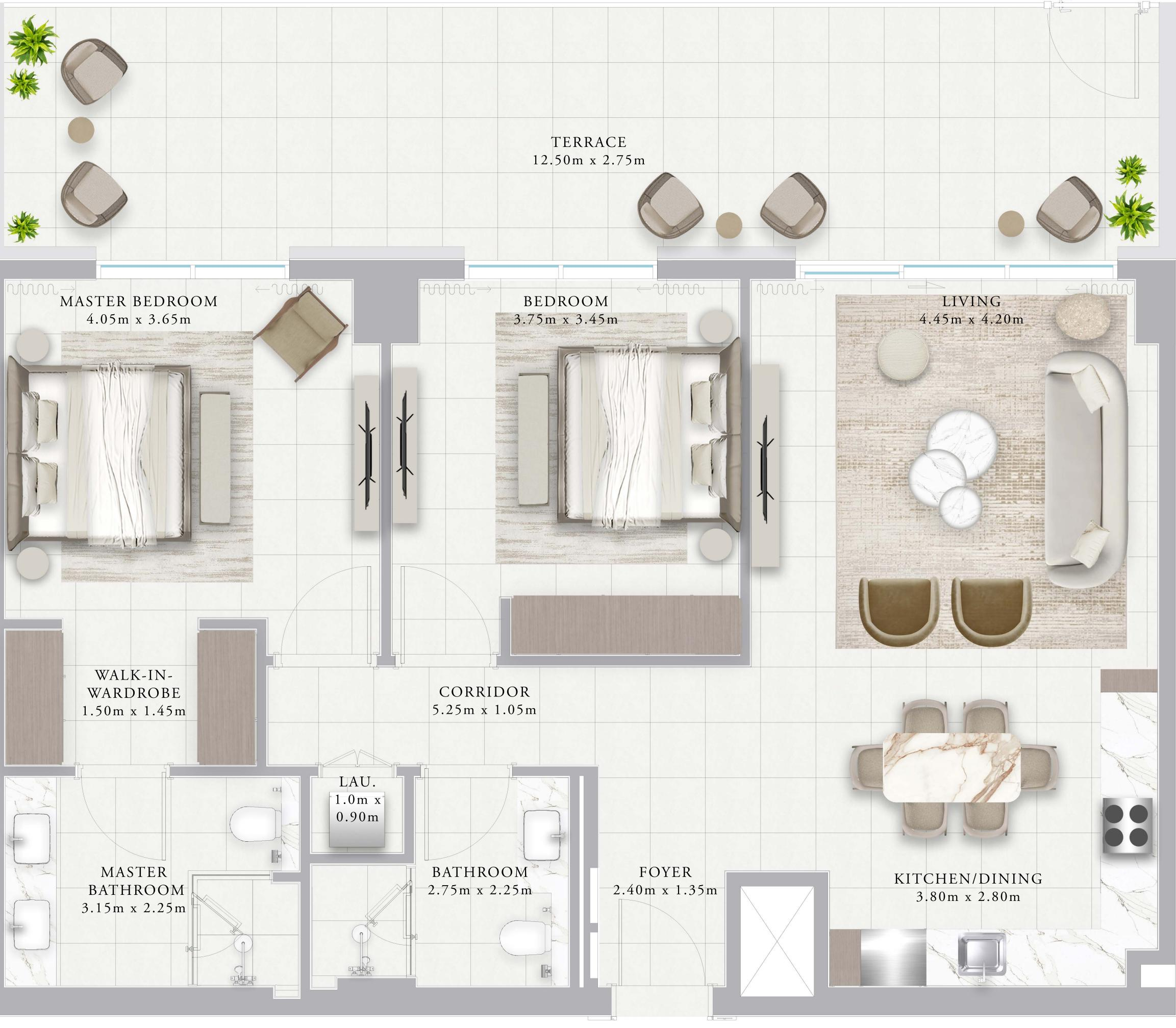


079.62 SQ.FT.

390.51 SQ.FT.

470.13 SQ.FT.







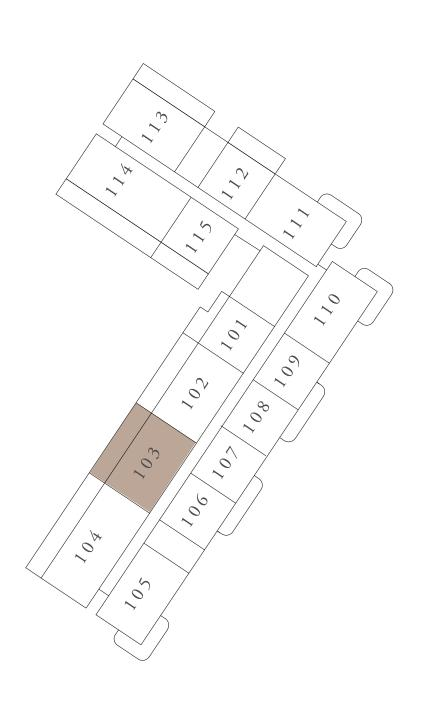


RASHID YACHTS & MARINA

BUILDING 02 2 BEDROOM-3D


UNITS	103	
 SUITE AREA	100.3 SQ.M.	107
 TERRACE AREA	36.28 SQ.M.	39
TOTAL AREA	136.58 SQ.M.	147

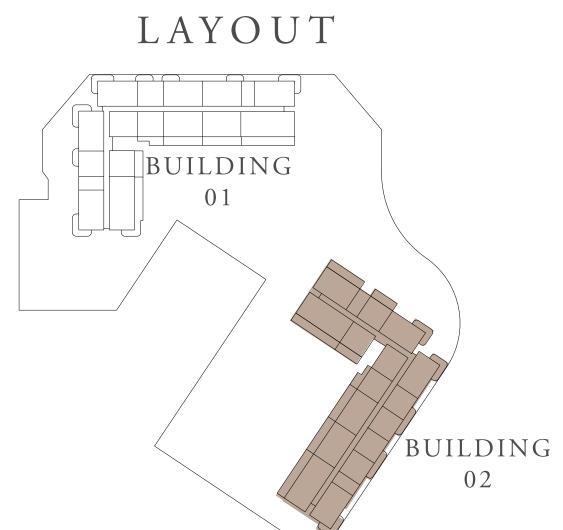
KEY PLAN



1ST FLOOR

KEY SECTION





FLOOR PLAN 1. All dimensions are in imperial and metric, and measured from finish to finish excluding construction tolerances. 2. All materials, dimensions, and drawings are approximate only. 3. Information is subject to change without notice, at developer's absolute discretion. 4. Actual area may vary from the stated area. 5. Drawings not to scale. 6. All images used are for illustrative purposes only and do not represent the actual size, features, specifications, fittings, and furnishings. 7. The developer reserves the right to make revisions / alterations, at it's absolute discretion, without any liability whatsoever.



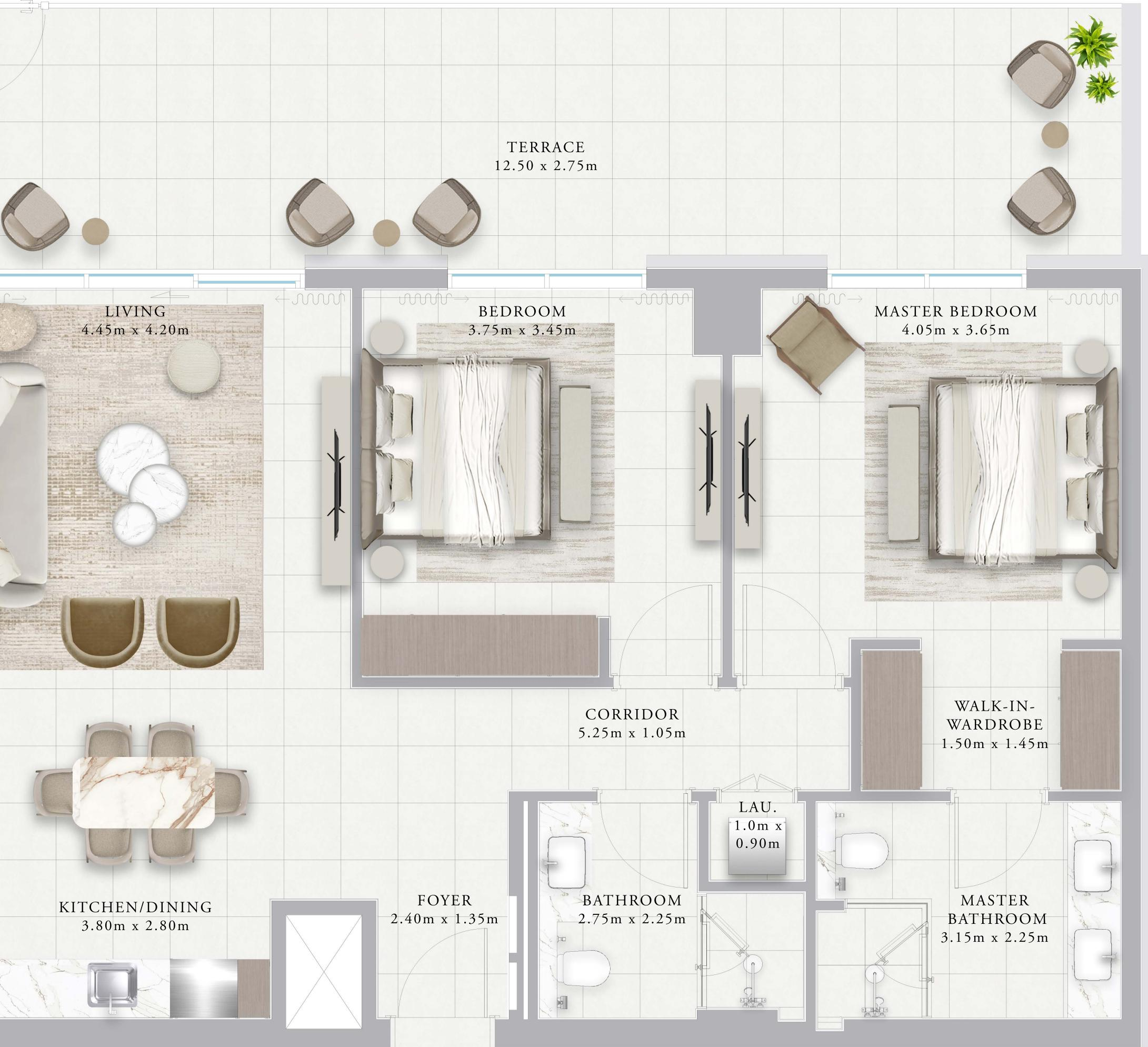
079.62 SQ.FT.

390.51 SQ.FT.

470.13 SQ.FT.









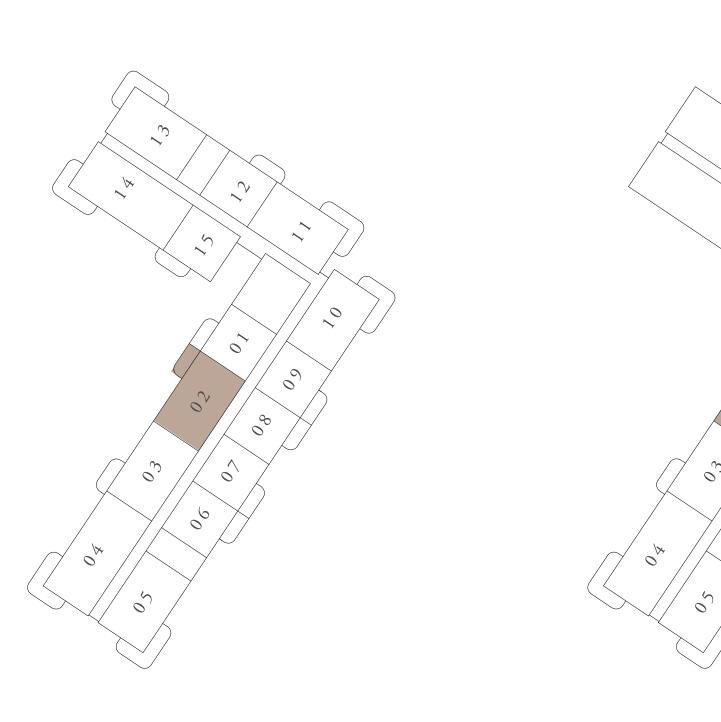


RASHID YACHTS & MARINA

BUILDING 02 2 BEDROOM-3E

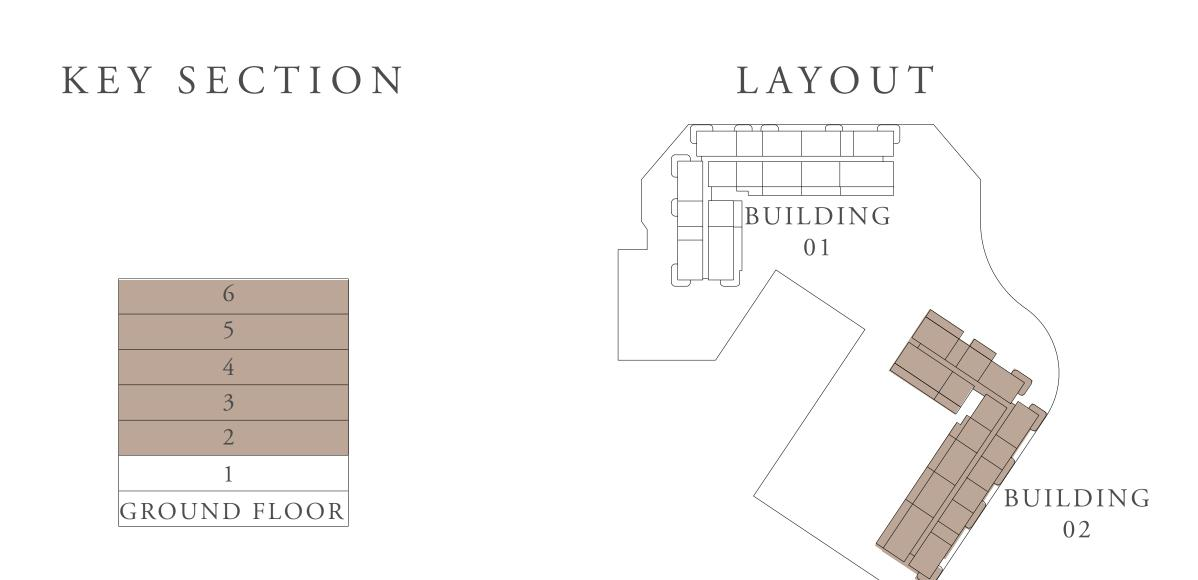
UNITS	202, 302, 402,	502,6
 SUITE AREA	100.3 SQ.M.	107
TERRACE AREA	7.02 SQ.M.	,
TOTAL AREA	107.32 SQ.M.	11

KEY PLAN



2ND TO 4TH FLOOR

5TH AND 6TH FLOOR



FLOOR PLAN 1. All dimensions are in imperial and metric, and measured from finish to finish excluding construction tolerances. 2. All materials, dimensions, and drawings are approximate only. 3. Information is subject to change without notice, at developer's absolute discretion. 4. Actual area may vary from the stated area. 5. Drawings not to scale. 6. All images used are for illustrative purposes only and do not represent the actual size, features, specifications, fittings, and furnishings. 7. The developer reserves the right to make revisions / alterations, at it's absolute discretion, without any liability whatsoever.

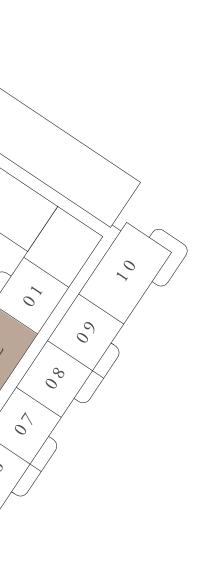


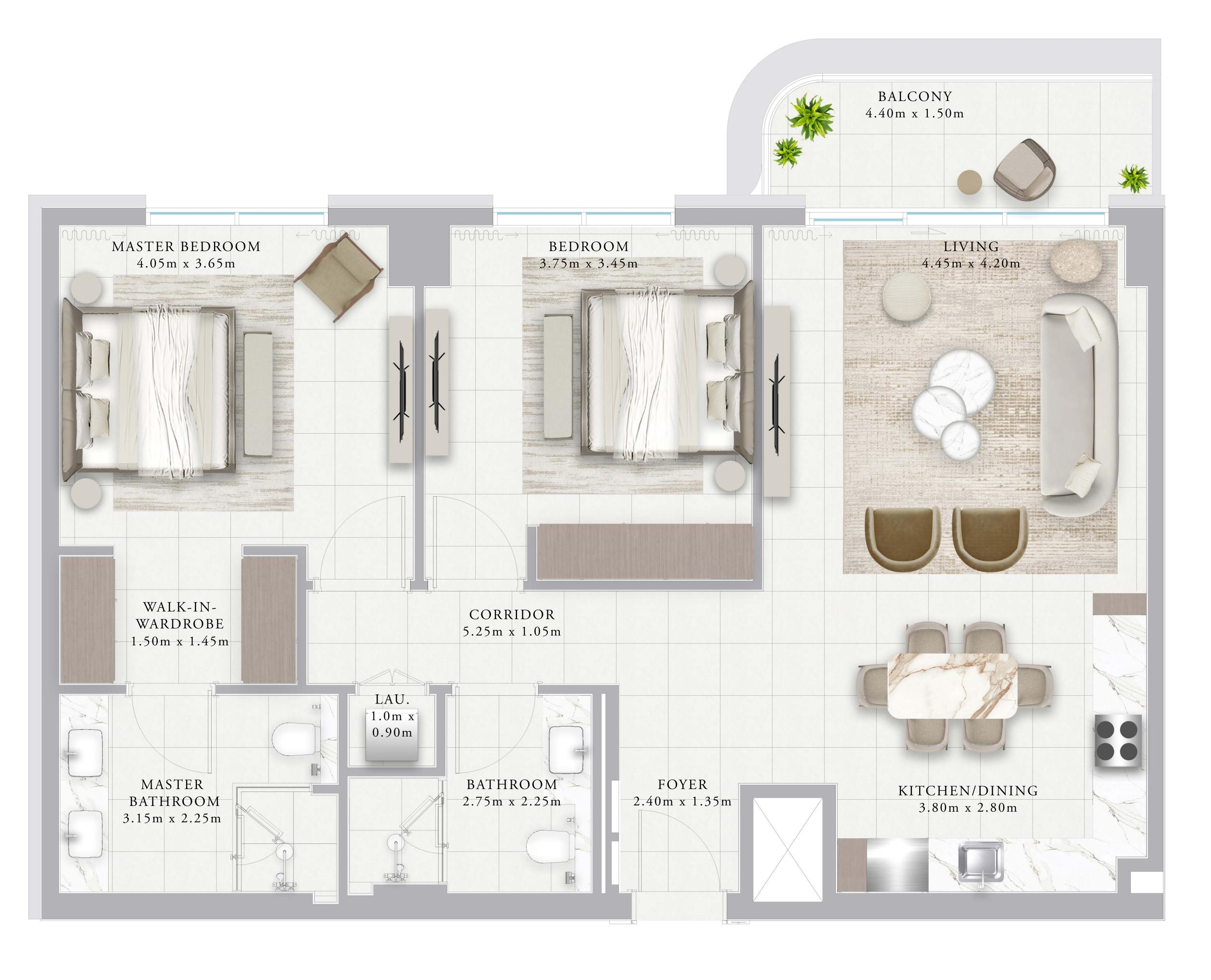
502


079.62 SQ.FT.

75.56 SQ.FT.

155.18 SQ.FT.









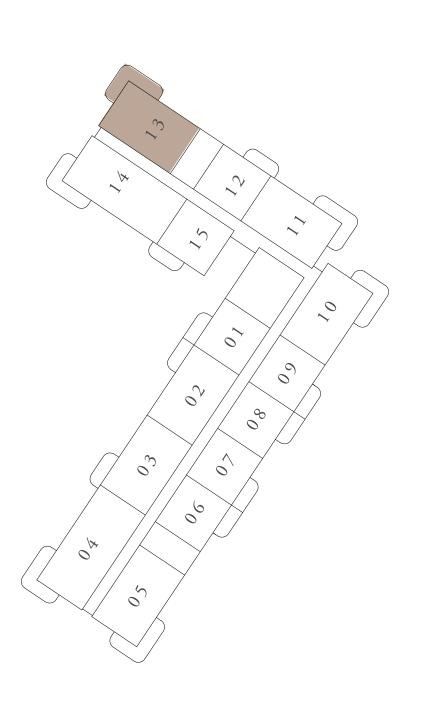


RASHID YACHTS & MARINA

BUILDING 02 2 BEDROOM-4A


UNITS	213, 313, 413	
 SUITE AREA	103.57 SQ.M.	111
 TERRACE AREA	15.13 SQ.M.	1
TOTAL AREA	118.7 SQ.M.	127

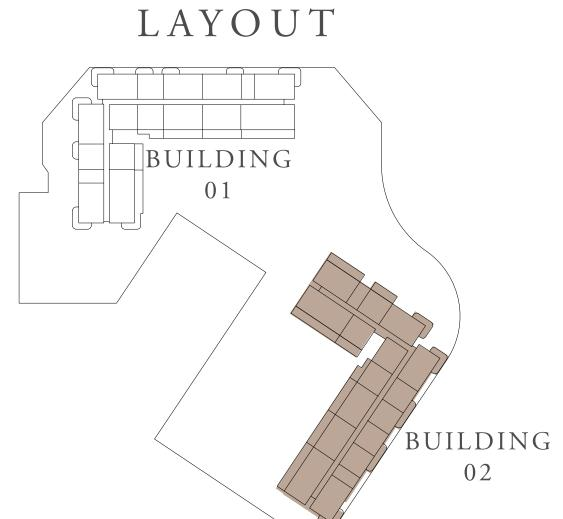
KEY PLAN



2ND TO 4TH FLOOR

KEY SECTION





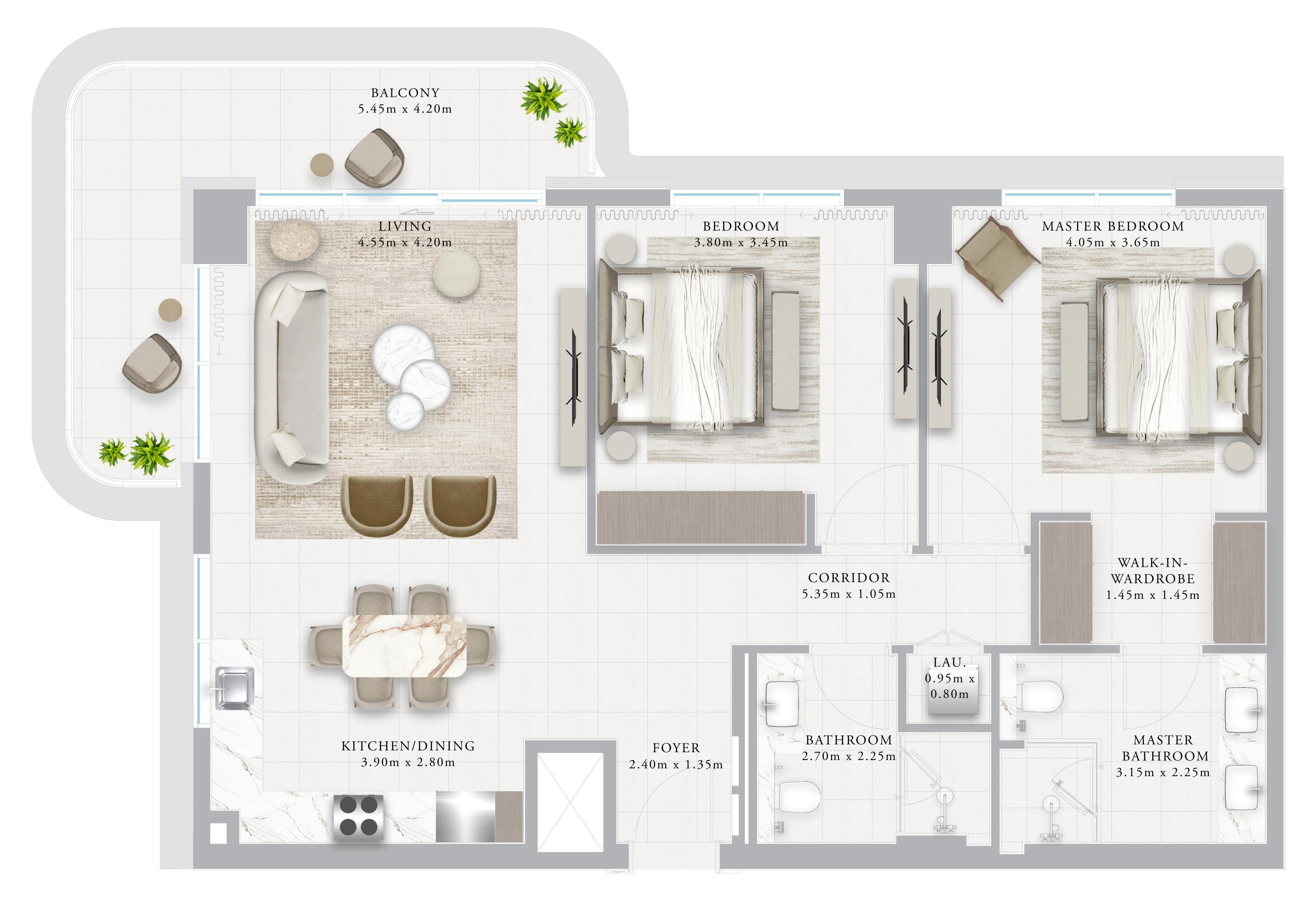
FLOOR PLAN 1. All dimensions are in imperial and metric, and measured from finish to finish excluding construction tolerances. 2. All materials, dimensions, and drawings are approximate only. 3. Information is subject to change without notice, at developer's absolute discretion. 4. Actual area may vary from the stated area. 5. Drawings not to scale. 6. All images used are for illustrative purposes only and do not represent the actual size, features, specifications, fittings, and furnishings. 7. The developer reserves the right to make revisions / alterations, at it's absolute discretion, without any liability whatsoever.



114.82 SQ.FT.

162.86 SQ.FT.

277.68 SQ.FT.





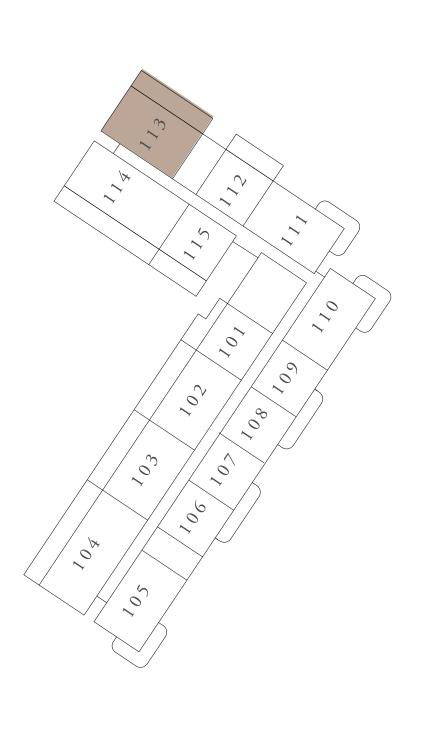


RASHID YACHTS & MARINA

BUILDING 02 2 BEDROOM-4B


UNITS	113	
SUITE AREA	103.57 SQ.M.	11
TERRACE AREA	37 SQ.M.	39
TOTAL AREA	140.57 SQ.M.	15

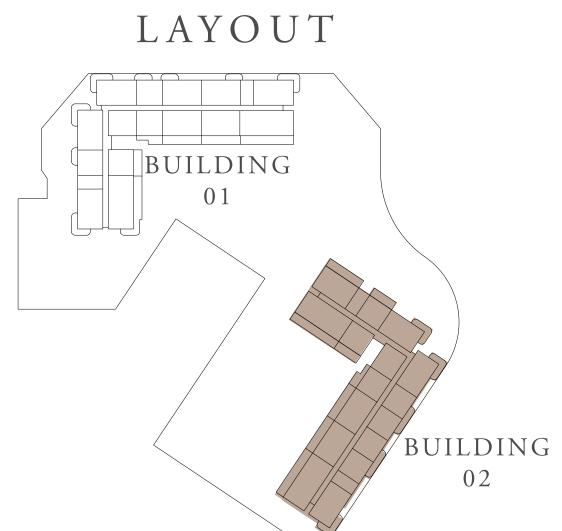
KEY PLAN



1ST FLOOR

KEY SECTION





FLOOR PLAN 1. All dimensions are in imperial and metric, and measured from finish to finish excluding construction tolerances. 2. All materials, dimensions, and drawings are approximate only. 3. Information is subject to change without notice, at developer's absolute discretion. 4. Actual area may vary from the stated area. 5. Drawings not to scale. 6. All images used are for illustrative purposes only and do not represent the actual size, features, specifications, fittings, and furnishings. 7. The developer reserves the right to make revisions / alterations, at it's absolute discretion, without any liability whatsoever.



114.82 SQ.FT.

398.26 SQ.FT.

513.08 SQ.FT.







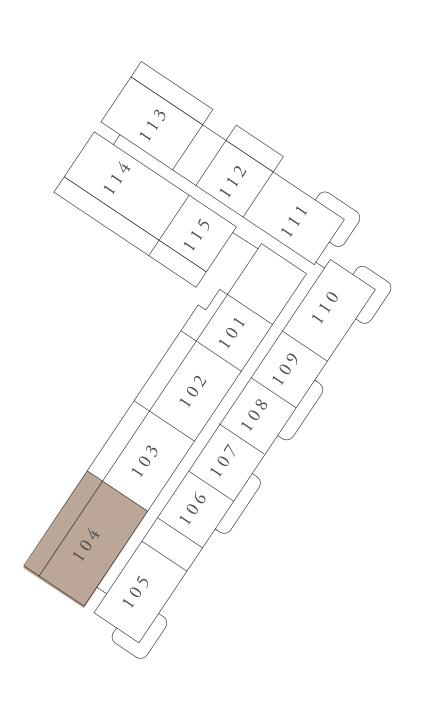


RASHID YACHTS & MARINA

BUILDING 02 3 BEDROOM-1A


UNITS	104	
SUITE AREA	135.17 SQ.M.	145
TERRACE AREA	49.16 SQ.M.	52
TOTAL AREA	184.33 SQ.M.	198

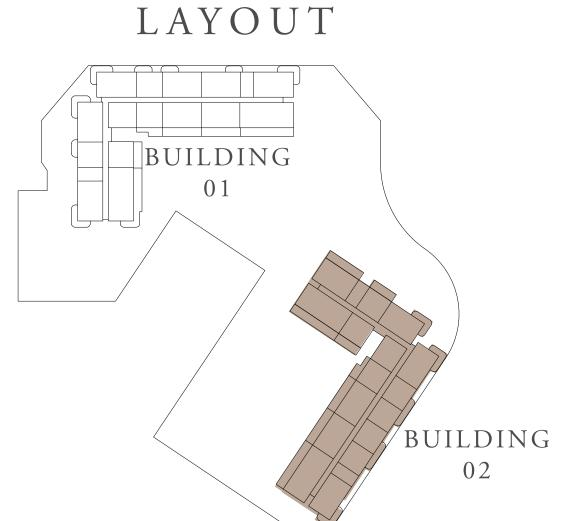
KEY PLAN



1ST FLOOR

KEY SECTION





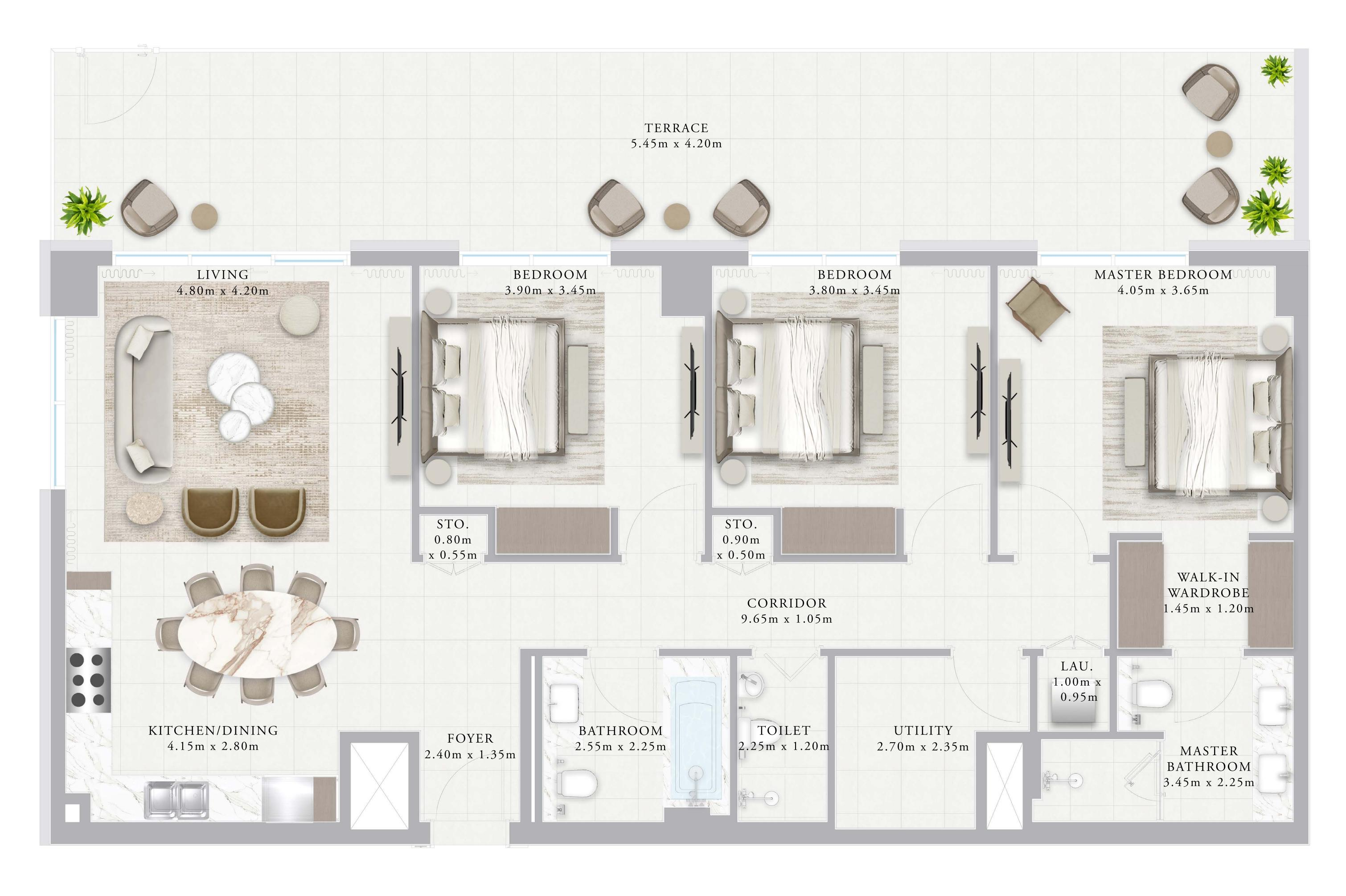
FLOOR PLAN 1. All dimensions are in imperial and metric, and measured from finish to finish excluding construction tolerances. 2. All materials, dimensions, and drawings are approximate only. 3. Information is subject to change without notice, at developer's absolute discretion. 4. Actual area may vary from the stated area. 5. Drawings not to scale. 6. All images used are for illustrative purposes only and do not represent the actual size, features, specifications, fittings, and furnishings. 7. The developer reserves the right to make revisions / alterations, at it's absolute discretion, without any liability whatsoever.



454.96 SQ.FT.

529.15 SQ.FT.

984.11 SQ.FT.



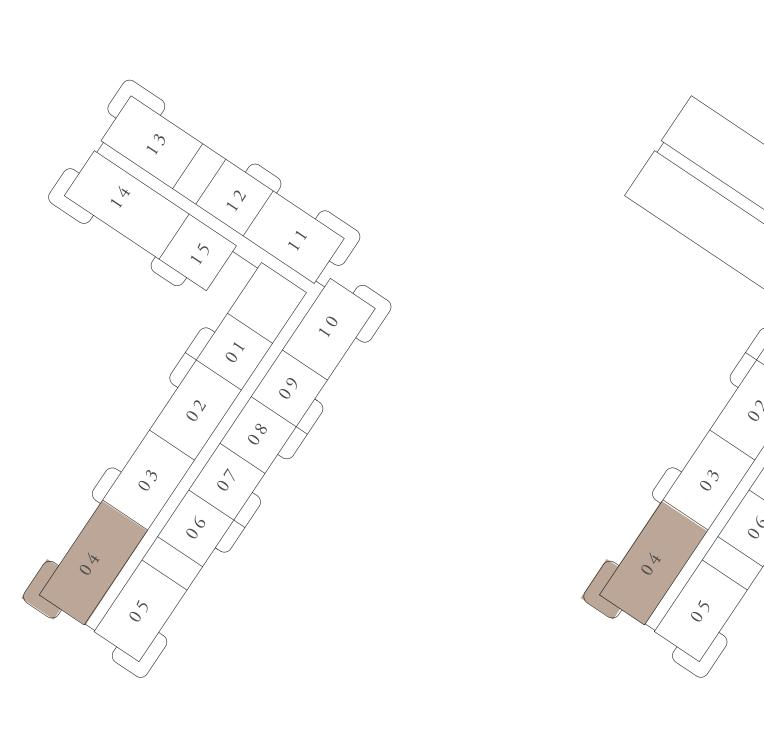


RASHID YACHTS & MARINA

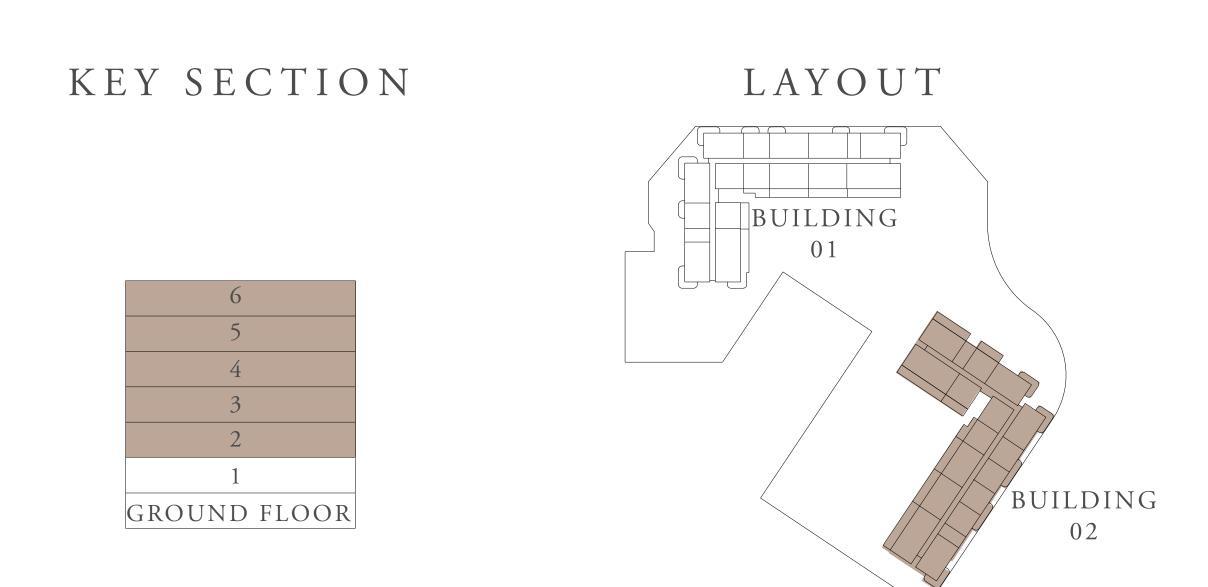
BUILDING 02 3 BEDROOM-1B

SUITE AREA 135.17 SQ.M.	145
TERRACE AREA 15.13 SQ.M.	16
TOTAL AREA 150.3 SQ.M.	162

KEY PLAN



2ND TO 4TH FLOOR



FLOOR PLAN 1. All dimensions are in imperial and metric, and measured from finish to finish excluding construction tolerances. 2. All materials, dimensions, and drawings are approximate only. 3. Information is subject to change without notice, at developer's absolute discretion. 4. Actual area may vary from the stated area. 5. Drawings not to scale. 6. All images used are for illustrative purposes only and do not represent the actual size, features, specifications, fittings, and furnishings. 7. The developer reserves the right to make revisions / alterations, at it's absolute discretion, without any liability whatsoever.

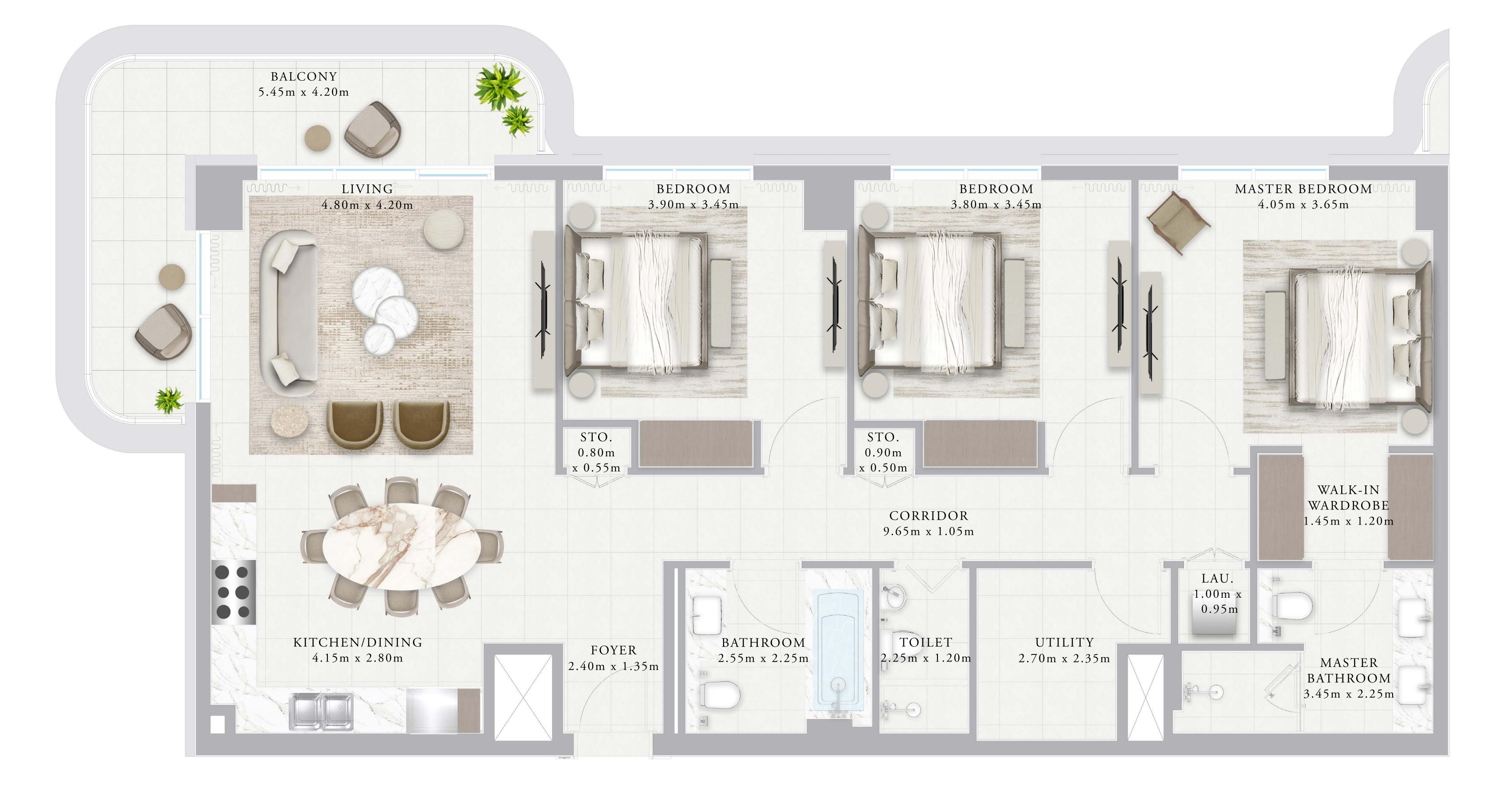


504

454.96 SQ.FT.

162.86 SQ.FT.

617.82 SQ.FT.



5TH AND 6TH FLOOR

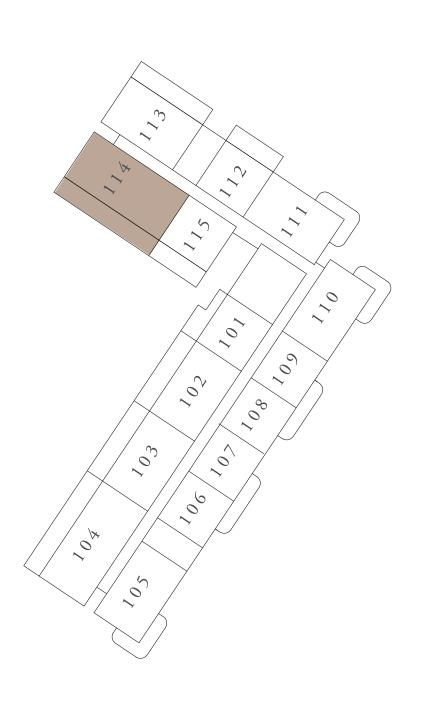


RASHID YACHTS & MARINA

BUILDING 02 3 BEDROOM-2B


UNITS	114	
SUITE AREA	135.3 SQ.M.	145
TERRACE AREA	49.08 SQ.M.	52
TOTAL AREA	184.38 SQ.M.	198

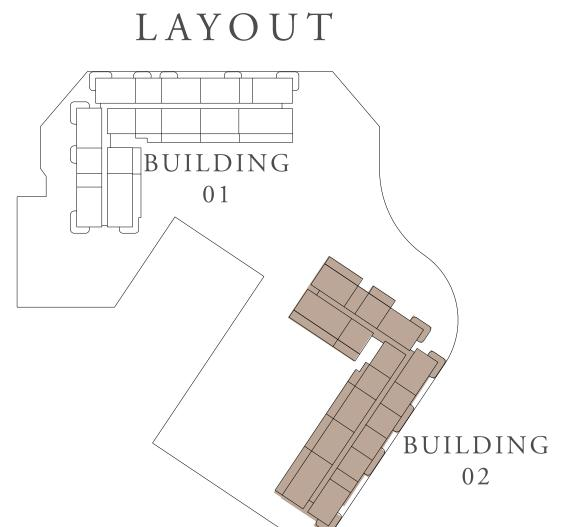
KEY PLAN



1ST FLOOR

KEY SECTION





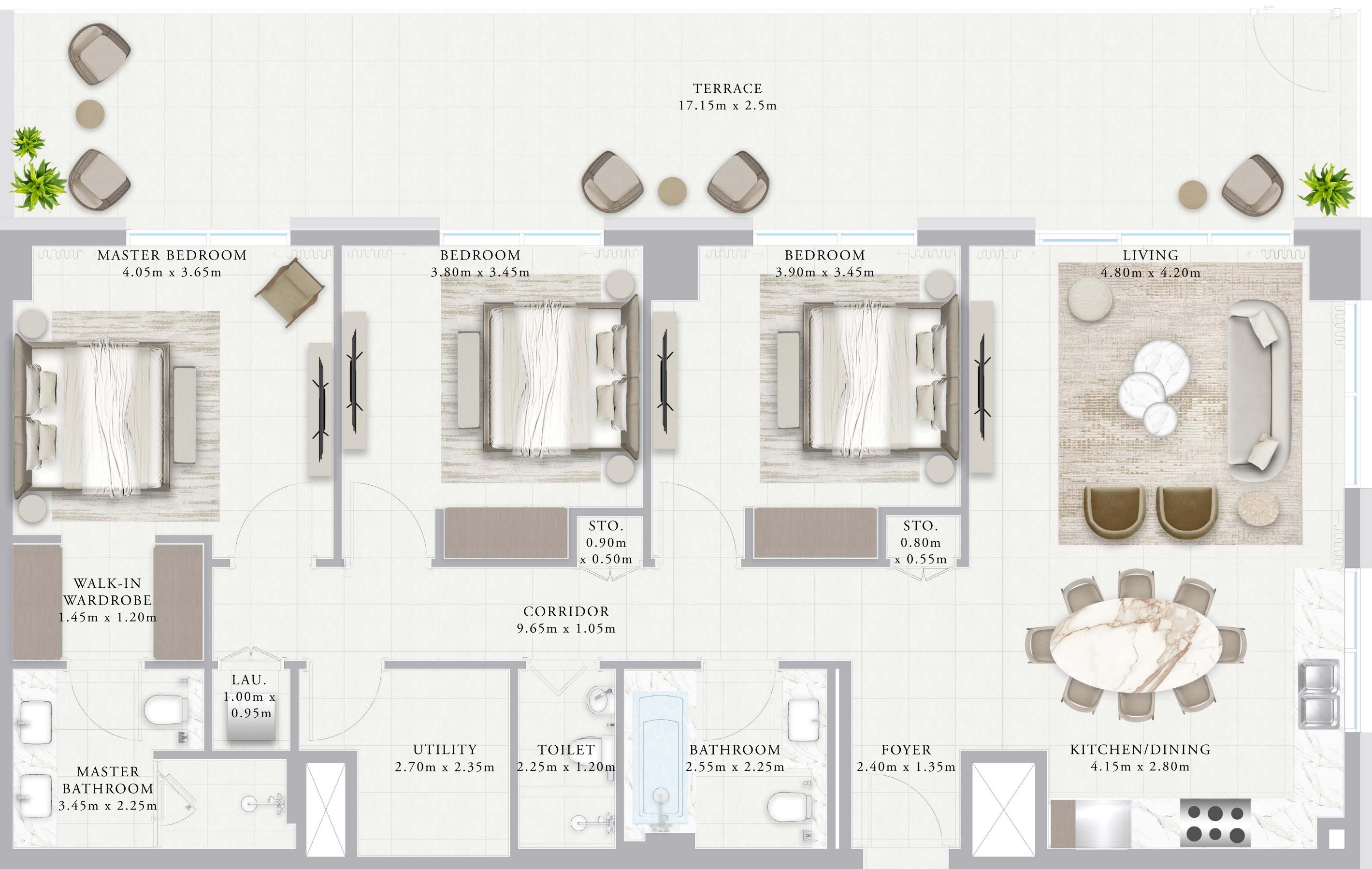
FLOOR PLAN 1. All dimensions are in imperial and metric, and measured from finish to finish excluding construction tolerances. 2. All materials, dimensions, and drawings are approximate only. 3. Information is subject to change without notice, at developer's absolute discretion. 4. Actual area may vary from the stated area. 5. Drawings not to scale. 6. All images used are for illustrative purposes only and do not represent the actual size, features, specifications, fittings, and furnishings. 7. The developer reserves the right to make revisions / alterations, at it's absolute discretion, without any liability whatsoever.



456.36 SQ.FT.

528.29 SQ.FT.

984.65 SQ.FT.





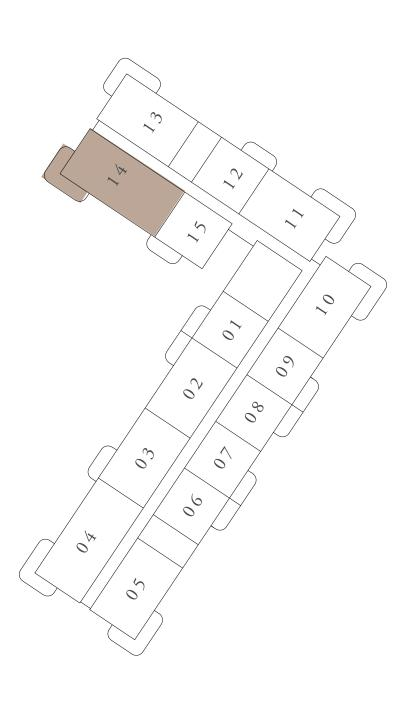


RASHID YACHTS & MARINA

BUILDING 02 3 BEDROOM-2C

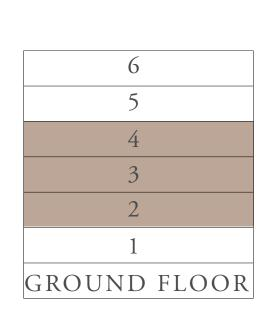
	UNITS	214, 314, 414	
SU	JITE AREA	135.3 SQ.M.	145
TEF	RRACE AREA	15.13 SQ.M.	16
TC	OTAL AREA	150.43 SQ.M.	161

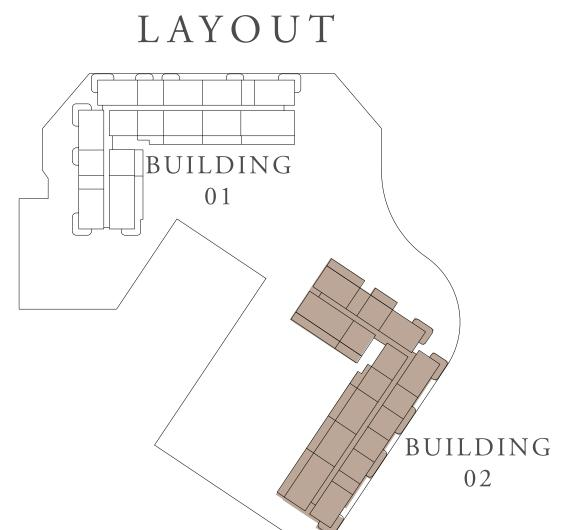
KEY PLAN



2ND TO 4TH FLOOR

KEY SECTION





FLOOR PLAN 1. All dimensions are in imperial and metric, and measured from finish to finish excluding construction tolerances. 2. All materials, dimensions, and drawings are approximate only. 3. Information is subject to change without notice, at developer's absolute discretion. 4. Actual area may vary from the stated area. 5. Drawings not to scale. 6. All images used are for illustrative purposes only and do not represent the actual size, features, specifications, fittings, and furnishings. 7. The developer reserves the right to make revisions / alterations, at it's absolute discretion, without any liability whatsoever.



456.36 SQ.FT.

62.86 SQ.FT.

619.22 SQ.FT.

