CITY WALK NORTHLINE

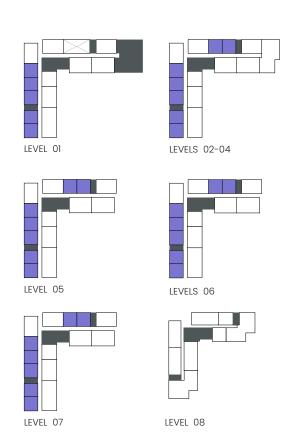
FLOOR PLANS

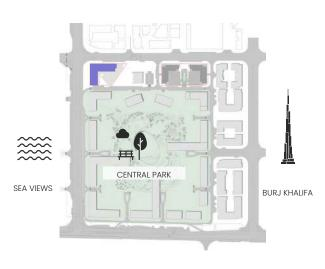


1 Bedroom

Apartment Type A

A.1, A.2, A.2(M), A.3, A.3(M), A.4, A.5, A.5(M), A.6, A.7, A.8





CITY WALK NORTHLINE



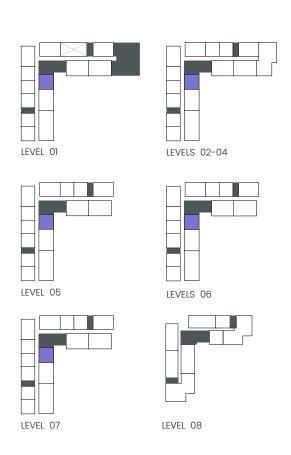
UNIT NO	SUITE AREA		BALCONY AREA		TOTAL AREA	
	SQM	SQFT	SQM	SQFT	SQM	SQFT
209, 309, 409, 508, 608	62.3	670.60	10.26	110.44	72.56	781.04
106, 708	62.3	670.60	10.55	113.56	72.85	784.16
604M, 704M	62.47	672.43	10.82	116.47	73.29	788.89
108M, 211M, 311M, 411M, 510M, 610M, 710M	62.8	675.98	10.95	117.87	73.75	793.85
109, 212, 312, 412, 511, 611, 711	63.18	680.07	10.62	114.31	73.80	794.38
210, 310, 410, 509, 609	61.71	664.25	12.16	130.89	73.87	795.14

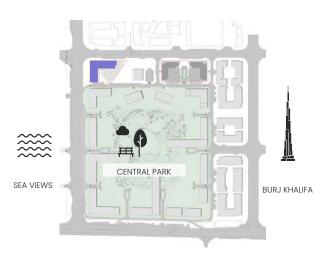
UNIT NO	SUITE AREA		BALCONY AREA		TOTAL A	REA
	SQM	SQFT	SQM	SQFT	SQM	SQFT
107, 709	61.71	664.25	12.46	134.12	74.17	798.37
205М, 305М, 405М, 504М	62.47	672.43	11.89	127.98	74.36	800.41
206м, 306м, 406м, 505м, 605м	62.3	670.60	12.16	130.89	74.46	801.49
705M	62.3	670.60	12.46	134.12	74.76	804.72
110, 213, 313, 413, 512, 612, 712	62.98	677.92	13.74	147.90	76.72	825.81



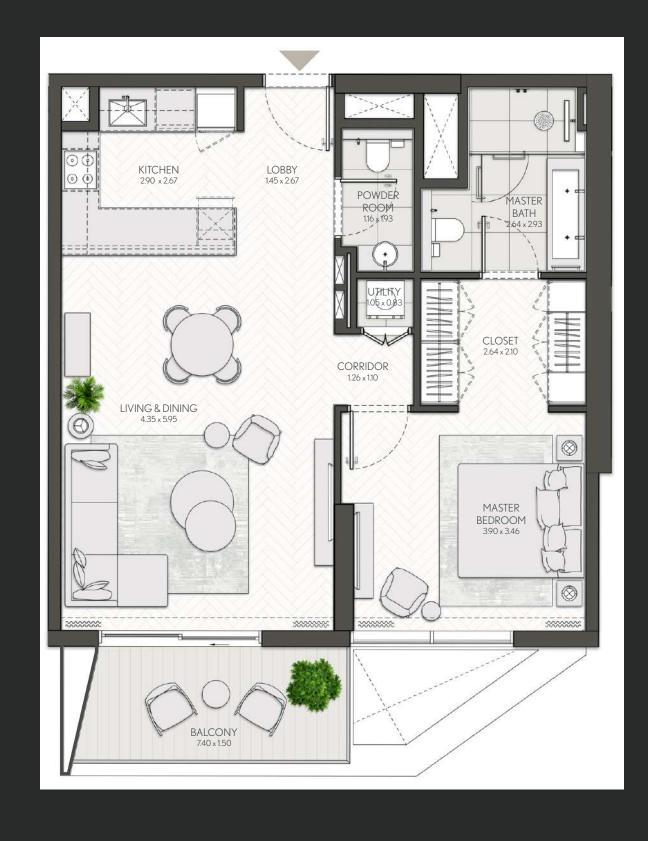
1 Bedroom

Apartment Type B B.1, B.2, B.3





CITY WALK NORTHLINE

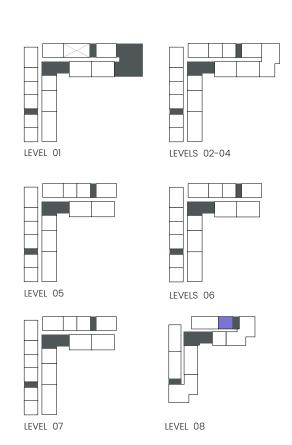


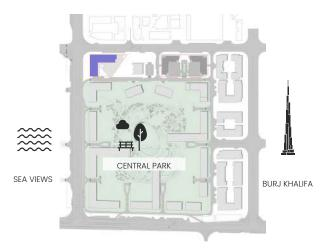
UNIT NO	SUITE AREA		BALCONY AREA		TOTAL AREA	
	SQM	SQFT	SQM	SQFT	SQM	SQFT
216, 316, 416, 515, 615	73.65	792.77	8.21	88.37	81.86	881.14
715	73.65	792.77	8.55	92.03	82.20	884.80
113	73.65	792.77	13.16	141.65	86.81	934.42



1 Bedroom

Apartment Type C





CITY WALK NORTHLINE

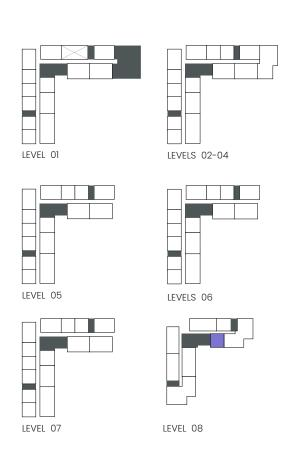


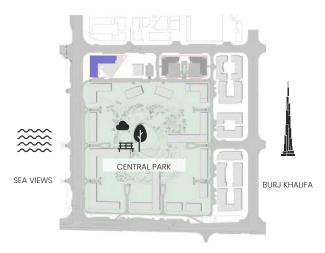
UNIT NO	SUITE AREA		BALCONY AREA		TOTAL AREA	
	SQM	SQFT	SQM	SQFT	SQM	SQFT
803	52.82	568.55	12.95	139.39	65.77	707.95



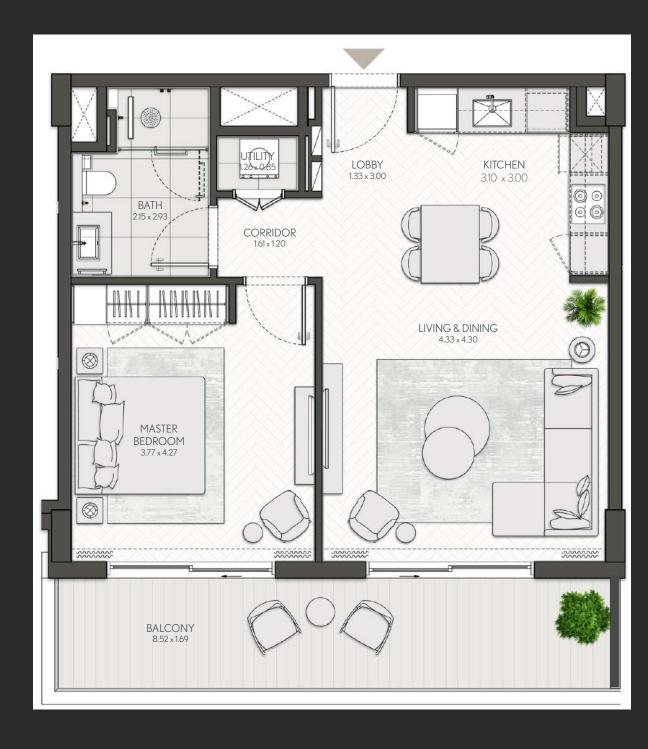
1 Bedroom

Apartment Type D





CITY WALK NORTHLINE

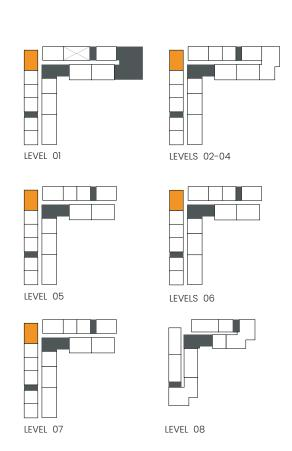


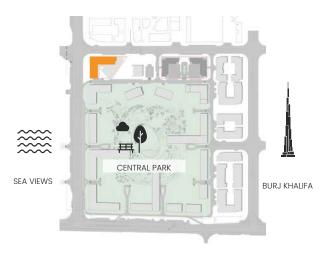
UNIT NO	SUITE AREA		BALCONY AREA		TOTAL AREA	
	SQM	SQFT	SQM	SQFT	SQM	SQFT
801	61.94	666.72	16.00	172.22	77.94	838.95



2 Bedroom

Apartment Type A





CITY WALK NORTHLINE

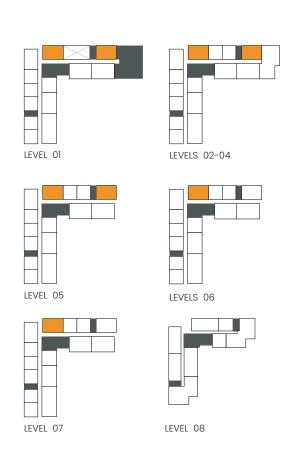


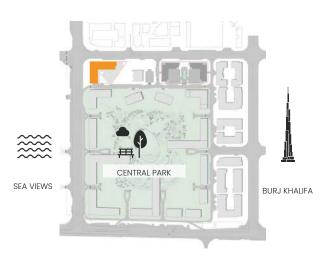
UNIT NO	SUITE AREA		BALCONY AREA		TOTAL AREA	
	SQM	SQFT	SQM	SQFT	SQM	SQFT
105, 208, 308, 408, 507, 607, 707	95.83	1031.51	16.43	176.85	112.26	1208.37



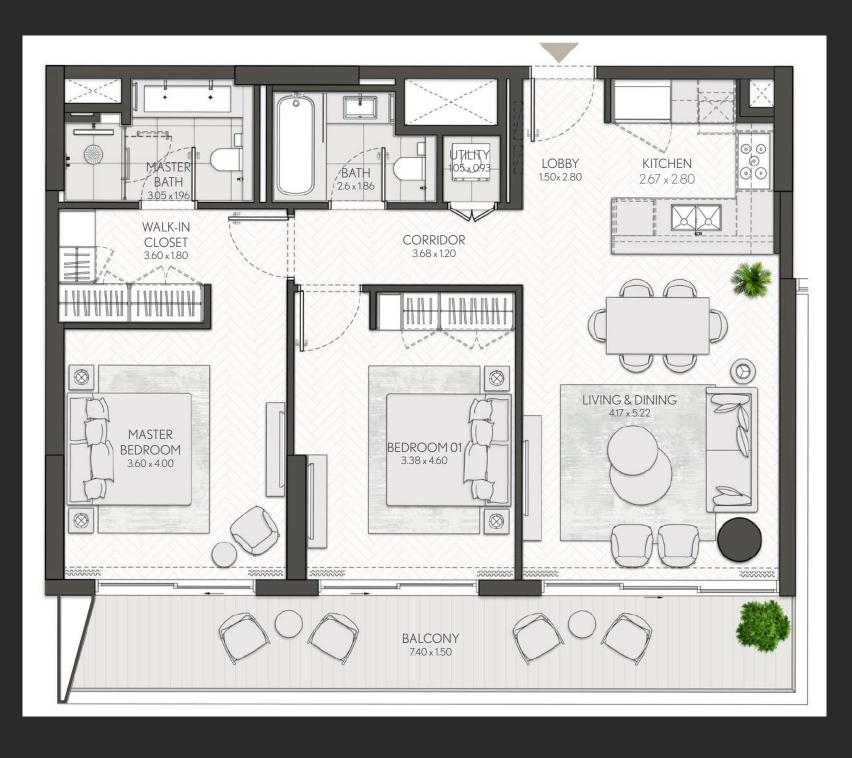
2 Bedroom

Apartment Type A A.2, A.3, A.4, A.5, A.7





CITY WALK NORTHLINE

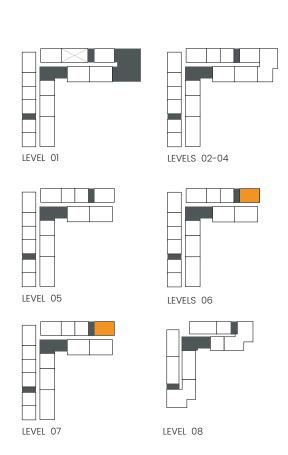


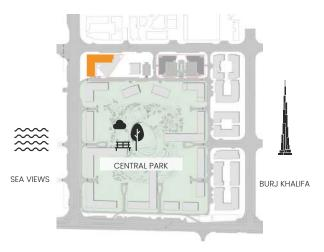
UNIT NO	SUITE AREA		BALCONY AREA		TOTAL A	REA
OWN NO	SQM	SQFT	SQM	SQFT	SQM	SQFT
103М	94.53	1017.52	15.01	161.57	109.54	1179.09
204м, 304м, 404м	94.53	1017.52	16.80	180.84	111.33	1198.36
104	95.21	1024.84	17.83	191.92	113.04	1216.76
503M	96.25	1036.04	17.42	187.51	113.67	1223.54
207, 307, 407, 506, 606	95.21	1024.84	19.04	204.95	114.25	1229.79
706	95.21	1024.84	19.34	208.18	114.55	1233.02



2 Bedroom

Apartment Type A





CITY WALK NORTHLINE

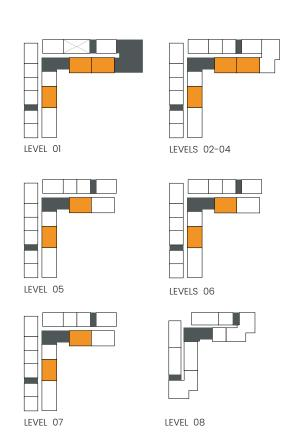


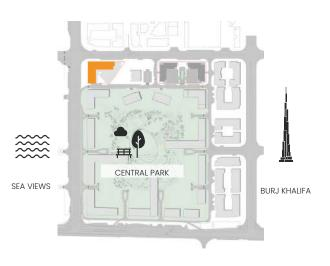
UNIT NO	SUITE AREA		BALCONY AREA		TOTAL AREA	
	SQM	SQFT	SQM	SQFT	SQM	SQFT
603, 703	96.65	1040.34	16.04	172.65	112.69	1213.00



2 Bedroom

Apartment Type B
B.1, B.2, B.3, B.4, B.5, B.6, B.9, B.10





CITY WALK NORTHLINE



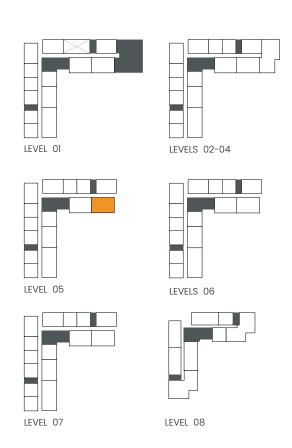
UNIT NO	SUITE AREA		BALCONY AREA		TOTAL AREA	
	SQM	SQFT	SQM	SQFT	SQM	SQFT
215, 315, 415, 514, 614	107.88	1161.22	21.50	231.43	129.38	1392.65
714	107.88	1161.22	21.74	234.01	129.62	1395.23
202, 302, 402	108.17	1164.34	22.22	239.18	130.39	1403.52
201, 301, 401, 501, 601	108.34	1166.17	22.33	240.36	130.67	1406.53

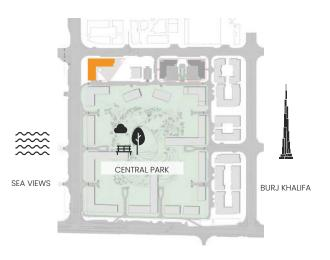
UNIT NO	SUITE AREA		BALCONY AREA		TOTAL AREA	
	SQM	SQFT	SQM	SQFT	SQM	SQFT
701	108.34	1166.17	22.67	244.02	131.01	1410.19
102	108.17	1164.34	28.10	302.47	136.27	1466.81
101	108.34	1166.17	30.66	330.02	139.00	1496.20
112	107.88	1161.22	41.11	442.51	148.99	1603.73



2 Bedroom

Apartment Type B





CITY WALK NORTHLINE

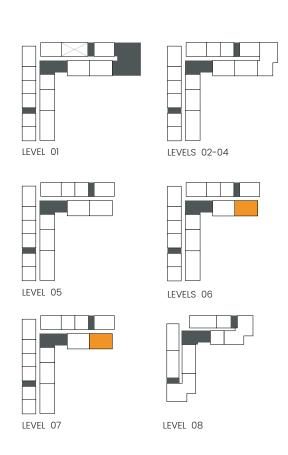


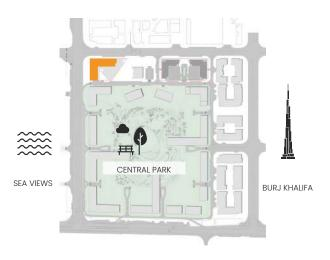
UNIT NO	SUITE AREA		BALCONY AREA		TOTAL AREA	
	SQM	SQFT	SQM	SQFT	SQM	SQFT
502	108.68	1169.83	71.63	771.03	180.31	1940.86



2 Bedroom

Apartment Type B B.8, B.11





CITY WALK NORTHLINE

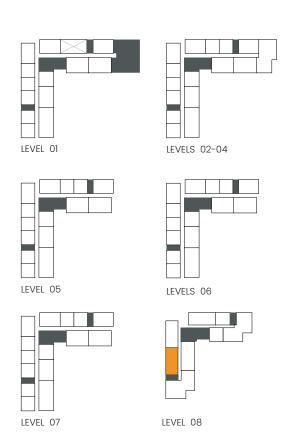


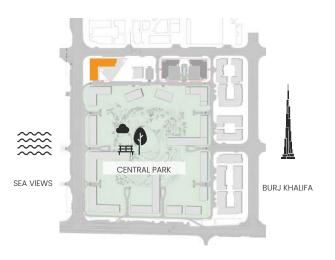
UNIT NO	SUITE AREA		BALCONY AREA		TOTAL AREA	
	SQM	SQFT	SQM	SQFT	SQM	SQFT
602	108.68	1169.83	30.07	323.67	138.75	1493.51
702	108.68	1169.83	30.41	327.33	139.09	1497.16



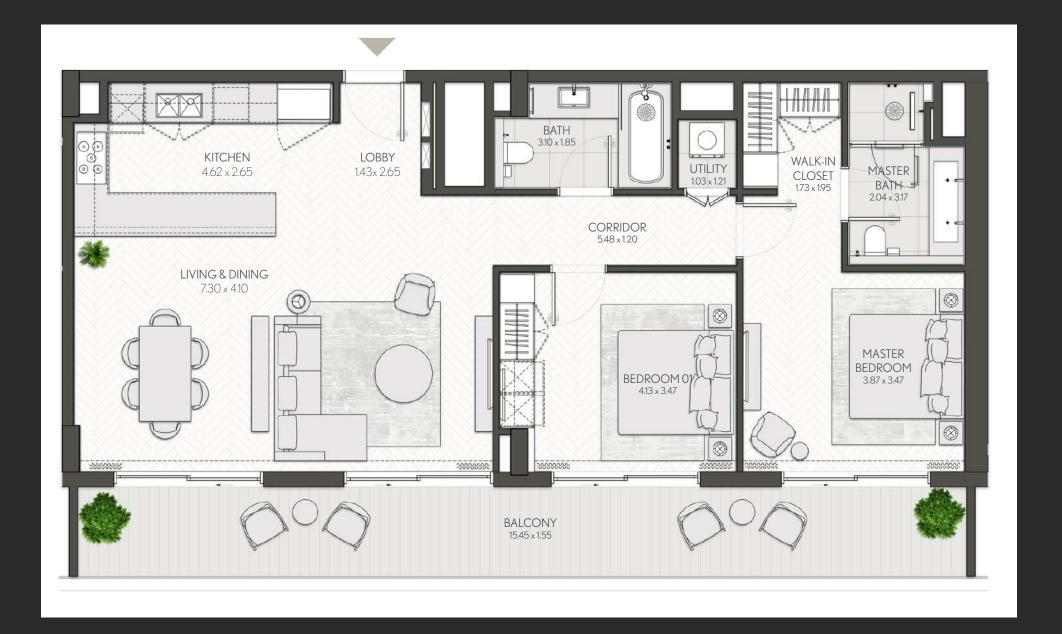
2 Bedroom

Apartment Type C





CITY WALK NORTHLINE

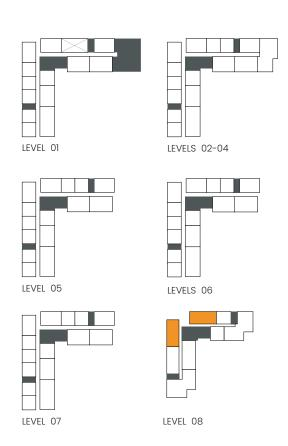


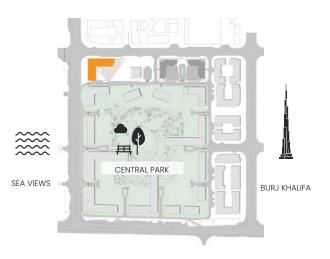
UNIT NO	SUITE AREA		BALCONY AREA		TOTAL AREA	
	SQM	SQFT	SQM	SQFT	SQM	SQFT
806	105.66	1137.32	26.78	288.26	132.44	1425.58



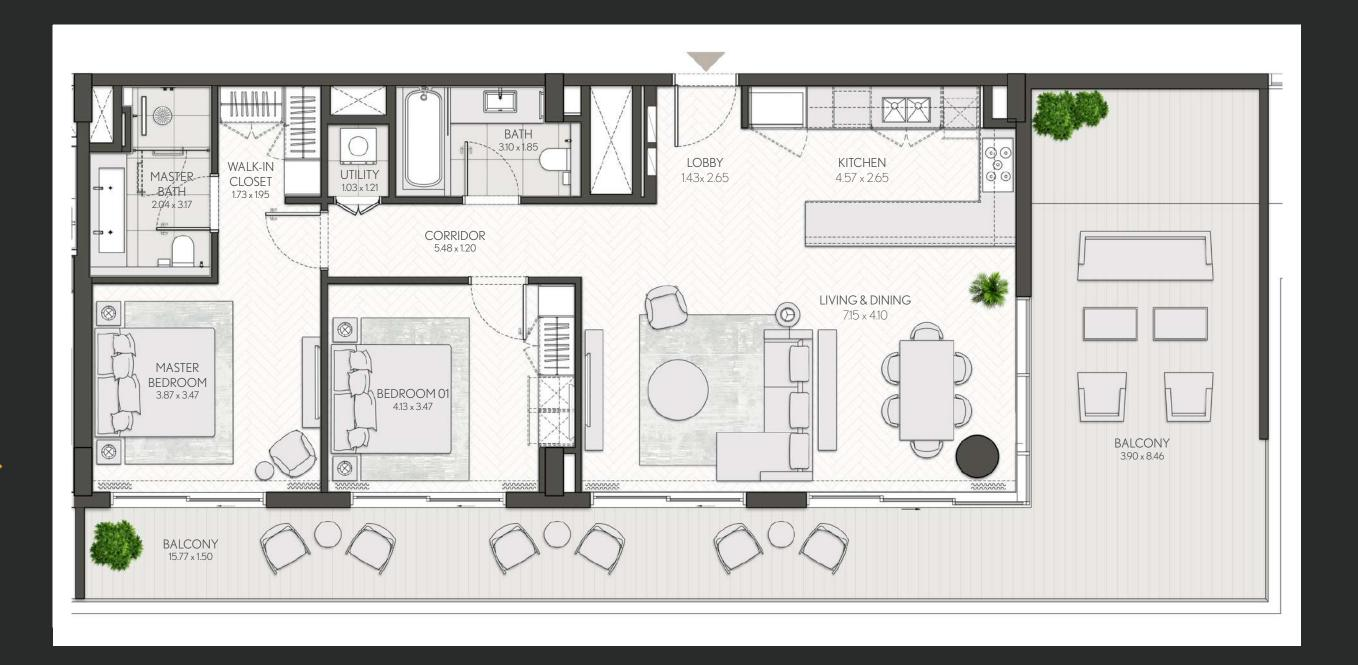
2 Bedroom

Apartment Type C C.2, C.3





CITY WALK NORTHLINE

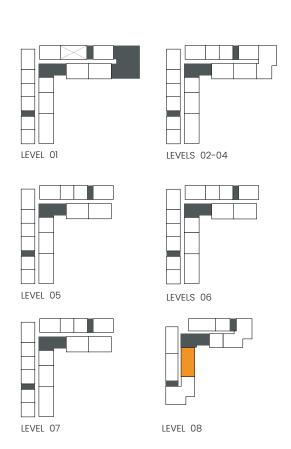


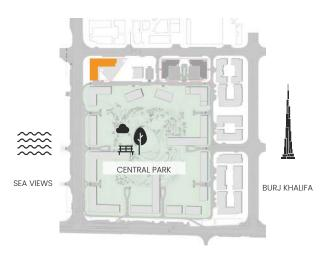
UNIT NO	SUITE AREA		BALCONY AREA		TOTAL AREA	
UNIT NO	SQM	SQFT	SQM	SQFT	SQM	SQFT
805M	104.53	1125.16	59.62	641.75	164.15	1766.91
804	105.83	1139.15	60.70	653.37	166.53	1792.53



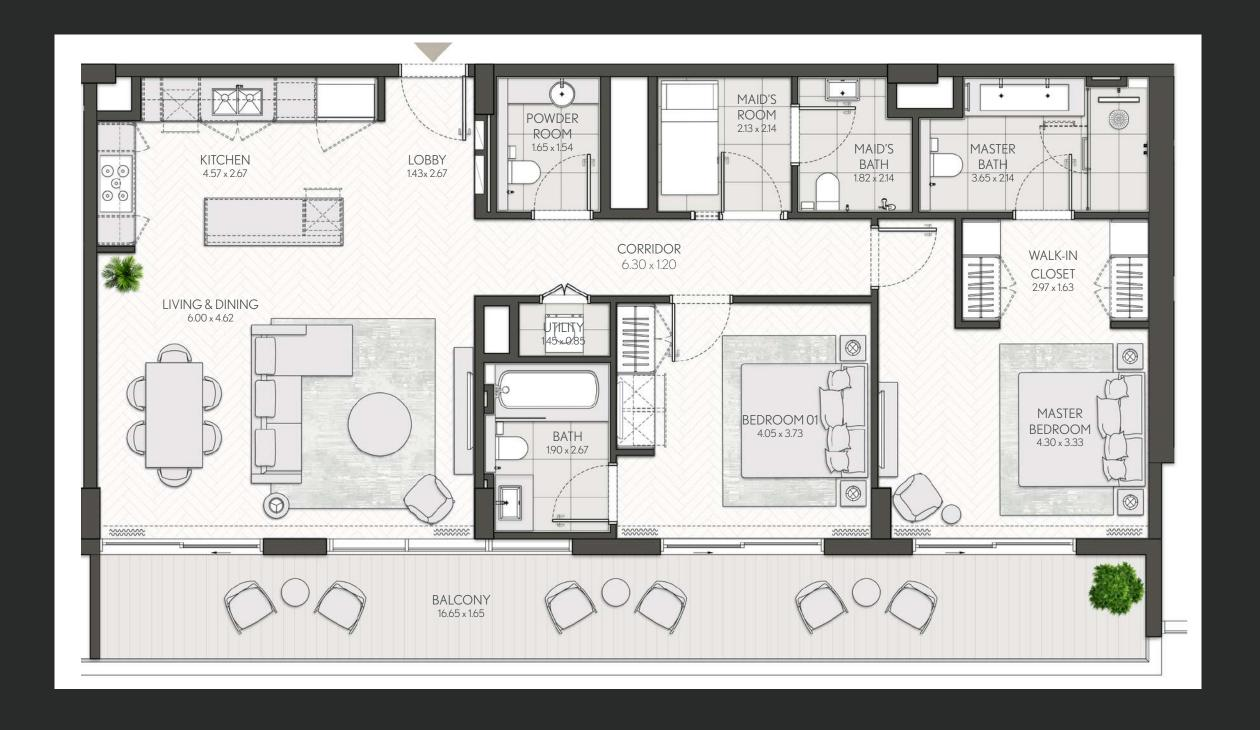
2 Bedroom

Apartment Type D





CITY WALK NORTHLINE

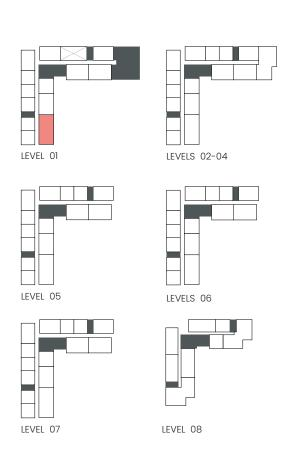


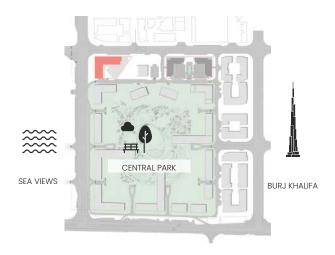
UNIT NO	SUITE AREA		BALCONY AREA		TOTAL AREA	
	SQM	SQFT	SQM	SQFT	SQM	SQFT
808	124.3	1337.97	30.25	325.61	154.55	1663.58



3 Bedroom

Apartment Type A





CITY WALK NORTHLINE

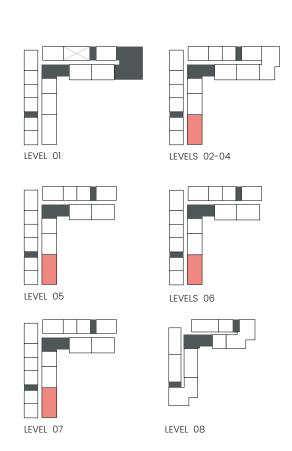


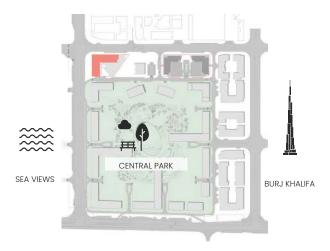
UNIT NO	SUITE AREA		BALCONY AREA		TOTAL AREA	
	SQM	SQFT	SQM	SQFT	SQM	SQFT
ııı	145.67	1567.99	53.63	577.27	199.30	2145.27



3 Bedroom

Apartment Type A





CITY WALK NORTHLINE

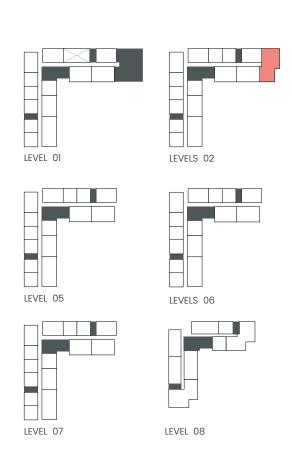


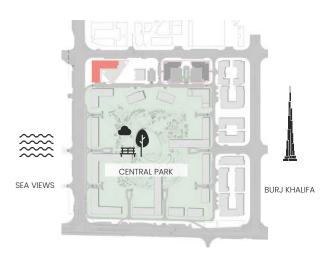
UNIT NO	SUITE AREA		BALCONY AREA		TOTAL AREA	
	SQM	SQFT	SQM	SQFT	SQM	SQFT
513	145.84	1569.82	22.13	238.21	167.97	1808.03
214, 314, 414, 613, 713	145.84	1569.82	22.14	238.31	167.98	1808.14



3 Bedroom

Apartment Type B
B.1





CITY WALK NORTHLINE

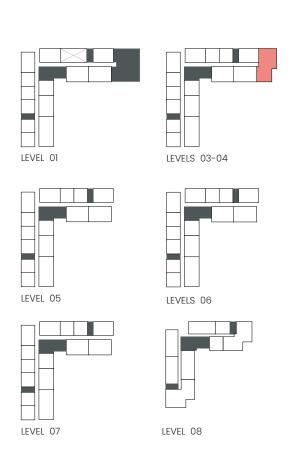



UNIT NO	SUITE AREA		BALCONY AREA		TOTAL AREA	
	SQM	SQFT	SQM	SQFT	SQM	SQFT
203	186.51	2007.59	122.90	1322.90	309.41	3330.49



3 Bedroom

Apartment Type B





CITY WALK NORTHLINE

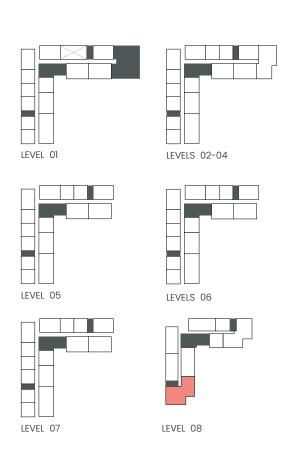


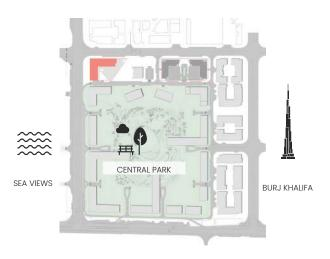
LINIT NO	SUITE AREA		BALCONY AREA		TOTAL AREA	
UNIT NO	SQM	SQFT	SQM	SQFT	SQM	SQFT
303, 403	186.51	2007.59	41.72	449.07	228.23	2456.67



3 Bedroom

Apartment Type C





CITY WALK NORTHLINE

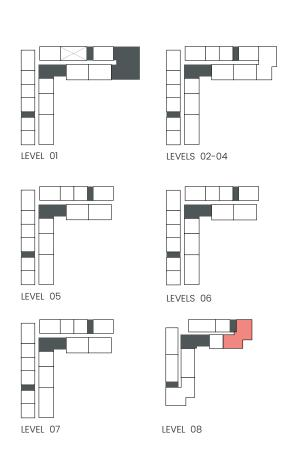


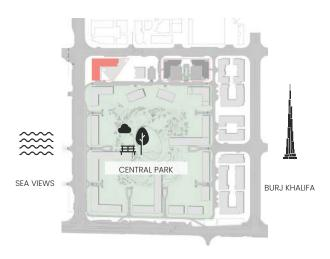
UNIT NO	SUITE AREA		BALCONY AREA		TOTAL AREA	
	SQM	SQFT	SQM	SQFT	SQM	SQFT
807	190.80	2053.77	176.83	1903.40	367.63	3957.17



3 Bedroom

Apartment Type D





CITY WALK NORTHLINE



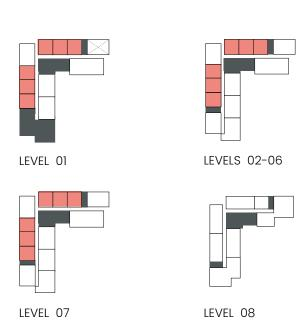
UNIT NO	SUITE AREA		BALCONY AREA		TOTAL AREA	
	SQM	SQFT	SQM	SQFT	SQM	SQFT
802	193.45	2082.30	99.98	1076.18	293.43	3158.48

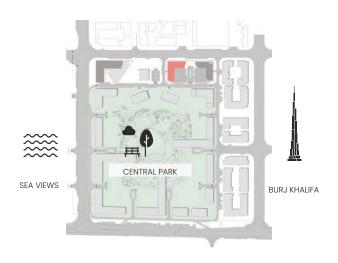




1 Bedroom

Apartment Type A
A.1, A.2, A.3, A.4, A.5, A.6, A.7, A.8, A.9





CITY WALK NORTHLINE



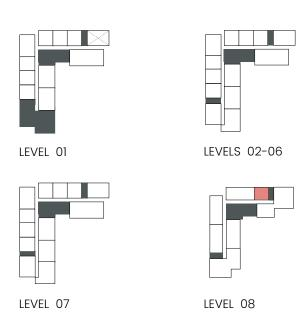
UNIT NO	SUITE AREA		BALCONY AREA		TOTAL AREA	
UNIT INO	SQM	SQFT	SQM	SQFT	SQM	SQFT
207 307 407 507 607	62.3	670.60	10.23	110.12	72.53	780.71
102	63.18	680.07	9.40	101.18	72.58	781.25
106	62.3	670.60	10.48	112.81	72.78	783.40
707	62.3	670.60	10.55	113.56	72.85	784.16
103	62.09	668.34	10.81	116.36	72.90	784.70
203 303 403 503 603	63.18	680.07	10.17	109.47	73.35	789.54
104	61.89	666.18	11.59	124.75	73.48	790.94
108M	62.8	675.98	10.75	115.71	73.55	791.69

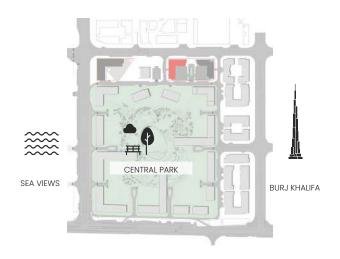
UNIT NO	SUITE AREA		BALCONY AREA		TOTAL AREA	
	SQM	SQFT	SQM	SQFT	SQM	SQFT
209М 309М 409М 509М 609М	62.82	676.19	10.74	115.61	73.56	791.80
709М	62.82	676.19	10.76	115.82	73.58	792.02
703	63.18	680.07	10.47	112.70	73.65	792.77
208 308 408 508 608	62.09	668.34	12.14	130.67	74.23	799.01
204 304 404 504 604	62.09	668.34	12.16	130.89	74.25	799.23
107 704 708	62.09	668.34	12.46	134.12	74.55	802.46
205 305 405 505 605 705	61.89	666.18	13.64	146.82	75.53	813.00



1 Bedroom

Apartment Type B





CITY WALK NORTHLINE

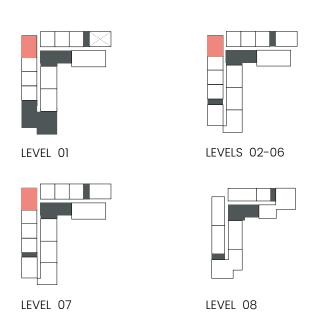


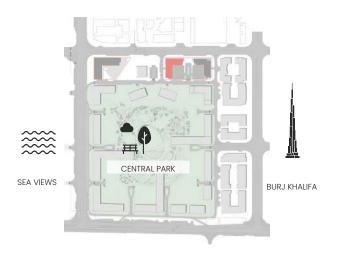
UNIT NO	SUITE AREA		BALCONY AREA		TOTAL AREA	
	SQM	SQFT	SQM	SQFT	SQM	SQFT
802	53.21	572.75	10.72	115.39	63.93	688.14

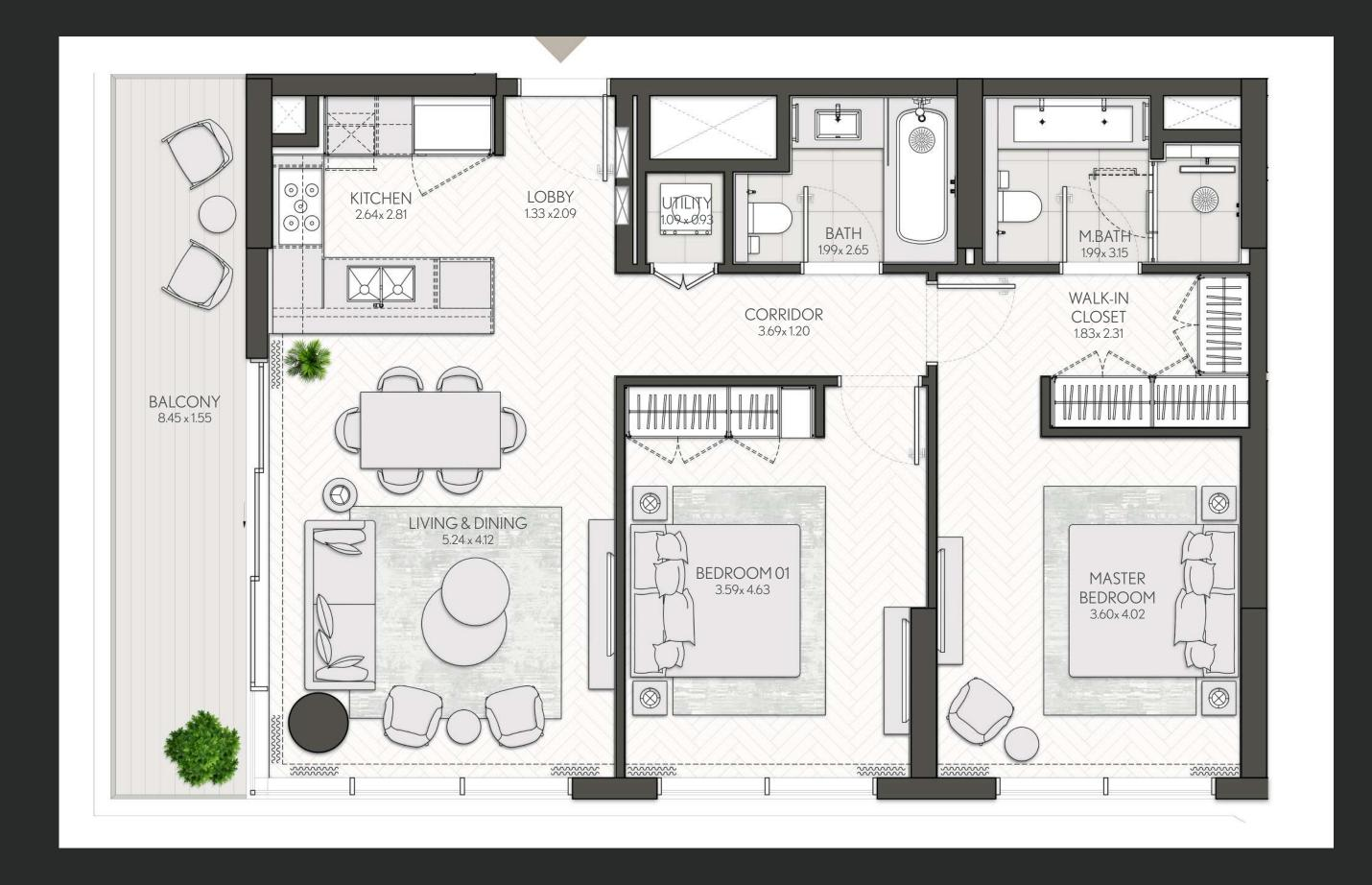


2 Bedroom

Apartment Type A
A.1







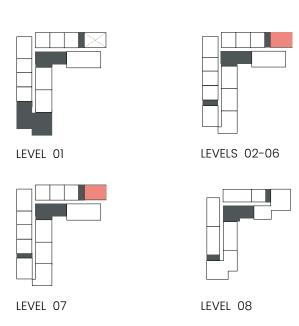
UNIT NO	SUITE AREA		BALCONY AREA		TOTAL AREA	
	SQM	SQFT	SQM	SQFT	SQM	SQFT
105	95.42	1027.10	13.52	145.53	108.94	1172.63
206 306 406 506 606 706	95.42	1027.10	14.45	155.54	109.87	1182.64

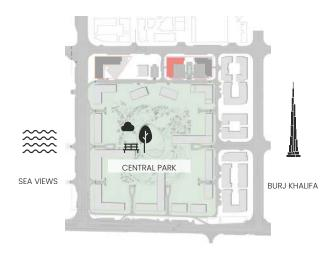
Units marked as "M" are mirrored in reality compared to the plan.



2 Bedroom

Apartment Type A A.2







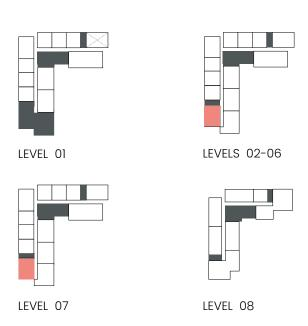
UNIT NO	SUITE AREA		BALCONY AREA		TOTAL AREA	
	SQM	SQFT	SQM	SQFT	SQM	SQFT
202 302 402 502 602	96.11	1034.53	11.49	123.68	107.60	1158.21
702	96.10	1034.42	11.50	123.79	107.60	1158.21

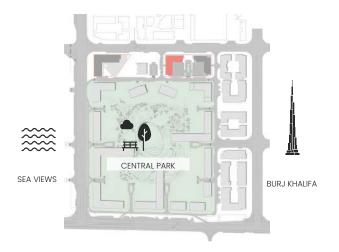
Units marked as "M" are mirrored in reality compared to the plan.

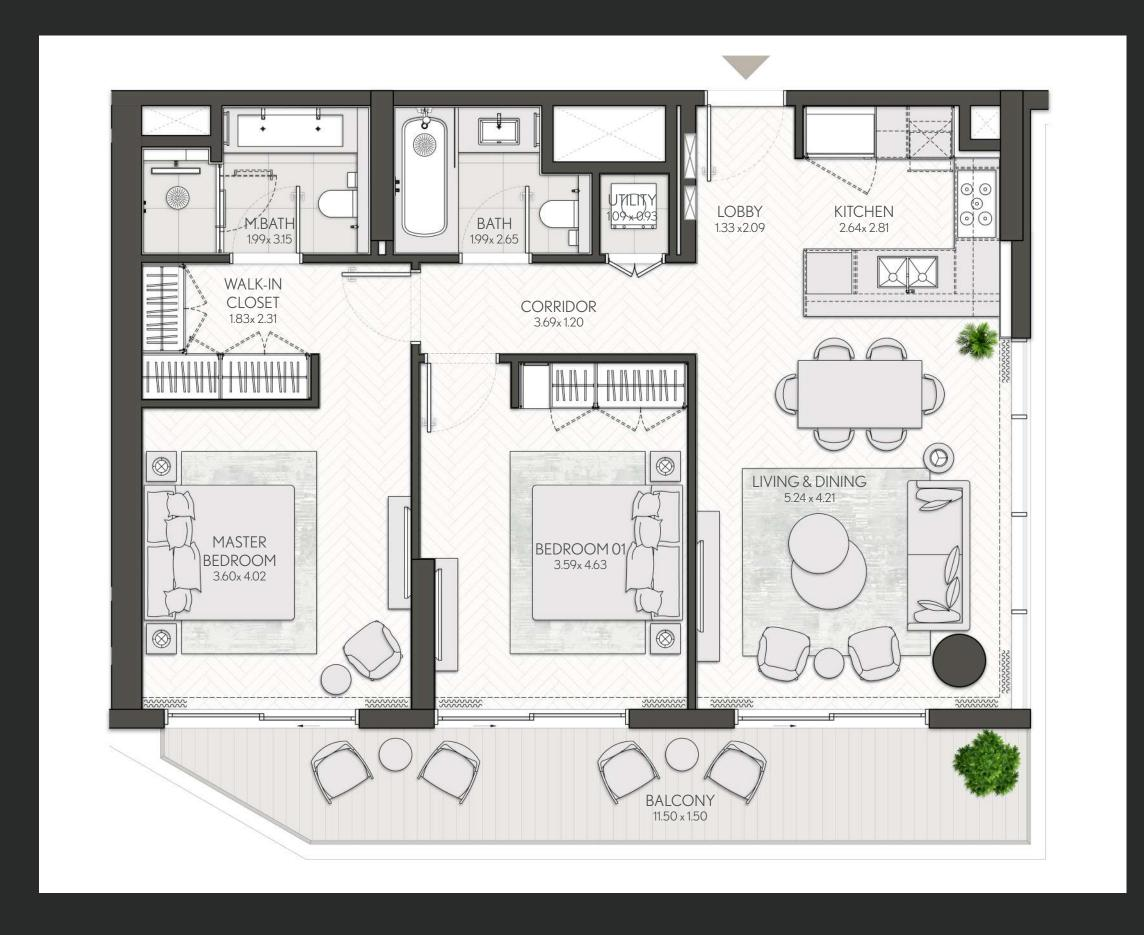


2 Bedroom

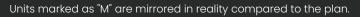
Apartment Type A
A.3







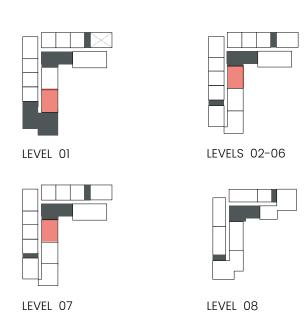
UNIT NO	SUITE AREA		BALCONY AREA		TOTAL AREA	
	SQM	SQFT	SQM	SQFT	SQM	SQFT
210 310 410 510 610 710	95.99	1033.24	18.13	195.15	114.12	1128.39

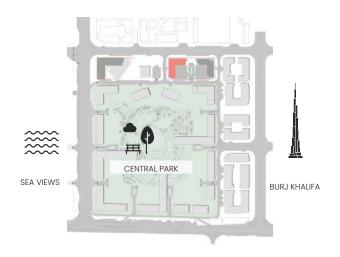




2 Bedroom

Apartment Type: B B.1, B.4







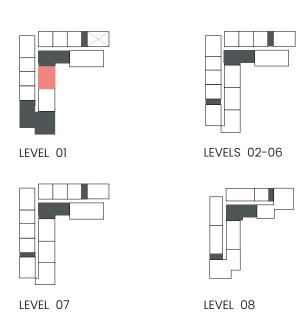
UNIT NO	SUITE AREA		BALCONY AREA		TOTAL AREA	
	SQM	SQFT	SQM	SQFT	SQM	SQFT
213 313 413 513 613	109.76	1181.46	21.29	229.17	131.05	1410.62
713	109.76	1181.46	21.63	232.83	131.39	1414.28
109М	108.71	1170.15	36.98	398.05	145.69	1568.21

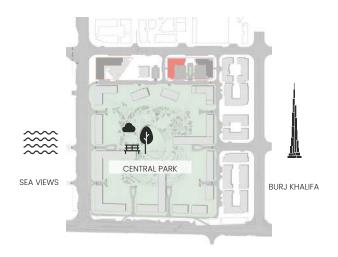
Units marked as "M" are mirrored in reality compared to the plan.



2 Bedroom

Apartment Type: B





CITY WALK NORTHLINE

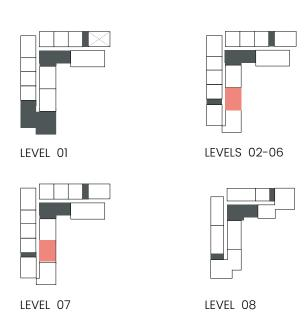


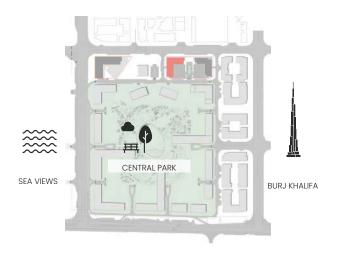




2 Bedroom

Apartment Type: B
B.3







UNIT NO	SUITE AREA		BALCONY AREA		TOTAL AREA	
	SQM	SQFT	SQM	SQFT	SQM	SQFT
212 312 412 512 612	108.86	1171.77	11.08	119.27	119.94	1291.03
712	108.86	1171.77	11.42	122.92	120.28	1294.69

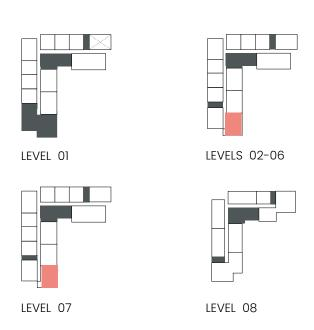
Units marked as "M" are mirrored in reality compared to the plan.

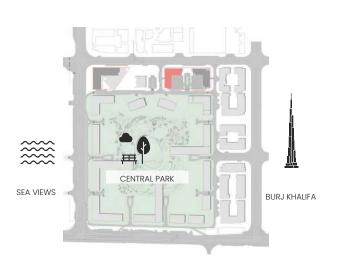


CITY WALK NORTHLINE

2 Bedroom

Apartment Type: C C.1







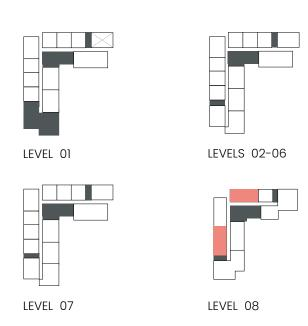



Units marked as "M" are mirrored in reality compared to the plan.



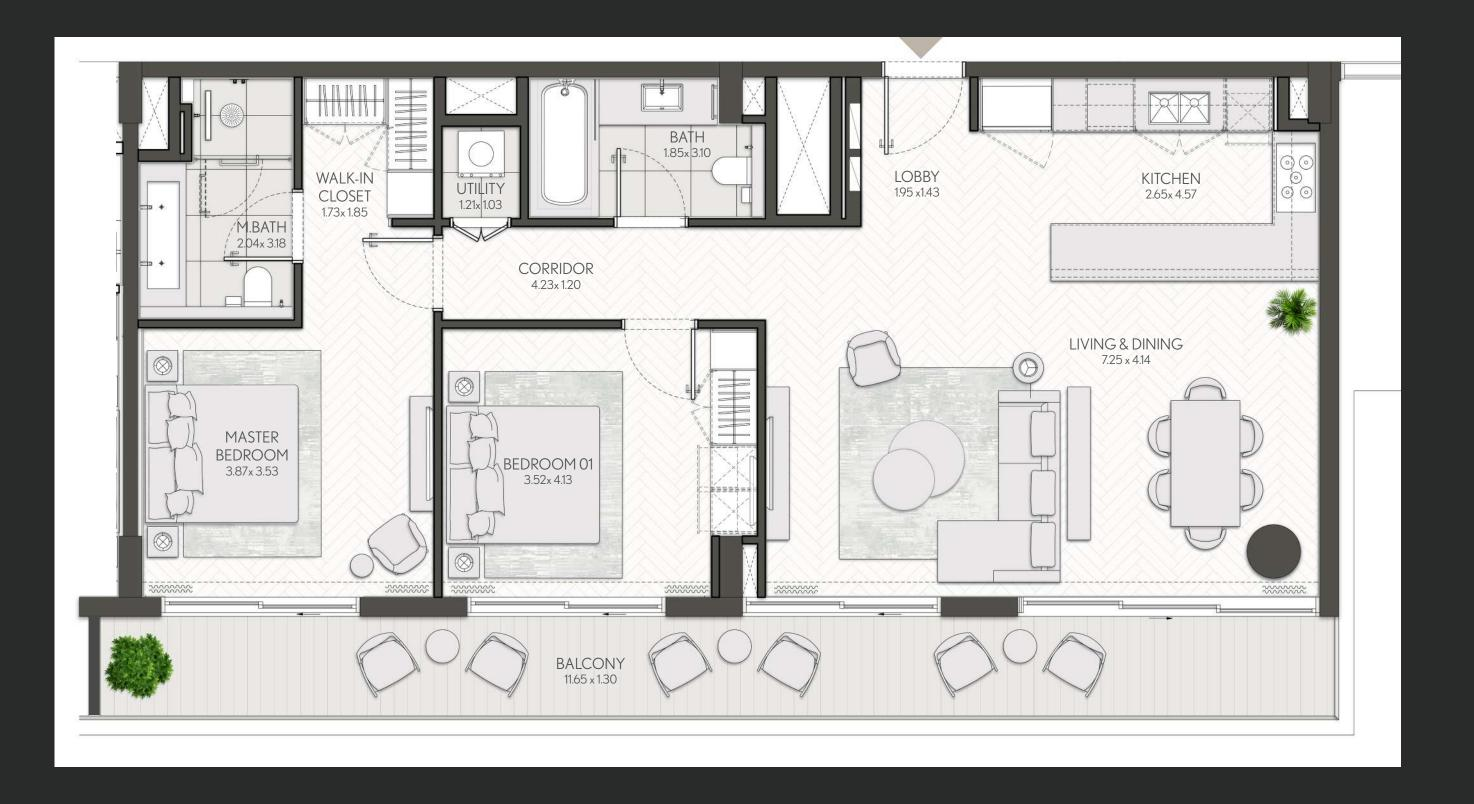
2 Bedroom

Apartment Type: D D.1, D.3





CITY WALK NORTHLINE

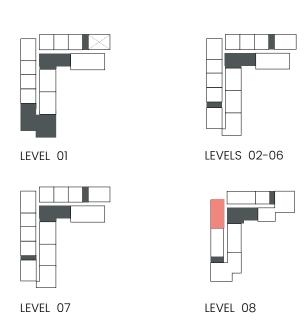


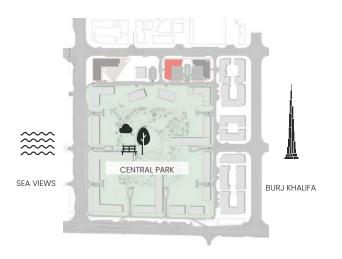
UNIT NO	SUITE AREA		BALCONY AREA		TOTAL AREA	
	SQM	SQFT	SQM	SQFT	SQM	SQFT
803	105.78	1138.62	23.75	255.65	129.53	1394.26
805M	105.64	1137.11	26.29	282.99	131.93	1420.09



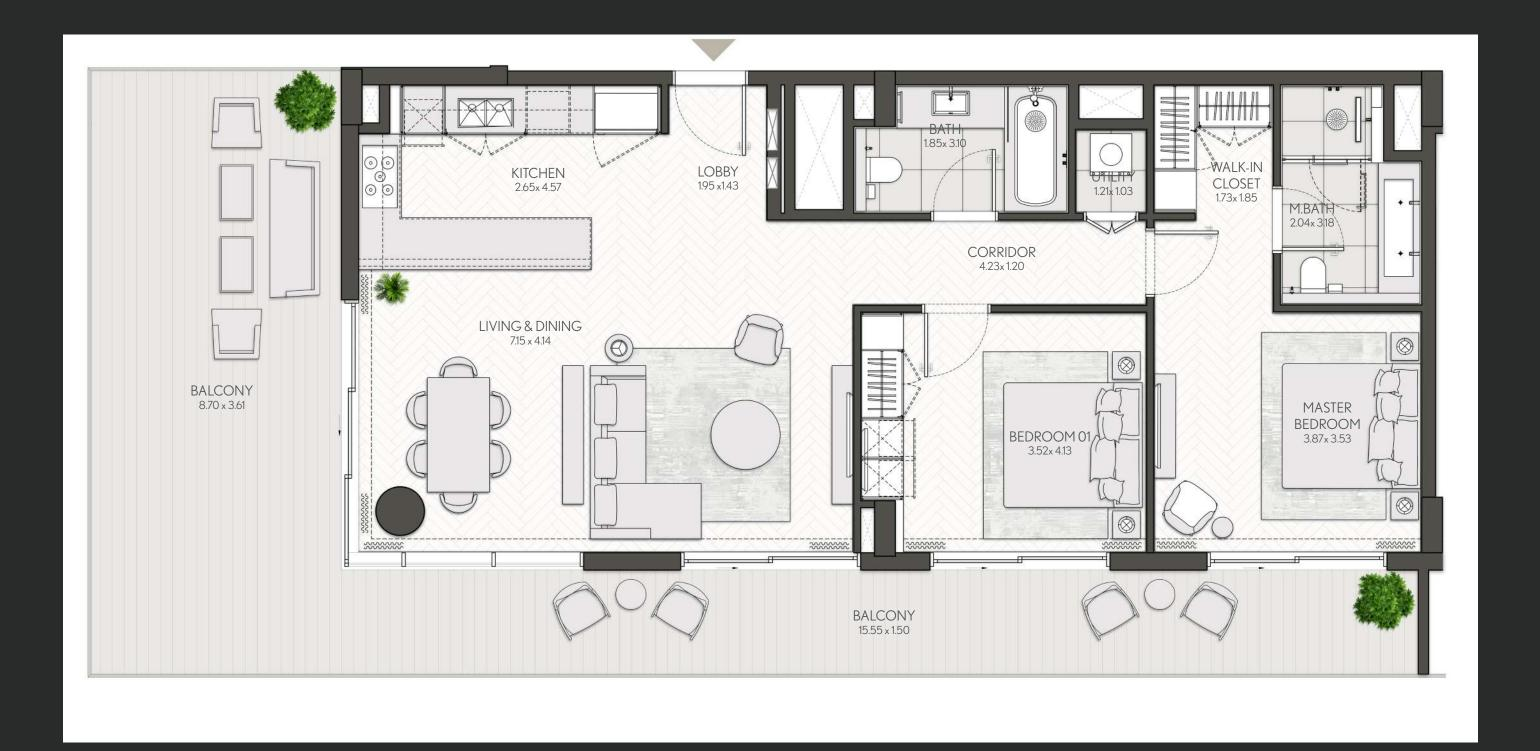
2 Bedroom

Apartment Type: D D.2





CITY WALK NORTHLINE

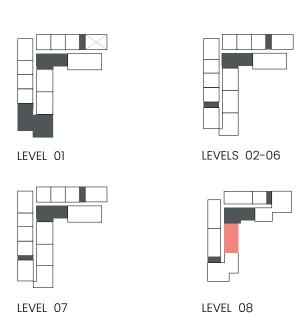


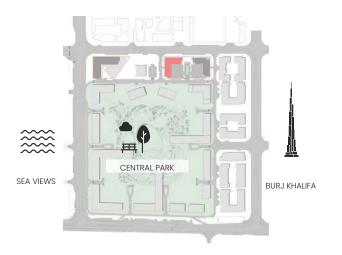
UNIT NO	SUITE AREA		BALCONY AREA		TOTAL AREA	
ONIT NO	SQM	SQFT	SQM	SQFT	SQM	SQFT
804	104.53	1125.16	58.55	630.23	163.08	1755.39



2 Bedroom

Apartment Type: E





CITY WALK NORTHLINE

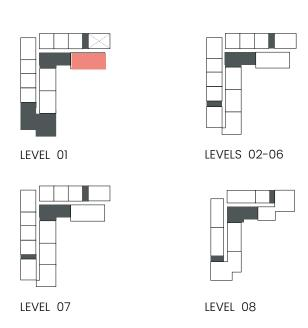


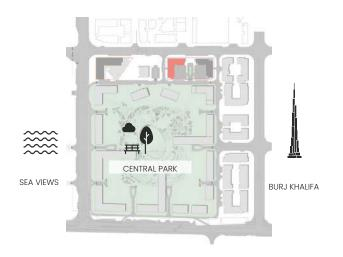
UNIT NO	SUITE AREA		BALCONY AREA		TOTAL AREA	
	SQM	SQFT	SQM	SQFT	SQM	SQFT
807	124.29	1337.86	27.77	298.92	152.06	1636.77



3 Bedroom

Apartment Type: A A.1





CITY WALK NORTHLINE

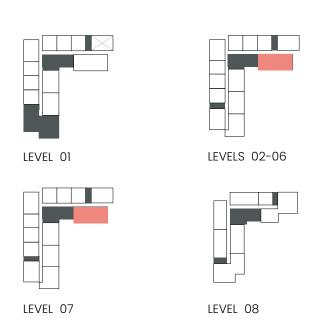


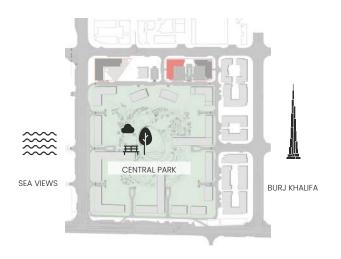




3 Bedroom

Apartment Type: A A.2







UNIT NO	SUITE AREA		BALCONY AREA		TOTAL AREA	
	SQM	SQFT	SQM	SQFT	SQM	SQFT
201 301 401 501 601	158.02	1700.93	42.19	454.13	200.21	2155.06
701	158.02	1700.93	42.87	461.45	200.89	2162.38

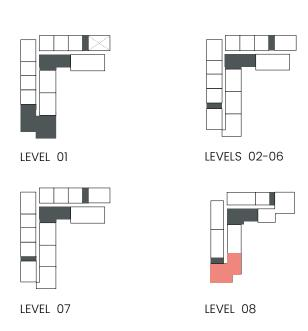
Units marked as "M" are mirrored in reality compared to the plan.

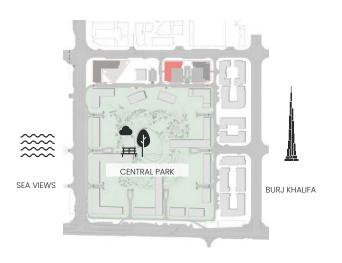


CITY WALK NORTHLINE

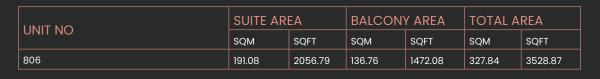
3 Bedroom

Apartment Type: B







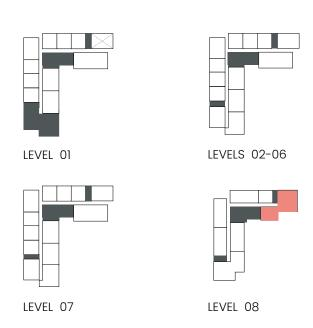


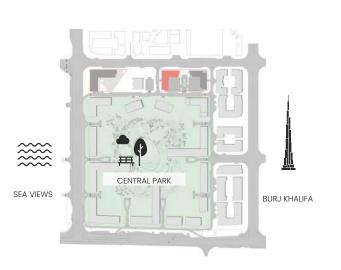


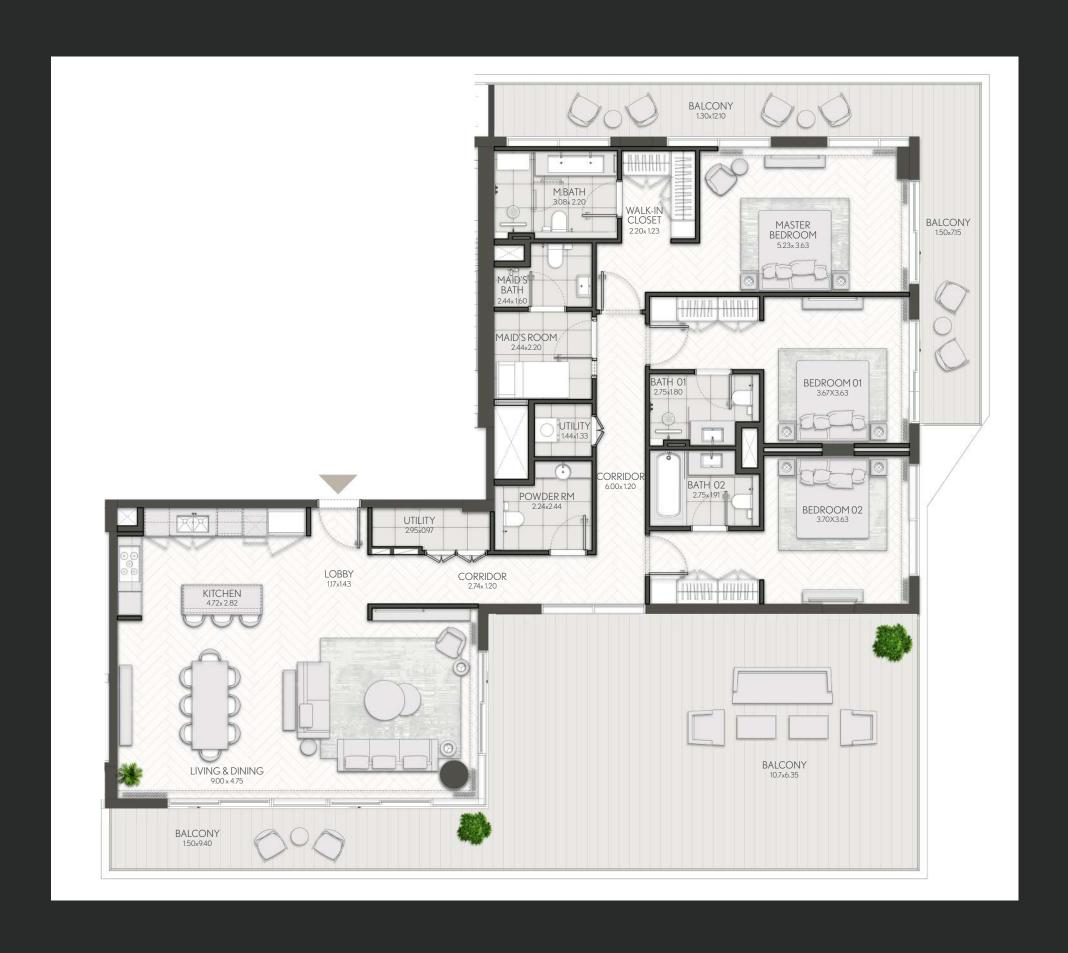
CITY WALK NORTHLINE

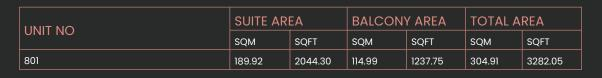
3 Bedroom

Apartment Type: C C.1







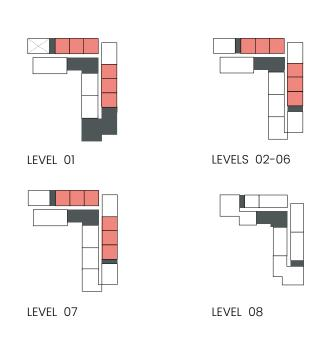


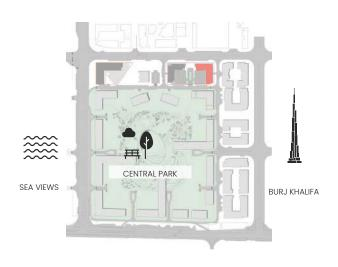
Units marked as "M" are mirrored in reality compared to the plan.



1 Bedroom

Apartment Type A
A.1, A.2, A.3, A.4, A.5, A.6, A.7, A.8, A.9





CITY WALK NORTHLINE



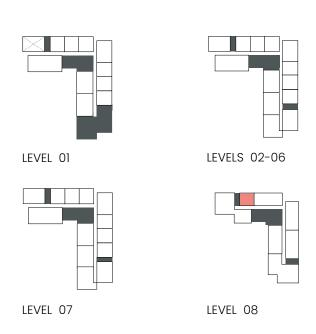
UNIT NO	SUITE AR	EΑ	BALCONY AREA		TOTAL AREA	
UNIT INC	SQM	SQFT	SQM	SQFT	SQM	SQFT
102	63.18	680.07	9.40	101.18	72.58	781.25
103	62.09	668.34	10.81	116.36	72.90	784.70
207 307 407 507 607	62.68	674.69	10.23	110.12	72.91	784.80
106	62.68	674.69	10.47	112.70	73.15	787.39
108М	62.42	671.89	10.76	115.82	73.18	787.71
209М 309М 409М 509М 609М	62.44	672.10	10.74	115.61	73.18	787.71
709М	62.44	672.10	10.76	115.82	73.20	787.92
707	62.68	674.69	10.55	113.56	73.23	788.25
104	61.89	666.18	11.59	124.75	73.48	790.94

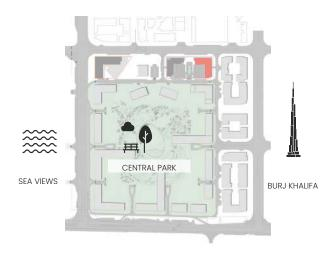
						
UNIT NO	SUITE AREA		BALCONY AREA		TOTAL AREA	
	SQM	SQFT	SQM	SQFT	sqм	SQFT
203 303 403 503 603	63.18	680.07	10.17	109.47	73.35	789.54
703	63.18	680.07	10.47	112.70	73.65	792.77
204 304 404 504 604	62.09	668.34	12.16	130.89	74.25	799.23
208 308 408 508 608	62.11	668.55	12.14	130.67	74.25	799.23
107	62.11	668.55	12.37	133.15	74.48	801.70
704	62.09	668.34	12.46	134.12	74.55	802.46
708	62.11	668.55	12.46	134.12	74.57	802.67
205 305 405 505 605 705	61.89	666.18	13.64	146.82	75.53	813.00

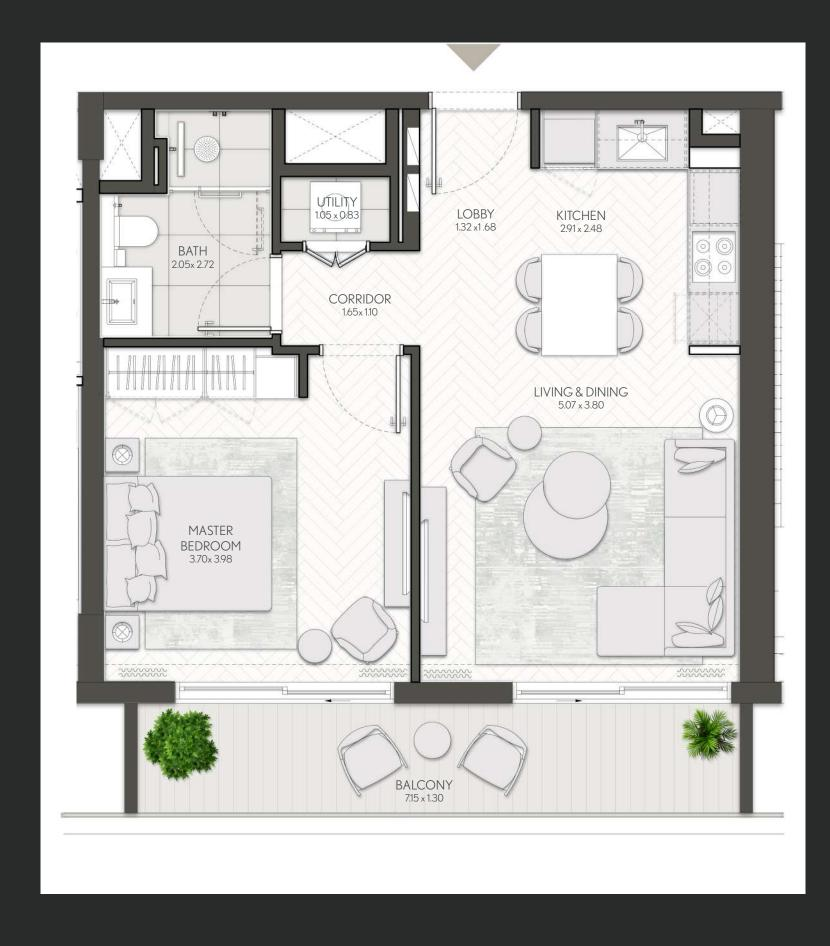


1 Bedroom

Apartment Type B







UNIT NO	SUITE AREA		BALCONY AREA		TOTAL AREA	
UNIT NO	SQM	SQFT	SQM	SQFT	SQM	SQFT
802	53.3	573.72	10.63	114.42	63.93	688.14

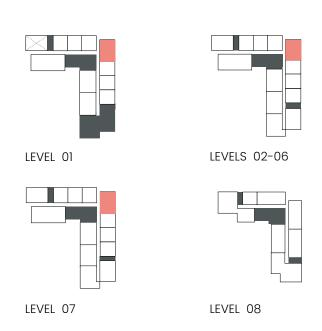
Units marked as "M" are mirrored in reality compared to the plan.

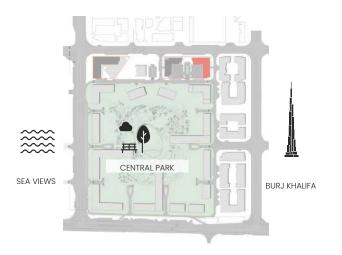


2 Bedroom

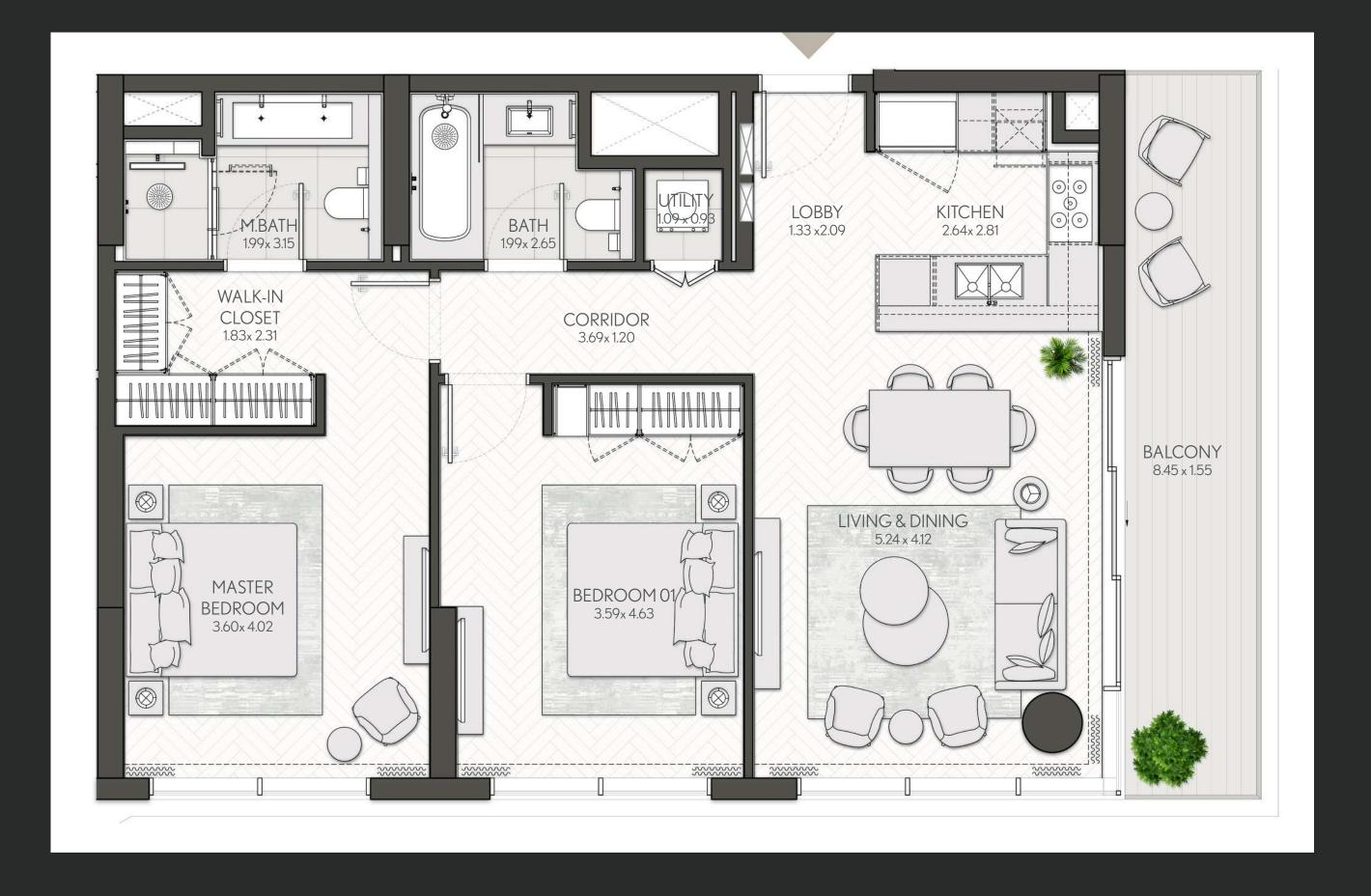
Apartment Type A

A.1





CITY WALK NORTHLINE

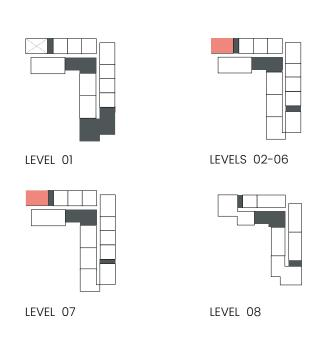


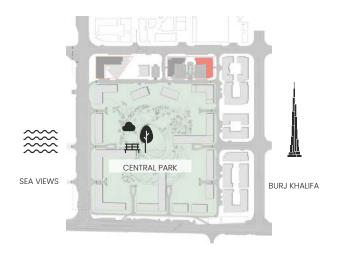
UNIT NO	SUITE AREA		BALCONY AREA		TOTAL AREA	
	SQM	SQFT	SQM	SQFT	SQM	SQFT
105	95.42	1027.10	13.95	150.16	109.37	1177.26
206 306 406 506 606 706	95.42	1027.10	14.45	155.54	109.87	1182.64



2 Bedroom

Apartment Type A A.2

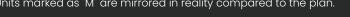






UNIT NO	SUITE AREA		BALCONY AREA		TOTAL AREA	
	SQM	SQFT	SQM	SQFT	SQM	SQFT
202 302 402 502 602	96.10	1034.42	11.49	123.68	107.59	1158.10
702	96.10	1034.42	11.50	123.79	107.60	1158.21

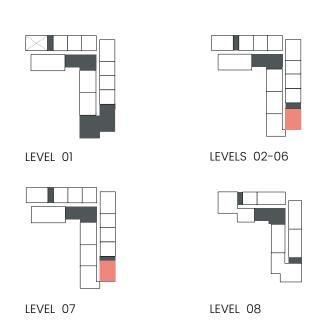
Units marked as "M" are mirrored in reality compared to the plan.

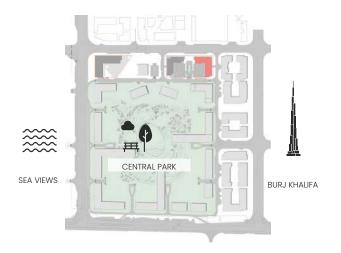




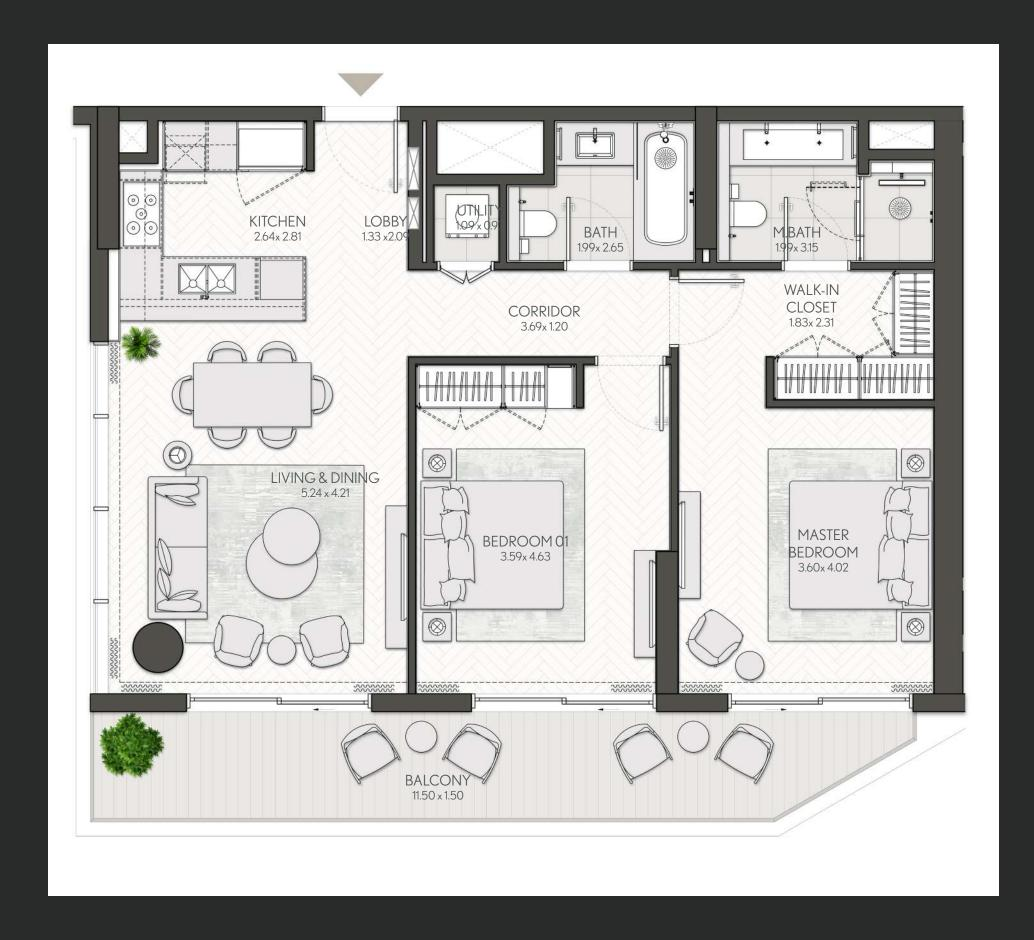
2 Bedroom

Apartment Type A
A.3





CITY WALK NORTHLINE

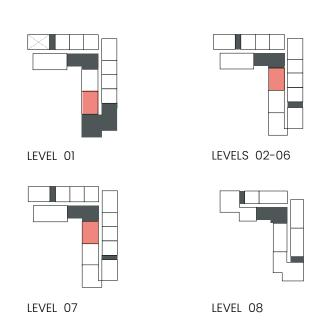


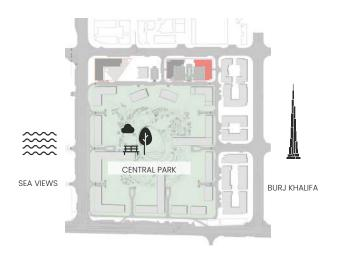
UNIT NO	SUITE AREA		BALCONY AREA		TOTAL AREA	
UNIT NO	SQM	SQFT	SQM	SQFT	SQM	SQFT
210 310 410 510 610 710	95.99	1033.24	18.13	195.15	114.12	1128.39



2 Bedroom

Apartment Type: B B.1, B.4







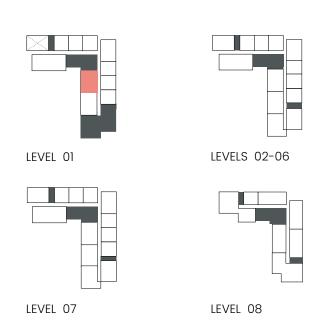
UNIT NO	SUITE AREA		BALCONY AREA		TOTAL AREA	
	SQM	SQFT	SQM	SQFT	SQM	SQFT
213 313 413 513 613	109.76	1181.46	21.29	229.17	131.05	1410.62
713	109.76	1181.46	21.63	232.83	131.39	1414.28
109M	108.71	1170.15	42.21	454.35	150.92	1624.50

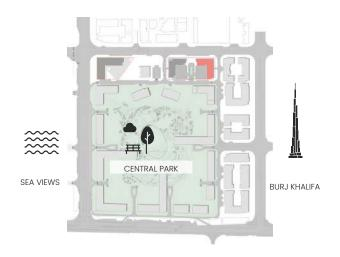
Units marked as "M" are mirrored in reality compared to the plan.



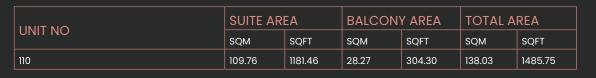
2 Bedroom

Apartment Type: B B.2







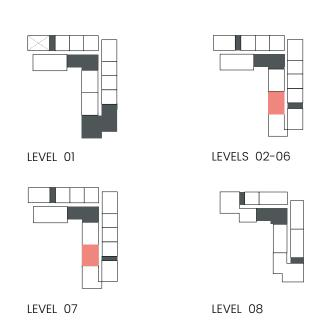


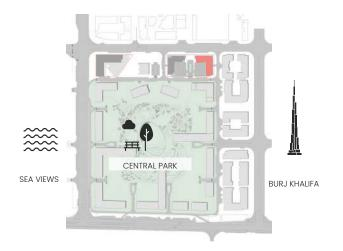
Units marked as "M" are mirrored in reality compared to the plan.



2 Bedroom

Apartment Type: B B.3







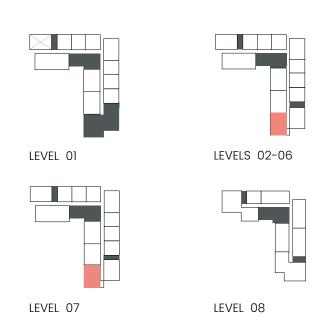
UNIT NO	SUITE AREA		BALCONY AREA		TOTAL AREA	
	SQM	SQFT	SQM	SQFT	SQM	SQFT
212 312 412 512 612	108.86	1171.77	11.08	119.27	119.94	1291.03
712	108.86	1171.77	11.42	122.92	120.28	1294.69

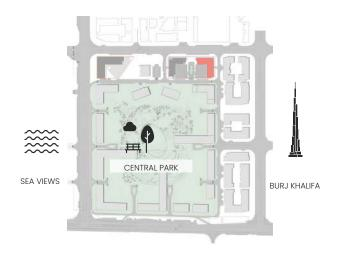
Units marked as "M" are mirrored in reality compared to the plan.



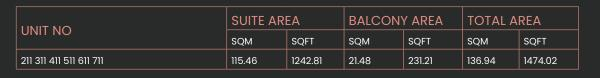
2 Bedroom

Apartment Type: C C.1







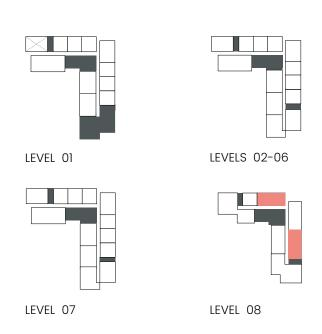


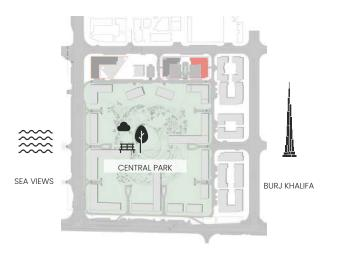
Units marked as "M" are mirrored in reality compared to the plan.



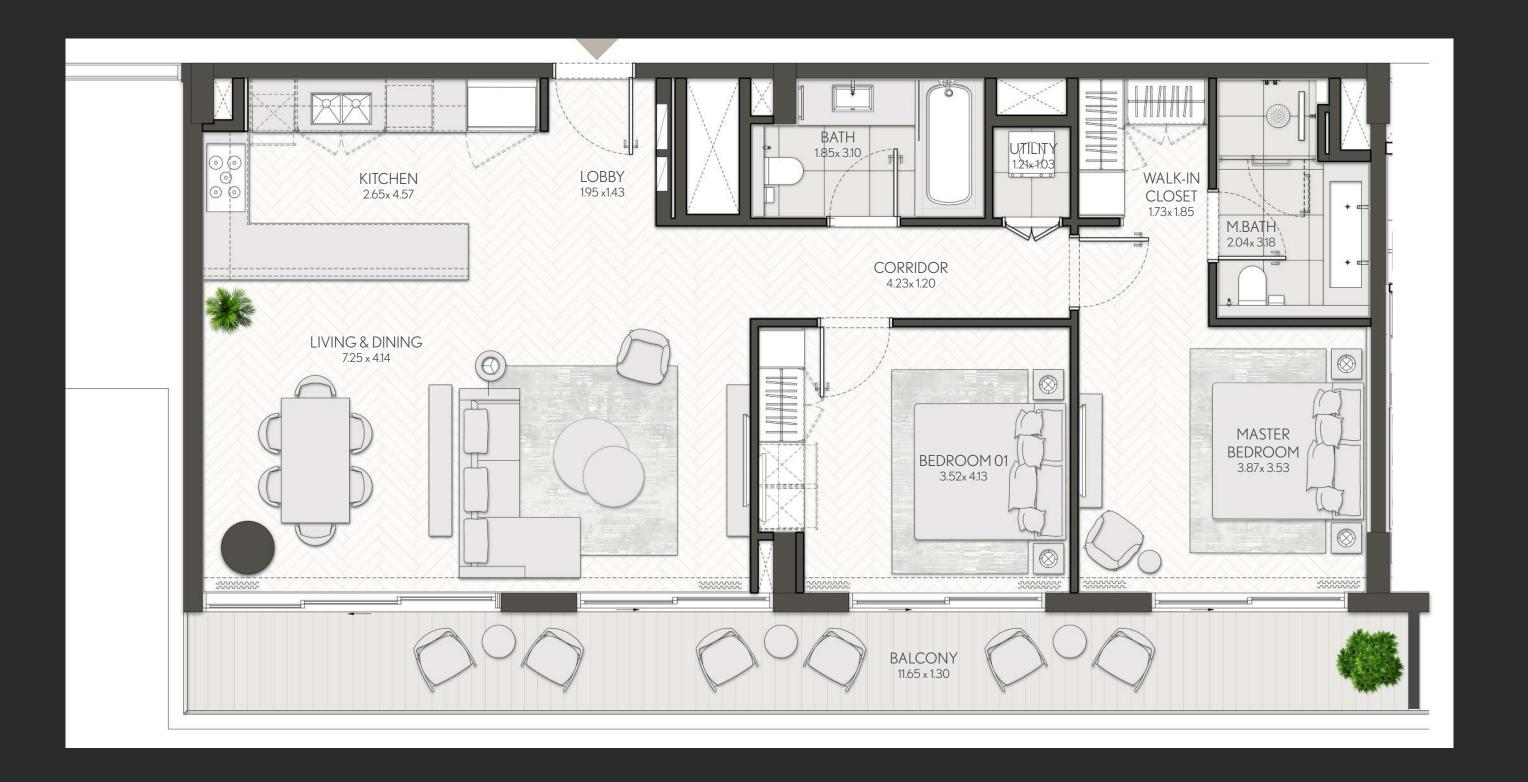
2 Bedroom

Apartment Type: D D.1, D.3





CITY WALK NORTHLINE

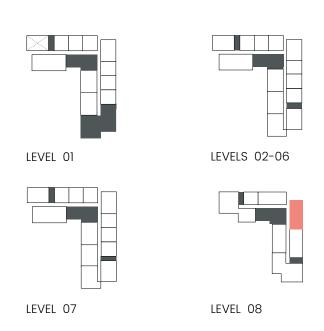


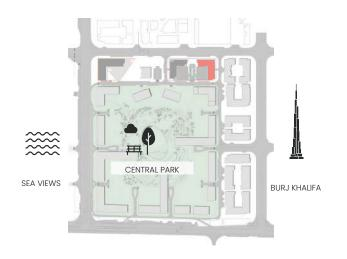
UNIT NO	SUITE AREA		BALCONY AREA		TOTAL AREA	
ONLINO	SQM	SQFT	SQM	SQFT	SQM	SQFT
803	105.74	1138.19	23.75	255.65	129.49	1393.83
805M	105.64	1137.11	26.29	282.99	131.93	1420.09



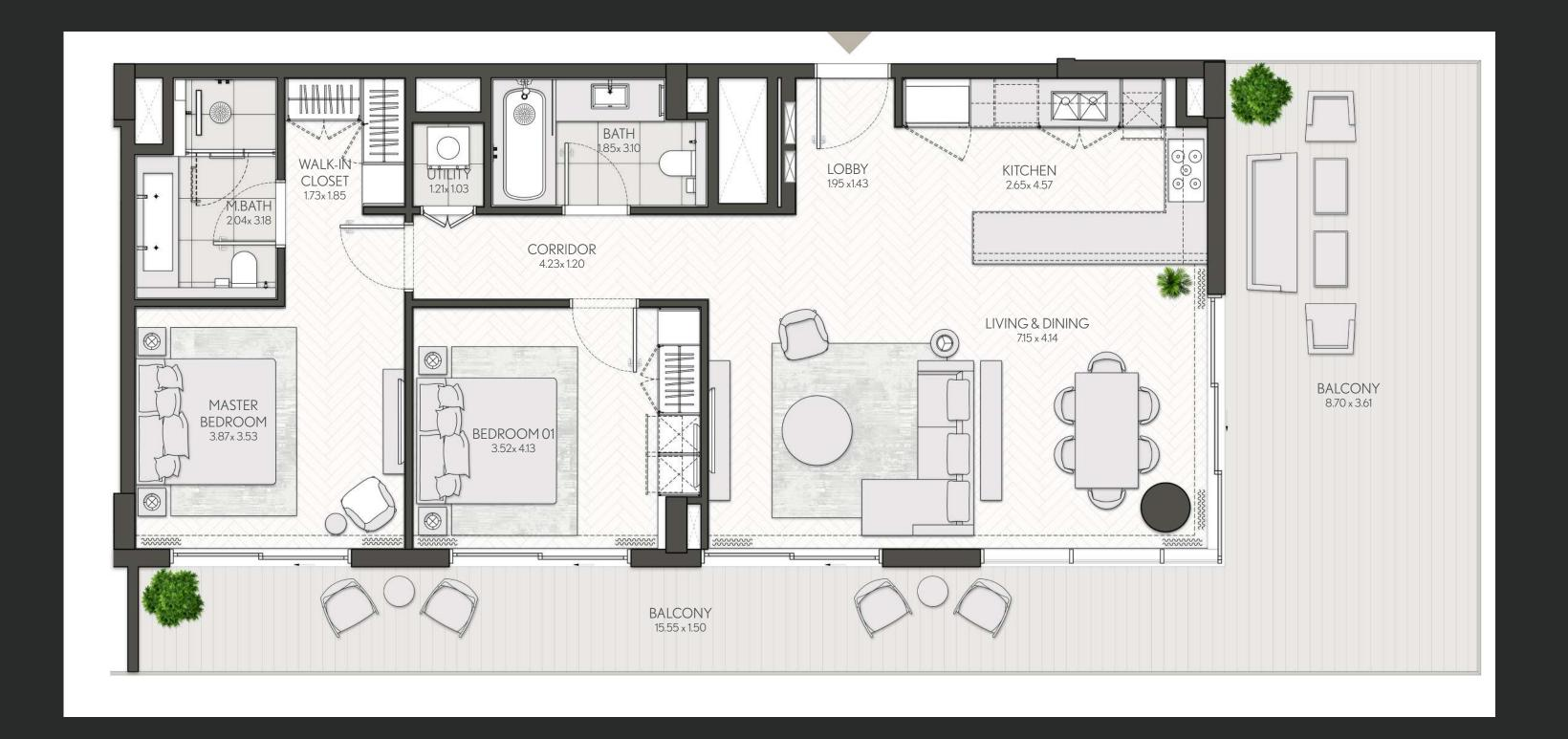
2 Bedroom

Apartment Type: D D.2





CITY WALK NORTHLINE

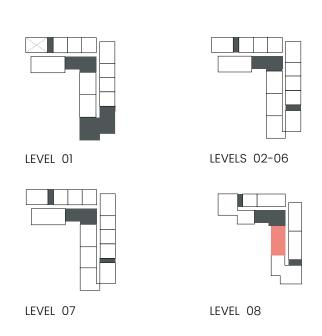


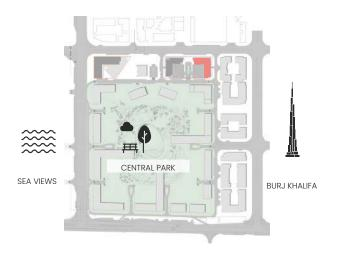
UNIT NO	SUITE AREA		BALCONY AREA		TOTAL AREA	
UNIT NO	SQM	SQFT	SQM	SQFT	SQM	SQFT
804	104.53	1125.16	58.55	630.23	163.08	1755.39



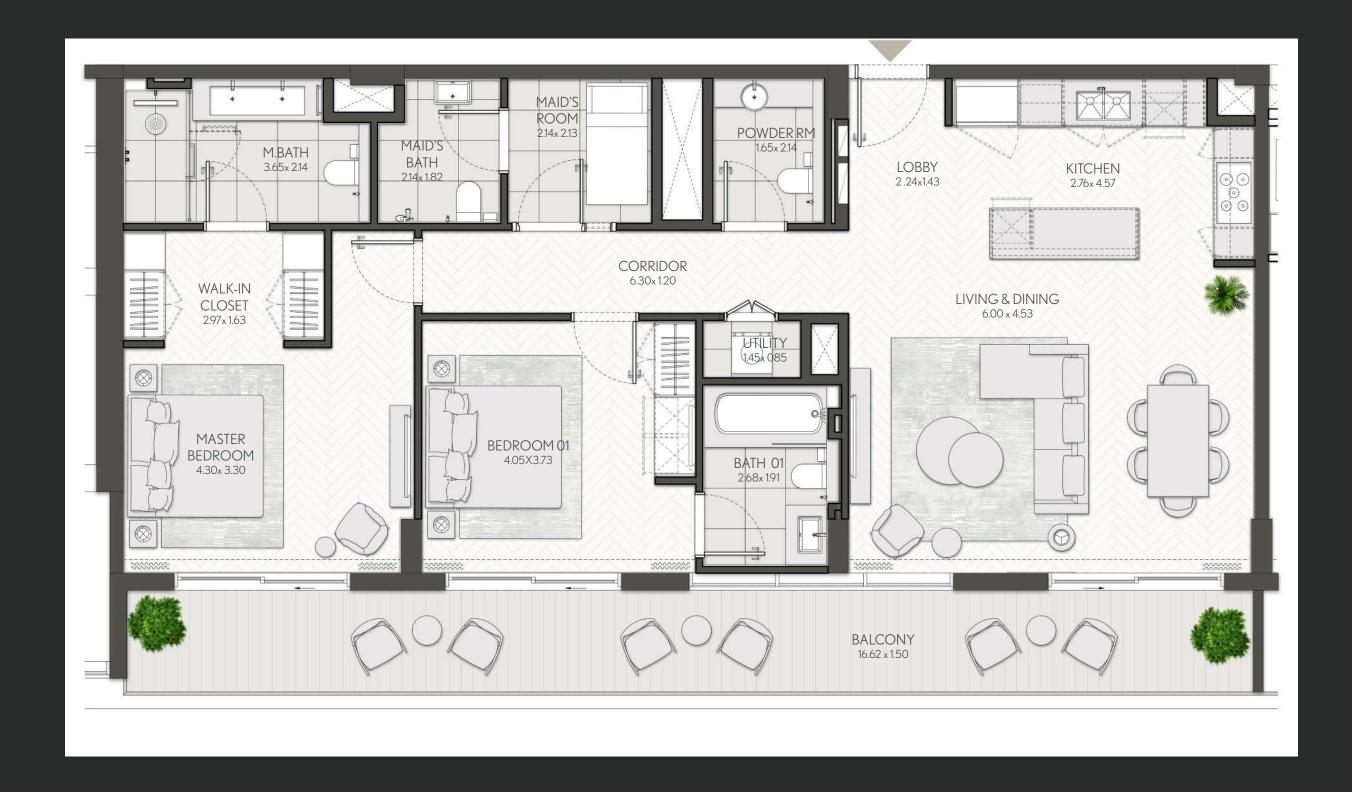
2 Bedroom

Apartment Type: E F.1





CITY WALK NORTHLINE

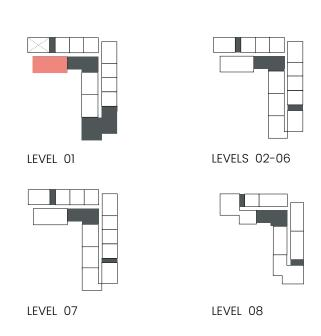



UNIT NO	SUITE AREA		BALCONY AREA		TOTAL AREA	
UNIT INO	SQM	SQFT	SQM	SQFT	SQM	SQFT
807	124.29	1337.86	27.79	299.13	152.08	1636.99



3 Bedroom

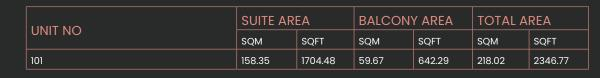
Apartment Type: A





CITY WALK NORTHLINE

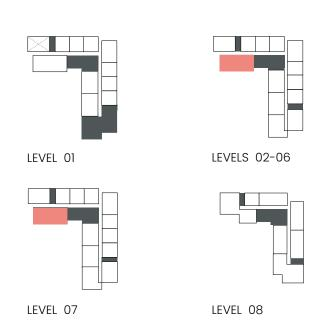


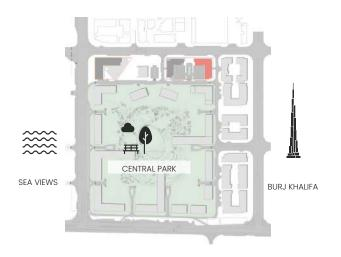




3 Bedroom

Apartment Type: A







UNIT NO	SUITE AREA		BALCONY AREA		TOTAL AREA	
ONLINO	SQM	SQFT	SQM	SQFT	SQM	SQFT
201 301 401 501 601	158.02	1700.93	42.19	454.13	200.21	2155.06
701	158.02	1700.93	42.87	461.45	200.89	2162.38

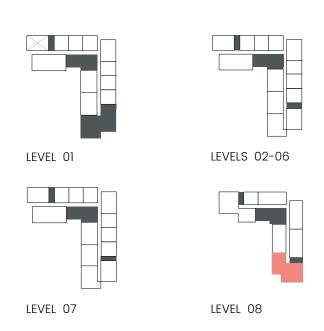
Units marked as "M" are mirrored in reality compared to the plan.

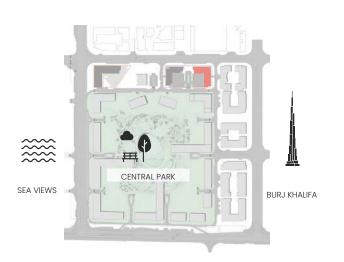


CITY WALK NORTHLINE

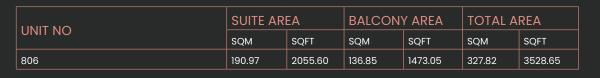
3 Bedroom

Apartment Type: B B.1







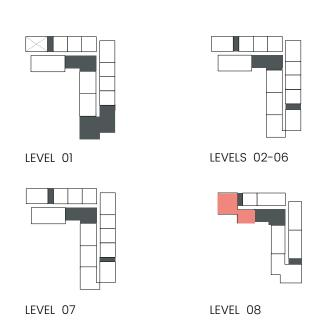


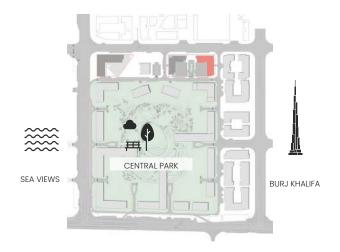
Units marked as "M" are mirrored in reality compared to the plan.



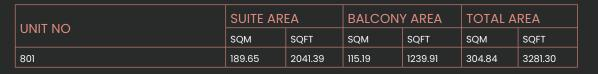
3 Bedroom

Apartment Type: C C.1









Units marked as "M" are mirrored in reality compared to the plan.



